PowerLoom[®] Manual

Powerful knowledge representation and reasoning with delivery in Common-Lisp, Java, and C++

Version: \$Revision\$ 6 January 2023

This manual describes PowerLoom 3.2 or later.

The PowerLoom development team Hans Chalupsky Robert M. MacGregor Thomas Russ {hans,tar}@isi.edu Copyright C 2010 University of Southern California, Information Sciences Institute, 4676 Admiralty Way, Marina Del Rey, CA 90292, USA

Permission is granted to make and distribute verbatim copies of this manual provided the copyright notice and this permission notice are preserved on all copies.

PowerLoom is a registered trademark of the University of Southern California.

Table of Contents

1	Introdu	iction	1
	1.1 Powerlo	oom Features	
	1.2 Powerle	oom History	
	1.3 Runnin	g PowerLoom	
	1.3.1 Co	mmand-Line Options	5
2	Concep	tual Framework	6
	2.1 Terms a	and Propositions	6
	2.2 Definiti	ons	7
	2.3 Truth V	Values	8
	2.4 Module	S	
3	Annota	ted Example	11
	3.1 Using M	Aodules	11
	3.2 Concep	ts	11
	3.3 Relation	ns	12
		n Hierarchies	
		ns	
		Concepts	
		on and Open and Closed World Semantics	
		ion	
		g of Values	
		based Inference	
	*	nation	
		xts and Modules	
	-	ty Reasoning	
		fication, Subsumption	
		Maintenance	
		rd Axioms	
	v	nality/Type Reasoning with Frame Predicates	
		to-PowerLoom	
		ions from KIF	
		ences from Loom	
		lts	
	3.23 Sets, I	Lists, SETOFALL, KAPPA	24
4	Comm	inicating with PowerLoom	$\dots 25$
	4.1 Comma	and Interpreter	25
		ent Knowledge Bases	
5	Comma	ands	27

6	PowerLoom API	. 42
	6.1 API Functions	42
	6.2 Language Specific Interface	61
	6.2.1 Lisp API	61
	6.2.1.1 Common Lisp Initialization	61
	6.2.1.2 Type Declarations	61
	6.2.1.3 NULL values	61
	6.2.1.4 Wrapped Literal Values	62
	6.2.1.5 Special Variables	
	6.2.1.6 CLOS Objects versus Structs	
	$6.2.2 C++ \text{ API} \dots \dots$	
	6.2.3 Java API	
	6.2.3.1 Initializing PowerLoom	
	6.2.3.2 PowerLoom Java Conventions	
	6.2.3.3 Using the PLI Class	
	6.2.3.4 Using Stella Objects	
	6.2.3.5 PowerLoom and Threads	
	6.2.3.6 Setting and Restoring Global Variable Values	
	6.2.3.7 Java Character Mapping	
	6.2.3.8 Stella Exceptions in Java	
	6.2.3.9 Iteration in Java	
	6.2.3.10 Utility Classes for Java	69
7	Built-In Relations	70
1		10
1		70
8		
•		86
•	PowerLoom GUI	86 86
•	PowerLoom GUI	86 86 87
•	PowerLoom GUI	86 86 87 88
•	PowerLoom GUI	86 86 87 88 90
•	PowerLoom GUI	86 86 87 88 90 92
•	PowerLoom GUI 8.1 Invoking the GUI	86 86 87 88 90 92 92
•	PowerLoom GUI 8.1 Invoking the GUI. 8.1.1 Starting a PowerLoom Server 8.2 GUI Design Goals 8.3 GUI Overview 8.4 GUI Features 8.4.1 Connect to Server	86 86 87 88 90 92 92 92
•	PowerLoom GUI 8.1 Invoking the GUI. 8.1.1 Starting a PowerLoom Server 8.2 GUI Design Goals 8.3 GUI Overview 8.4 GUI Features 8.4.1 Connect to Server 8.4.2 Edit Preferences	86 86 87 88 90 92 92 92 92 92
•	PowerLoom GUI 8.1 Invoking the GUI. 8.1.1 Starting a PowerLoom Server 8.2 GUI Design Goals 8.3 GUI Overview 8.4 GUI Features 8.4.1 Connect to Server 8.4.2 Edit Preferences 8.4.3 KB Load/Save 8.4.4 Browsing 8.4.5 Editing	86 86 87 88 90 92 92 92 92 92 92 92 95
•	PowerLoom GUI 8.1 Invoking the GUI. 8.1.1 Starting a PowerLoom Server 8.2 GUI Design Goals 8.3 GUI Overview 8.4 GUI Features 8.4.1 Connect to Server 8.4.2 Edit Preferences 8.4.3 KB Load/Save 8.4.4 Browsing 8.4.5 Editing 8.4.6 Choosers	86 87 88 90 92 92 92 92 92 92 92 95 97
•	PowerLoom GUI 8.1 Invoking the GUI. 8.1.1 Starting a PowerLoom Server 8.2 GUI Design Goals 8.3 GUI Overview 8.4 GUI Features 8.4.1 Connect to Server 8.4.2 Edit Preferences 8.4.3 KB Load/Save 8.4.4 Browsing 8.4.5 Editing 8.4.6 Choosers 8.4.7 Extension Editor	86 87 88 90 92 92 92 92 92 92 92 95 98
•	PowerLoom GUI 8.1 Invoking the GUI. 8.1.1 Starting a PowerLoom Server 8.2 GUI Design Goals 8.3 GUI Overview 8.4 GUI Features 8.4.1 Connect to Server 8.4.2 Edit Preferences 8.4.3 KB Load/Save 8.4.4 Browsing 8.4.5 Editing 8.4.6 Choosers 8.4.7 Extension Editor 8.4.8 Ask and Retrieve Queries	86 87 88 90 92 92 92 92 92 92 92 92 95 97 98 99
•	PowerLoom GUI 8.1 Invoking the GUI. 8.1.1 Starting a PowerLoom Server 8.2 GUI Design Goals 8.3 GUI Overview 8.4 GUI Features 8.4.1 Connect to Server 8.4.2 Edit Preferences 8.4.3 KB Load/Save 8.4.4 Browsing 8.4.5 Editing 8.4.5 Editing 8.4.6 Choosers 8.4.7 Extension Editor 8.4.8 Ask and Retrieve Queries 8.4.9 Search.	86 86 87 88 90 92
•	PowerLoom GUI 8.1 Invoking the GUI. 8.1.1 Starting a PowerLoom Server 8.2 GUI Design Goals 8.3 GUI Overview 8.4 GUI Features 8.4.1 Connect to Server 8.4.2 Edit Preferences 8.4.3 KB Load/Save 8.4.4 Browsing 8.4.5 Editing 8.4.6 Choosers 8.4.7 Extension Editor 8.4.8 Ask and Retrieve Queries 8.4.9 Search 8.4.10 Console	86 87 88 90 92 92 92 92 92 92 92 92 92 92 92 92 92 92 92 92 92 92 95 98 99 100 101
•	PowerLoom GUI 8.1 Invoking the GUI. 8.1.1 Starting a PowerLoom Server 8.2 GUI Design Goals 8.3 GUI Overview 8.4 GUI Features 8.4.1 Connect to Server 8.4.2 Edit Preferences 8.4.3 KB Load/Save 8.4.4 Browsing 8.4.5 Editing 8.4.6 Choosers 8.4.7 Extension Editor 8.4.8 Ask and Retrieve Queries 8.4.9 Search 8.4.10 Console 8.4.11 Cut/Copy/Paste/Delete	86 87 88 90 92 92 92 92 92 92 92 92 92 92 92 92 92 92 92 92 92 92 95 98 99 100 101 102
•	PowerLoom GUI 8.1 Invoking the GUI. 8.1.1 Starting a PowerLoom Server 8.2 GUI Design Goals 8.3 GUI Overview 8.4 GUI Features 8.4.1 Connect to Server 8.4.2 Edit Preferences 8.4.3 KB Load/Save 8.4.4 Browsing 8.4.5 Editing 8.4.6 Choosers 8.4.7 Extension Editor 8.4.8 Ask and Retrieve Queries 8.4.10 Console 8.4.11 Cut/Copy/Paste/Delete	86 87 88 90 92 92 92 92 92 92 92 92 92 92 92 92 92 92 92 92 92 92 92 93 100 102 102
•	PowerLoom GUI 8.1 Invoking the GUI. 8.1.1 Starting a PowerLoom Server 8.2 GUI Design Goals 8.3 GUI Overview 8.4 GUI Features 8.4.1 Connect to Server 8.4.2 Edit Preferences 8.4.3 KB Load/Save 8.4.4 Browsing 8.4.5 Editing 8.4.6 Choosers 8.4.7 Extension Editor 8.4.8 Ask and Retrieve Queries 8.4.10 Console 8.4.11 Cut/Copy/Paste/Delete 8.5 Future Work 8.5.1 Large KBs	86 87 88 90 92 92 92 92 92 92 92 92 92 92 92 92 92 92 92 92 92 93 101 102 103
•	PowerLoom GUI 8.1 Invoking the GUI. 8.1.1 Starting a PowerLoom Server 8.2 GUI Design Goals 8.3 GUI Overview 8.4 GUI Features 8.4.1 Connect to Server 8.4.2 Edit Preferences 8.4.3 KB Load/Save 8.4.4 Browsing 8.4.5 Editing 8.4.6 Choosers 8.4.7 Extension Editor 8.4.8 Ask and Retrieve Queries 8.4.10 Console 8.4.11 Cut/Copy/Paste/Delete 8.5 Future Work 8.5.1 Large KBs 8.5.2 Undo	86 87 88 90 92 92 92 92 92 92 92 92 92 92 92 92 92 92 92 92 92 92 92 93 100 102 103 103
•	PowerLoom GUI 8.1 Invoking the GUI. 8.1.1 Starting a PowerLoom Server 8.2 GUI Design Goals 8.3 GUI Overview 8.4 GUI Features 8.4.1 Connect to Server 8.4.2 Edit Preferences 8.4.3 KB Load/Save 8.4.4 Browsing 8.4.5 Editing 8.4.6 Choosers 8.4.7 Extension Editor 8.4.8 Ask and Retrieve Queries 8.4.10 Console 8.4.11 Cut/Copy/Paste/Delete 8.5 Future Work 8.5.1 Large KBs	$\begin{array}{c} 86 \\ 86 \\ 87 \\ 88 \\ 90 \\ 92 \\ 92 \\ 92 \\ 92 \\ 92 \\ 92 \\ 92 \\ 93 \\ 97 \\ 98 \\ 99 \\ 100 \\ 101 \\ 102 \\ 102 \\ 103 \\ 103 \\ 103 \end{array}$

8.5.5	Instance Cloning	103
8.5.6	Security	
8.5.7	Multiple Users	. 103
9 Onto	osaurus	105
10 Ins	tallation	106
10.1 Sy	ystem Requirements	106
10.2 U	npacking the Sources	107
	sp Installation	
	++ Installation	
	ava Installation	
	emoving Unneeded Files	
10.7 In	stalling PowerLoom Patches	. 110
11 Mi	scellaneous	111
12 Glo	ossary	157
	werLoom Grammar	
13 Pov		160
13 Pov 13.1 A	werLoom Grammar	160 . 160
13 Pov 13.1 A 13.2 G 13.2.1	werLoom Grammar lphabet rammar 1 Constants and Typed Variables	160 . 160 . 160 . 160
13 Pov 13.1 A 13.2 G 13.2.1 13.2.2	werLoom Grammar lphabet rammar 1 Constants and Typed Variables 2 Terms	160 . 160 . 160 . 160 . 161
13 Pov 13.1 A 13.2 G 13.2.1 13.2.1 13.2.2	werLoom Grammar	160 . 160 . 160 . 160 . 161 . 161
13 Pov 13.1 A 13.2 G 13.2.1 13.2.2	werLoom Grammar	160 . 160 . 160 . 160 . 161 . 161
13 Pov 13.1 A 13.2 G 13.2.1 13.2.1 13.2.2 13.2.4	werLoom Grammar	160 . 160 . 160 . 160 . 161 . 161 . 162
13 Pov 13.1 A 13.2 G 13.2.1 13.2.1 13.2.2 13.2.4 Function	werLoom Grammar	160 . 160 . 160 . 161 . 161 . 162 164

1 Introduction

This document describes the PowerLoom knowledge representation and reasoning system. PowerLoom is the successor to the Loom knowledge representation system. It provides a language and environment for constructing intelligent, knowledge-based applications. PowerLoom uses a fully expressive, logic-based representation language (a variant of KIF). It uses a natural deduction inference engine that combines forward and backward chaining to derive what logically follows from the facts and rules asserted in the knowledge base. While PowerLoom is not a description logic, it does have a description classifier which uses technology derived from the Loom classifier to classify descriptions expressed in full first order predicate calculus. PowerLoom uses modules as a structuring device for knowledge bases, and ultra-lightweight worlds to support hypothetical reasoning.

To implement PowerLoom we developed a new programming language called STELLA, which is a Strongly Typed, Lisp-like LAnguage that can be translated into Lisp, Java, and C++. STELLA tries to preserve those features of Lisp that facilitate symbolic programming and rapid prototyping, while still allowing translation into readable as well as efficient Java and C++ code. Because PowerLoom in written STELLA, we are able to deliver it in all three languages.

1.1 Powerloom Features

PowerLoom is a full-function, logic-based knowledge representation and reasoning system, that supports all aspects of knowledge-based applications. It allows the representation of complex knowledge in a declarative, logic-based language, supports a variety of reasoning mechanisms to make implicit knowledge explicit, has a powerful query engine to retrieve what has been asserted and logically follows from the KB, provides file-based and RDBMSbased storage of knowledge bases, has a context and module system to effectively partition and organize large knowledge bases, and has an extensive API in multiple language to allow easy and effective integration into knowledge-based applications.

PowerLoom's focus is on expressivity of its representation language while still providing good scalability to large ontologies and knowledge bases. In general, PowerLoom takes a *pragmatic stance* where usability is more important than theoretical "neatness" and expressivity is more important than inferential completeness. From our point of view, there is nothing magical about logic, it is just another programming language (with difficult to understand semantics), so it should help you to solve the task at hand as best as possible and not hinder you by forcing you to work around restrictions of the logic. Of course, PowerLoom cannot completely escape the straight-jacket of logic, but it tries to push the boundaries as much as possible.

• **Representation language**: PowerLoom uses the language of predicate logic to represent knowledge. The syntax is KIF (the Knowledge Interchange Format) which is one of the supported syntaxes of the upcoming Common Logic standard. PowerLoom adds a variety of convenient definitional constructs as well as extensions beyond traditional first-order logic such as type-level predicates, relation variables in holds sentences, modal assertions (sentences about sentences), cross-context assertions via ist to represent lifting axioms, defaults (still experimental), and others. The goal is to provide a highly expressive representation language, since KR failures or awkward models are

often due to "we could not express X in language L". The theoretical undecidability and intractability of such an expressive language is counteracted by providing limited, "pragmatic" reasoning services that cover commonly encountered situations. For example, reasoning with second-order sentences that quantify over relations is undecidable and leads to very unfocused search; however, such sentences are very useful to describe axiom schemata that can be cheaply run in forward direction to create regular first-order rules (in a process not unlike macro expansion).

- Reasoning: The primary reasoning mechanism is logical deduction which infers statements that logically follow from the asserted statements and rules. Such statements can be asked about using PowerLoom's query commands **ask** (for true/false questions) and **retrieve** (for Wh-questions). PowerLoom uses a natural deduction system to answer queries but also has a large number of specialized reasoning procedures to efficiently handle concept and relation hierarchies, sets, frame predicates, search control, etc. The specialist architecture is extensible to allow users to plug-in their own reasoners or computed predicates. PowerLoom also supports hypothetical reasoning, equality reasoning, arithmetic and reasoning with inequalities. While **PowerLoom is not a description logic**, it does have a classifier that can classify concept and relation hierarchies and instances defined using the full expressive power of first-order logic. The classifier does not provide any additional inferences, but allows PowerLoom to eagerly pre-compute and cache subsumption relationships which can then be utilized over and over without having to re-derive them. PowerLoom also provides some experimental abductive and partial-match reasoning to handle incomplete knowledge bases.
- Meta-representation and reasoning: Concepts, relations, contexts, rules, queries, etc. are all first-class citizens in the domain of discourse. Therefore, they can have assertions made about them as well as reasoned about. This mechanism is commonly used by the system itself, e.g., to assert that a relation is single valued or transitive, that a concept is closed, etc.
- **Explanation**: PowerLoom can explain its reasoning by recording inference trees and then rendering those into human-understandable explanations. PowerLoom also has an experimental "WhyNot" facility to explain inference failures where no successful proof tree was found.
- **Contexts and modules**: Contexts and modules provide separate name and assertion spaces with inheritance which implement a powerful structuring mechanism for KBs. Contexts allow encapsulation and organization of knowledge, efficient inference (by separating irrelevant knowledge or by separating ontologies and assertion spaces from volatile inference worlds), truth maintenance (via inference cache contexts), scenarios and hypothetical reasoning, non-monotonic overrides in sub-contexts, etc. PowerLoom's context mechanism is built-in at a very low level using a very efficient and light-weight implementation for maximum performance.
- **Open and closed-world**: By default, PowerLoom makes an open-world assumption and returns **unknown** if it cannot prove or disprove a question. However, concepts and relations can be selectively marked as closed to support selective closed-world reasoning. PowerLoom also has a **fail** predicate (in addition to true negation via **not**) to implement closed-world negation-as-failure which can be useful in certain situations.
- Knowledge base management: PowerLoom supports incremental monotonic and nonmonotonic updates that extend or non-monotonically change the assertion base. In

PowerLoom one can effectively interleave definitions, re-definitions, assertions and retractions with retrieval and inference without having to reload large knowledge bases from scratch after every change. Truth maintenance of cached inference results that might have been invalidated by updates is done via inference cache contexts. After a knowledge base has been loaded and changed by some updates, the changed state can be saved out to a file or an (experimental) persistent store built on top of a relational database.

- Scalability: Despite its emphasis on expressive representation which usually has to be paid for with intractable and expensive reasoning procedures, PowerLoom is very scalable and comes with a variety of mechanisms to control search and handle large ontologies and knowledge bases. For example, PowerLoom's reasoning specialists handle a wide variety of inferencing very effectively without having to go through any rule chaining. Search control annotations can be used to help the inference engine use rules more effectively. For example, depending on fan-out, certain rules are run more effectively forwards than backwards (or vice versa), and a KB developer can tell the system when that's the case. PowerLoom has resource-bounded depth-first or iterative deepening search which provides an any-time inference scheme for situations where resources are limited. A "just-in-time" forward inference engine elaborates the assertion neighborhood of objects touched upon by inference. This allows focused forward inference relevant to current inference goals, without having to run forward inference over a potentially very large KB to completion. PowerLoom has a static and dynamic query optimizer, that, similar to optimizers used in database systems, orders conjunctive goals based on relation extension sizes and rule fan-out to minimize intermediate result sets and chaining. The dynamic optimizer does this for each conjunctive subgoal based on actual bindings. Given this mechanism it is possible to run PowerLoom queries that return 100,000's of solutions. PowerLoom also has a powerful relational database interface that allows it to utilize the power of databases for handling large assertion bases (soon to be released). One application of this PowerLoom/RDBMS integration is used with ISI's Omega ontology. It is also a crucial part of our KOJAK Link Discovery System.
- Tools and APIs: PowerLoom has a host of associated tools and APIs (not all of which have been released yet). It comes with an interactive command-line interface which is useful for developing ontologies and knowledge bases, an extensive programmatic interface called PLI with Lisp, C++ and Java bindings, and a Lisp-based Loom API to load legacy Loom KBs. Starting with PowerLoom version 4.0 Ontosaurus and a Java-based GUI have been released as part of PowerLoom. Ontosaurus is a Web-based KB browser that dynamically generates HTML pages viewable in a standard Web browser. The Java-based GUI provides a browse/edit/query environment for developing KBs. The GUI uses a client/server architecture and can be used embedded or standalone against a PowerLoom server that might be hosted among other options in a Web server such as Tomcat. A soon-to-be-released Protege plug-in allows export of Protege ontologies into PowerLoom format. OntoMorph is a translation system that supports writing of KB translators and importers, e.g., to import ontologies written in other languages (for example, Flogic).
- Initial Semantic Web support: Given PowerLoom's emphasis on expressive representation, we have not yet focused much on Semantic Web languages such as OWL, which

restricts expressivity to gain decidability. OWL also has other limitations such as restriction to binary relations and lack of support for arithmetic and inequalities which limits its usefulness for practical applications. Nevertheless, given that people are starting to use these languages more and more, we've developed some initial import translators for RDF/RDFS and OWL which once they mature we will release as part of PowerLoom.

• **Portability and integration**: Since PowerLoom is implemented in STELLA, it is available in Lisp, C++ and Java implementations and highly portable. PowerLoom can be run in each of these languages under Unix (such as Linux, SunOS or MacOS X) as well as Windows 2000 and XP. Due to the availability in three main-stream languages, it can easily be integrated programmatically with most application software without having to use some complex integration framework. The C++ and Java libraries for PowerLoom are also quite small and light-weight, for example, the necessary STELLA and PowerLoom jar files of the Java implementation are less than 2.5 Meg in size.

1.2 Powerloom History

<to be written>

1.3 Running PowerLoom

The easiest way to run PowerLoom on a variety of platforms is to use the powerloom or powerloom.bat scripts in the top-level PowerLoom directory. If you have Java installed on your system, these scripts should run out of the box without any further installation requirements. If you want to use the Lisp version of PowerLoom, simply load the file load-powerloom.lisp into your Common Lisp. If you want to use the C++ version, you have to compile it first. See the Installation section in this manual for more details on how to install the Lisp, C++ or Java version of PowerLoom See Chapter 10 [Installation], page 106.

Under Unix or MacOS X, open a shell window somewhere to run PowerLoom. For example,

```
% powerloom
Running Java version of PowerLoom...
Initializing STELLA...
Initializing PowerLoom...
Welcome to PowerLoom 4.0.0
Copyright (C) USC Information Sciences Institute, 1997-2010.
PowerLoom comes with ABSOLUTELY NO WARRANTY!
Type '(copyright)' for detailed copyright information.
Type '(help)' for a list of available commands.
Type '(demo)' for a list of example applications.
Type 'bye', 'exit', 'halt', 'quit', or 'stop', to exit.
PL-USER |=
```

Under Windows, you can do something similar by running a Command Prompt window and executing the powerloom.bat script. You can also simply double click on the script which will run PowerLoom and bring up a Command Prompt window for you.

Once the |= prompt has come up you can type in PowerLoom commands and see their results. The string preceding the prompt indicates the "current module" relative to which commands are interpreted. For example, type the demo command to see a menu of available demos. Step through one or more of them to get familiar with PowerLoom.

Starting with version 4.0 PowerLoom also ships with an experimental PowerLoom GUI and the Ontosaurus browser which can additionally be used to edit and browse knowledge bases.

1.3.1 Command-Line Options

There are a few command-line options that can be supplied to the powerloom script.

```
powerloom [--c++|--java|--gui|--gui-only]
    [{-e|--eval} STELLA-EXPRESSION]
    [--batch]
    [--help]
    [more options...]
```

The first optional argument determines what version to run if both C++ and Java versions are installed. If no specific version is specified, the C++ version will be run if it is installed, otherwise, the Java version will be run (see Chapter 8 [PowerLoom GUI], page 86, for a description of the GUI options).

'--eval STELLA-EXPRESSION'

'-e STELLA-EXPRESSION'

Specifies a STELLA expression that should be run just before the PowerLoom command loop gets initialized. This expression has to be a known command (such as the various PowerLoom commands), since the STELLA evaluator cannot (yet) evaluate arbitrary STELLA code. For example, powerloom -e '(demo "equations" FALSE)' will run a particular demo before anything else. You will need to appropriately quote special characters interpreted by the shell or the Command Prompt window.

- '--batch' Runs PowerLoom in batch mode without running an interactive command loop. This can be useful in conjunction with the --eval option to execute a single command or load a PowerLoom script via the load command.
- '--help' Prints a list of all currently supported command-line options.

2 Conceptual Framework

This chapter presents the fundamental conceptual building blocks that are used to construct PowerLoom knowledge bases. The PowerLoom language is based on KIF, which provides a syntax and a declarative semantics for first-order predicate calculus expressions. KIF is a proposed ANSII standard language used by a variety of knowledge representation systems. Practical knowledge representation systems necessarily add a procedural semantics that defines the interpretation of knowledge structures when definitions and facts are retracted or modified. This chapter assumes that the reader has some familiarity with the semantics of the predicate calculus, and instead focuses on aspects of the semantics that go beyond the traditional (KIF) semantics.

A PowerLoom knowledge base is constructed by first defining the terminology (concepts and relations) for a domain, and then asserting additional rules and facts about that domain. Facts can be asserted and later retracted, so the answers returned by queries may change over time. The knowledge structures are organized into logical containers called "modules". The division into modules means that in general, facts are not asserted globally, but instead hold only within a specific context. For example, a logical proposition may evaluate as true within one module, and evaluate as false within a different one.

The discussion below uses some examples of actual PowerLoom syntax to illustrate certain points. However, we gloss over the fine points of syntax, and instead focus on semantic issues. The next chapter reverses that emphasis, and presents a series of examples that illustrate the breadth of syntactic constructs implemented for the PowerLoom language.

2.1 Terms and Propositions

A knowledge base attempts to capture in abstract (machine interpretable) form a useful representation of a physical or virtual world. The entities in that world are modeled in the knowledge base by objects we call *terms*. Examples of terms are "Georgia" (denoting the U.S., state), "BenjaminFranklin" (denoting the historical person by that name), the number three, the string "abc", and the concept "Person". Unlike objects in an object-oriented programming language, the terms in a PowerLoom knowledge base usually have distinct names (unless there are sufficiently many that naming them all becomes impractical).

Terms are categorized or related to one another by objects called *relations*. Examples of relations are "has age", "greater than", "is married to", "plus". Concepts such as "Person", "State", "Company", and "Number" are considered a subcategory of relations.

A *proposition* is a logical sentence that has an associated truth value. Examples are "Ben Franklin is a person", "Bill is married to Hillary", "Two plus three equals six" (which is false). PowerLoom follows KIF in adopting a prefix notation for the predicate calculus to represent propositions. Possible representations of the three propositions just mentioned are (person ben-franklin), (married-to Bill Hillary), and (= (+ 2 3) 6). These three propositions make reference to relations named person, married-to, plus, and =.

The predicate calculus constructs complex sentences out of simpler ones using the logical connectives and, or, not, <=, =>, and <=>, and the quantifiers exists and forall. Some examples are (not (crook richard)) "Richard is not a crook", and (forall ?p (=> (person ?p) (exists ?m (has-mother ?p ?m)))) "every person has a mother".

2.2 Definitions

PowerLoom requires that relations are defined before they are used within assertions and queries. The commands defconcept, defrelation, and deffunction are used to define concepts, relations, and functions, respectively. The definitions

```
(defconcept person)
(defrelation married-to ((?p1 person) (?p2 person))
(deffunction + ((?n1 number) (?n2 number)) :-> (?sum number))
```

declare that **person** is a concept, that **married-to** is a binary relation that takes arguments of type **person**, and that + is a function that takes arguments of type **number**¹. The requirement that relations be defined before they are referenced can be inconvenient at times. For example, suppose we wish to define **parent** as "a person who is the parent of another person" and we also wish to state that the first argument to the **parent-of** relation has type **parent**:

```
(defconcept parent (?p)
 :<=> (and (person ?p) (exists ?c (parent-of ?p ?c))))
(defrelation parent-of ((?p parent) (?c person)))
```

In this example, the first reference to parent-of occurs before it is defined. PowerLoom permits circular references such as these as long as they occur within definitions. It does so by deferring evaluation of rules that occur within definitions. Here is a specification that is logically equivalent, but is not legal because the parent-of relation appears in an assertion before it is defined:

So when does the rule inside of the first **parent** definition get defined? All axioms (facts and rules) that appear within the boundaries of a definition are evaluated just prior to the next occurrence of a PowerLoom query. Hence, in the example above where the rule occurred *within* the definition, there was no error because evaluation of that rule occured sometime after the second definition (which defines the otherwise problematic reference to **parent-of**).

One will sometimes see the command (process-definitions) appearing at intervals within a file containing PowerLoom commands. Each such appearance forces the definitions that preceed it to be fully-evaluated. This is done so that the interval between a definition and its evaluation not be too great; it can get confusing if PowerLoom reports a semantic violation long after the origin of the conflict.

PowerLoom definitions commands (those prefixed by "def") have one other semantic property that distinguishes them from ordinary assertions. Any axioms that appear within a definition are tied to that definition. If a definition is modified and then reevaluated, axioms that don't survive the modification are retracted. For example, suppose we evaluate the following two commands.

```
(defrelation parent-of ((?p1 person) (?p2 person))
  :=> (relative-of ?p1 ?p2))
```

 $^{^{1}}$ The function + and the concept number are predefined in PowerLoom.

(defrelation parent-of ((?p1 person) (?p2 person)))

The first definition defines **person** as a binary relation, and also states a rule that "**parent-of** implies **relative-of**". The second definitions erases that rule, i.e., the cumulative effect is as if the first definition did not appear. In contrast, consider the following commands:

```
(defrelation parent-of ((?p1 person) (?p2 person)))
(assert (=> (parent-of ?p1 ?p2) (relative-of ?p1 ?p2)))
(defrelation parent-of ((?p1 person) (?p2 person)))
```

The assertion in this latter sequence is logically equivalent to the axiom introduced by the :=> keyword in the former sequence. However, at the end of this sequence, the "parent-of implies relative-of" rule is still in effect, since it appeared on its own, outside of a definition.

2.3 Truth Values

A PowerLoom proposition is tagged with a truth value that has one of five different settings—true, false, default-true, default-false, or unknown. The most common setting is true; when we make an assertion as in (assert (Person Bill)), the proposition (Person Bill) is assigned the truth value true. To assign the value false to a proposition, one asserts that it is not true, e.g., (assert (not (crook Richard))). The command presume is used to assign a proposition the value default-true, as in (presume (weather-in Los-Angeles Sunny)). Presuming a negated proposition assigns it the value default-false.

The assignment of a truth value to a proposition via assert or presume can upgrade the "strength" of a proposition, but it cannot downgrade it. Hence, if a proposition currently has the value unknown, then it may be assigned any of the other four values. If the value is default-true or default-false, an assertion that assigns the value true or false will overwrite the existing value. However, if the truth value of a proposition is either true or false, assigning it the value default-true or default-false will have no effect.

If a proposition is asserted to be true and subsequently is asserted to be false (or vice-versa), a *clash* (or contradiction) results. When a clash is detected by PowerLoom, a **clash-exception** is thrown. The system's default behavior is for the exception to be caught and ignored, with the result that an assertion that would otherwise cause a clash never takes effect. Applications that execute commands slightly below the top-level (i.e., below the clash exception catcher) can catch the exception themselves and perform a specialized response. PowerLoom's proof-by-contradiction specialist catches clashes to determine that a contradiction has occurred.

If a user or application wants to assign a proposition a truth value that isn't stronger than the current value, it must first retract the current value. The PowerLoom retract operator has the effect of undoing a prior assertion. For example, if we assert that Mary is a parent of Fred, and then retract that assertion, the value of the proposition (parent-of Mary Fred) becomes unknown. The proposition can then be assigned any other truth value.

We should note that executing a retraction does not necessarily cause a proposition to cease being true. Consider the following sequence:

(defconcept Person)

```
(defconcept Employee (?e)
 :=> (Person ?e))
(assert (Person Mary))
(assert (Employee Mary))
(retract (Person Mary))
```

If we now ask PowerLoom whether or not Mary is a person, the answer will be yes (TRUE) because Mary is asserted to be an employee, and membership in **employee** implies membership in **person**. In other words, although the direct assertion that Mary is a person is not present in the knowledge base, a logical proof exists that the proposition "Mary is a person" is true.

2.4 Modules

The knowledge loaded into an executing PowerLoom system is divided into logical partitions called "modules". The modules are arranged into a hierarchy; knowledge inherits down the hierarchy from parents to children. A convenient way to organize knowledge is to put definitional knowledge higher up in the module hierarchy, and factual knowledge lower down. For example, suppose we want to build a knowledge base that defines a business domain, and include a substantial number of facts about individual companies. We might use one or a few modules to define terminology that relates to the business domain, and then places the set of facts about each company in its own module. If we were querying the knowledge base about one or a few companies, it would not be necessary to load the modules for the remaining companies into the system.

Facts asserted within a module are not visible in sibling modules, or in ancestor modules. Thus, if we enter into PowerLoom an assertion that "Georgia is a state", we are not asserting that Georgia is a state in all possible worlds, but that, from the vantage point of the current module and those modules below, it is the case that Georgia is a state. If we want the fact that Georgia is a state to be recognized as true in many or most other modules, then we should make our assertion in a module that is relatively high up in the hierarchy, so that is visible to (inherited by) the other modules.

The inheritance of facts is not monotonic—a child module can retract or override facts inherited from its ancestors. For example, suppose we have two modules, called **above** and **below** such that the **below** module is below (inherits from) the **above** module. Next, suppose we make an assertion within the **above** module that "Joel is a duck", and then we shift to the **below** module and retract the proposition that "Joel is a duck". From the vantage point of the **below** module, if we now ask if Joel is a duck, we will get back the value **unknown**. However, if we switch to the **above** module and ask the same question, we get back the answer **true** This occurs because the effect of the retraction operation that was applied to the **below** module hierarchies are involved, it is oversimplifying to state that a retraction has the effect of erasing a prior assertion.

The PowerLoom execution process maintains a pointer to the current module, and all asserions, queries, etc. are made relative to that module. Hence, when we talk about "switching" from one module to another, we are speaking literally—a change-module command (or one of its equivalents) is invoked to switch from one module to another.²

PowerLoom comes with some modules already built-in. The module named PL-KERNEL contains a set of general-purpose concept and relation definitions that collectively form the foundation for constructing application-specific knowledge bases. PowerLoom attaches specialized reasoners to many of the relations in PL-KERNEL. The command interpreter starts up in a module named PL-USER. That module is initially empty, and is intended as a convenient place to experiment with PowerLoom.

 $^{^2}$ Many of the Powerloom API procedures take a module argument that causes a temporary switch to a different module within the scope of that procedure.

3 Annotated Example

The section presents a small example of a PowerLoom knowledge base. It introduces the fundamental PowerLoom modelling concepts and illustrates the syntax of basic PowerLoom declarations, assertions, and commands. This section can be read stand-alone, but readers who intend to use PowerLoom to create their own models are encouraged to load the demo file ???, and run the examples "live".

The conceptual terms introduced in this section include modules, concepts, relations, functions, instances, propositions, assertions, queries, retraction, positive and negative facts, clipping, rules, and contexts.

3.1 Using Modules

We begin by creating a PowerLoom "module", which is a logical container that holds the term definitions, rules, facts, etc. that make up all or a portion of a domain model. We will call our module business. The defmodule command defines a new module. The :includes option within the defmodule tells PowerLoom that the business module inherits all definitions and assertions present in the PL-USER module, or in ancestor modules inherited by the PL-USER module. In particular, by inheriting PL-USER, we indirectly inherit the PL-KERNEL module that contains all of the built-in concepts and relations. The in-module command tells the PowerLoom system to make BUSINESS the current module. Until the current module is changed again, all new introductions of terms and facts will be placed in the business module.

```
(defmodule "BUSINESS"
    :includes ("PL-USER"))
(in-module "BUSINESS")
```

The basic building blocks of a model are its concepts, relations, and instances.¹ A concept defines classes/categories of entities that populate the domain model. A relation defines attributes and relationships that allow the declaration of facts about an entity. Instances are members of concepts. They appear as arguments to propositional assertions.

3.2 Concepts

Concepts are defined using the defconcept command. Here we define the concepts company and corporation:

(defconcept company)
(defconcept corporation (?c company))

The first definition tells the system that company is a concept (in the business module). The second definition defines a concept corporation. The type declaration (?c company) indicates that corporation is a subconcept of company, i.e., all instances of corporation are also instances of company. Let us now create a couple of companies:

(assert (company ACME-cleaners))

¹ PowerLoom modules are case-insensitive by default. This means, for example, that a logical constant named "Foo" may be referenced by any of the symbols 'FOO', 'foo', 'foO' etc. You may create case-sensitive modules, but if you do so, when inside that module all PowerLoom commands and other symbols such as AND, EXISTS, etc. will need to be referred to using uppercase names, since no automatic case-conversion will take place.

(assert (corporation megasoft))

These two assertions create two new entities denoted by the terms ACME-cleaners and megasoft. Both of these entities are members of the concept company. megasoft is also a member of the concept corporation. We can test this by executing some PowerLoom queries:

```
(retrieve all ?x (company ?x))
⇒
There are 2 solutions:
  #1: ?X=ACME-CLEANERS
  #2: ?X=MEGASOFT
 (retrieve all ?x (corporation ?x))
⇒
There is 1 solution:
  #1: ?X=MEGASOFT
```

3.3 Relations

So far, our two companies aren't very interesting. In order to say more about them, we can define some relations and functions using the declarations defrelation and deffunction:

(defrelation company-name ((?c company) (?name STRING)))

This declaration defines a binary relation company-name. The first value in a company-name tuple must be an instance of type company, while the second value must be a string. We can now give our companies names, using the command assert:

(assert (company-name ACME-cleaners "ACME Cleaners, LTD"))
(assert (company-name megasoft "MegaSoft, Inc."))

We can retrieve pairs of companies and their names with the following query (note that we omitted the optional retrieval variables in which case they are determined by collecting the free variables in the query expression):

```
(retrieve all (company-name ?x ?y))
⇒
There are 2 solutions:
  #1: ?X=MEGASOFT, ?Y="MegaSoft, Inc."
  #2: ?X=ACME-CLEANERS, ?Y="ACME Cleaners, LTD"
```

Using retrieval variables is useful if we want to order the result columns in a certain way, for example:

```
(retrieve all (?y ?x) (company-name ?x ?y))
⇒
There are 2 solutions:
  #1: ?Y="MegaSoft, Inc.", ?X=MEGASOFT
  #2: ?Y="ACME Cleaners, LTD", ?X=ACME-CLEANERS
```

3.4 Relation Hierarchies

PowerLoom permits the specification of hierarchies both for concepts and relations. Previously, we defined a small concept hierarchy with company on top and corporation below it. We now define a subrelation of the relation company-name called fictitious-businessname:

(defrelation fictitious-business-name ((?c company) (?name STRING)) :=> (company-name ?c ?name))

PowerLoom defines a subconcept/subrelation relationship between a pair of concepts or a pair of relations by asserting an "implication" relation between them. The above implication expands into the assertion "for all values of ?c and ?name, if the fictitious-business-name relation holds for ?c and?name, then the company-name relation also holds for ?c and ?name". This is equivalent to the assertion

Since implication relationships occur very commonly, PowerLoom provides several syntactic shortcuts for defining them. We have seen one such shortcut earlier; our definition of corporation included the clause "(c?company)", which specified that corporation is a subconcept of company. In our definition of fictitious-business-name, the keyword :=> introduces a similar shortcut, which tells us that fictitious-business-name is a subrelation of company-name. Let us assert a fictious business name for MegaSoft:

(assert (fictitious-business-name megasoft "MegaSoft"))

If we query for the company names of MegaSoft, we get two names, one of them asserted directly, and one of them infered by the subrelation rule:

```
(retrieve all (company-name megasoft ?x))
⇒
There are 2 solutions:
  #1: ?X="MegaSoft, Inc."
  #2: ?X="MegaSoft"
```

3.5 Functions

This illustrates another point: A PowerLoom relation is by default "multi-valued", which in the case of a binary relation means that a single first value can be mapped by the relation to more than one second value. In the present case, our model permits a **company** entity to have more than one **company-name**. If a (binary) relation always maps its first argument to exactly one value (i.e., if it it "single-valued") we can specify it as a **function** instead of a **relation**. For example, we can use a function to indicate the number of employees for a company:

```
(deffunction number-of-employees ((?c company)) :-> (?n INTEGER))
```

When defining a function, all arguments but the last appear just as they do for a relation. The last argument (and its type) appears by itself following the keyword :->. Defining a single-valued relation as a function allows us to refer to it using a functional syntax within a logical sentence, as in the following:

```
(assert (= (number-of-employees ACME-cleaners) 8))
(assert (= (number-of-employees megasoft) 10000))
```

The functional syntax often results in shorter expressions than equivalents that use relational syntax. For example to retrieve all companies with fewer than 50 employees, we can simply write:

```
(retrieve all (and (company ?x) (< (number-of-employees ?x) 50)))
⇒
There is 1 solution:
#1: ?X=ACME-CLEANERS</pre>
```

Using the syntax for relations, the same query would require the introduction of an existential quantifier, as in:

There is 1 solution: #1: ?X=ACME-CLEANERS

To repeat ourselves slightly, Powerloom allows users the choice of using either relational or functional syntax when using a function in predicate position. For example, if f is a function, then the expressions (f ?x ?y) and (= (f ?x) ?y) are equivalent.

3.6 Defined Concepts

If we find ourselves writing the same query (or subexpression) repeatedly, we may wish to define a name for the concept embodying that expression. For example, below we define the term small-company to represent the class of all companies with fewer than 50 employees:

Notice that we have used a new keyword, :<=>. This keyword defines a bidirectional implication called "if-and-only-if". Formally it is equivalent to the following pair of assertions:

In other words, the :<=> keyword is a shortcut for an assertion that uses the <=> relation, which itself is a shortcut representing the conjunction of two single arrow implications. For example, (<=> P Q) is equivalent to (and (<= P Q) (=> P Q)), where the <= relation is defined to be the inverse of the relation =>.

Its not necessary that we exactly specify the number of employees in a company. Below, all we know about ZZ Productions is that they have fewer than 20 employees:

These facts are sufficient to classify ZZ Productions as a small business:

```
(retrieve all (small-company ?x)) \Rightarrow
```

There are 2 solutions: #1: ?X=ZZ-PRODUCTIONS #2: ?X=ACME-CLEANERS

3.7 Negation and Open and Closed World Semantics

PowerLoom implements a three-valued logic—the truth value of each proposition entered into a PowerLoom knowledge base is recorded as being either true, false, or unknown.² Many other systems (e.g., relational DBMSs) implement a two-valued logic, wherein if a fact is not asserted to be true, it is assumed to be false. The PowerLoom command **ask** returns one of three (five) values: **true** if it can prove the truth of a proposition, **false** if it can *easily* prove the falsity of a proposition³ and otherwise it returns **unknown**. (The values **default-true** and **default-false** are also possible if defaults are used).

Below, PowerLoom knows nothing about a newly-introduced concept s-corporation, so ask returns unknown to both a positive query and its negation:

```
(defconcept s-corporation (?c corporation))
(ask (s-corporation zz-productions))
⇒
UNKNOWN
(ask (not (s-corporation zz-productions)))
⇒
UNKNOWN
```

If we assert that ZZ Productions is not an S-corporation, then PowerLoom knows that the proposition in question is false:

```
(assert (not (s-corporation zz-productions)))
(ask (s-corporation zz-productions))
⇒
FALSE
(ask (not (s-corporation zz-productions)))
⇒
TRUE
```

After asserting that ZZ Productions is not an S-corporation, a repeat of the query asking if it *is* one will now return **false**, because the explicit assertion of the negation allows a quick disproof of the positive query.

Note: PowerLoom uses all its effort to prove that the proposition in question is true, and only uses some effort to prove that it is false. Therefore, only falsities that are discovered "on the way" or with shallow inference strategies will be found (which was the case above). If you want to check whether a proposition is false with maximum effort, simply ask the negated proposition by wrapping an explicit **not** arount it. The reason for this asymmetry is that checking for truth and falsity really amounts to asking two separate and possibly

² Actually, PowerLoom implements a *five-valued* logic — the remaining two values are "default true" and "default false". However, the present discussion defers the subject of default truth values.

³ Because proving negations can be very difficult, PowerLoom will only conduct a very quick and shallow search for a disproof. More extensive reasoning is used if a negation is asked about explicitly, thus PowerLoom may return unknown if asked about P, but true if asked about (not P).

expensive queries, and the user or programmer should decide whether the effort should be expended to ask both queries instead of just one.

PowerLoom can sometimes infer a negative fact without the necessity of a direct assertion. For example:

```
(ask (= (number-of-employees ACME-cleaners) 8))
⇒
TRUE
(ask (= (number-of-employees ACME-cleaners) 10))
⇒
FALSE
(ask (not (= (number-of-employees ACME-cleaners) 10)))
⇒
TRUE
```

PowerLoom can infer the second and third answers because it knows that the function number-of-employees can return only one value, and if that value is the number eight, it cannot also be something else (in this case, ten).

Many systems, in particular, database systems and Prolog, make the assumptions that if a proposition cannot be proved true, then it must be false. This is called the "closed world assumption". By default, PowerLoom makes an open-world assumption, but for specific relations it can be instructed to assume a closed world if a user wants closed world semantics. For example, suppose we introduce a relation works-for, and we assume that all works-for facts have been entered in our knowledge base:

```
(defrelation works-for (?p (?c Company)))
(assert (works-for shirly ACME-cleaners))
(assert (works-for jerome zz-productions))
```

If we ask PowerLoom whether Jerome does NOT work for MegaSoft, it will return unknown. But if we assert that the relation works-for is closed, then PowerLoom will assume that Jerome only works for ZZ Productions:

```
(ask (not (works-for jerome megasoft)))
⇒
UNKNOWN
(assert (closed works-for))
(ask (not (works-for jerome megasoft)))
⇒
TRUE
```

The reasoning employed to achieve the above result (that Jerome does not work for MegaSoft) is called "negation as failure", which means that if a proof of a proposition fails, then one may assume that the proposition is false. We can achieve a negation-as-failure result a second way (i.e., other than by using a closed world assumption) by employing the query operator fail. Here we retract the closure assumption for works-for and achieve the desired result using fail:

```
(retract (closed works-for))
(ask (not (works-for jerome megasoft)))
⇒
```

UNKNOWN

(ask (fail (works-for jerome megasoft))) \Rightarrow TRUE

When you see the operator "not" in an SQL query or a Prolog program, it really stands for "fail".

3.8 Retraction

Below, we introduce a few new terms for defining geographic information. We define a relation called **contains** to assert that one geographic location (the second argument to **contains**) is located within another:

Now, we can assert some facts about U.S. geography (including one deliberate mistake):

```
(assert (and
      (country united-states)
      (geographic-location eastern-us)
      (contains united-states eastern-us)
      (state georgia) (contains eastern-us georgia)
      (city atlanta) (contains georgia atlanta)
      (geographic-location southern-us)
      (contains united-states southern-us)
      (contains united-states southern-us)
      (state texas) (contains eastern-us texas)
      (city dallas) (contains texas dallas)
      (city austin) (contains texas austin)))
```

We would like to repair the incorrect assertion (contains eastern-us texas). The PowerLoom command retract allows us to erase assertions that should not be true:

```
(ask (contains eastern-us texas))
⇒
TRUE
(retract (contains eastern-us texas))
(assert (contains southern-us texas))
(ask (contains eastern-us texas))
⇒
UNKNOWN
```

Retraction should not be confused with assertion of negative propositions. For example, asserting that Texas is not a state would not retract the assertion that it is (a state). Instead,

an evident logical contradiction is detected as a "clash", and the clashing proposition is disallowed:

```
(assert (not (state texas)))
⇒
Derived both TRUE and FALSE for the proposition '|P|(STATE TEXAS)'.
Clash occurred in module ''|MDL|/PL-KERNEL-KB/business'.
(ask (not (state texas)))
⇒
UNKNOWN
```

3.9 Clipping of Values

Programmers are accustomed to changing the values of attributes for program objects just by overwriting previous values. PowerLoom implements a similar semantics for the special case of functions and single-valued relations. When a second value is asserted for one of these relations the previous value is automatically retracted. We call this *clipping*.

To illustrate this behavior for both kinds of relations (a function is considered a kind of relation), we will define a mapping from a company to a city that contains its headquarters in two different ways:

```
(deffunction headquarters ((?c company)) :-> (?city city))
(defrelation headquartered-in ((?c company) (?city city))
:axioms (single-valued headquartered-in))
```

The clause ":axioms (single-valued headquartered-in)" tells PowerLoom that the headquartered-in relation is single-valued, i.e., that it can map a company to at most one city. This makes its behavior similar to that of the function headquarters. Here is an example of clipping for the function headquarters:

```
(assert (= (headquarters zz-productions) atlanta))
(retrieve all (= ?x (headquarters zz-productions)))
⇒
There is 1 solution:
  #1: ?X=ATLANTA
(assert (= (headquarters zz-productions) dallas))
(retrieve all (= ?x (headquarters zz-productions)))
⇒
There is 1 solution:
  #1: ?X=DALLAS
```

Here is the same kind of clipping using a single-valued relation:

```
(assert (headquartered-in megasoft atlanta))
(retrieve all (headquartered-in megasoft ?x))
⇒
There is 1 solution:
  #1: ?X=ATLANTA
```

(assert (headquartered-in megasoft dallas))

```
(retrieve all (headquartered-in megasoft ?x))
⇒
There is 1 solution:
#1: ?X=DALLAS
```

3.10 Rule-based Inference

Suppose that we want to retrieve all geographic locations that are contained in the Southern US, based on the set of assertions about geography that we entered in earlier. The following query returns only one of such location:

```
(retrieve all (contains southern-us ?x))
⇒
There is 1 solution:
#1: ?X=TEXAS
```

We would like the cities Austin and Dallas to be retrieved as well. To do this, we can assert a **rule** that states that **contains** is a transitive relation:

The defrule declaration does two things—it asserts a proposition, and it associates a name with that proposition (in the above case, the name is transitive-contains). This name is used by the system in displaying traces of its inferencing. It also makes redefinition of the proposition easier. If we wish to retract an unnamed proposition, it is necessary to explicitly retract that proposition using a syntax identical to the assertion⁴ If on the other hand, a proposition has a name, then a new defrule declaration that uses the same name will automatically retract any existing proposition having the same name.

Our transitive closure rule failed to include any logical quantifiers for the variables ?11, ?12, and ?13. When PowerLoom parses a top-level proposition, it automatically supplies universal quantifiers for any unquantified variables. So, the above rule is equivalent to the rule:

Note: Instead of defining a transitive-contains rule, we could have achieved the same effect by asserting that the contains relation is transitive, e.g., by stating (assert (transitive contains)).

Now that we have told the system that our **contains** relation is transitive, let us rerun our query:

(retrieve all (contains southern-us ?x)) \Rightarrow

⁴ Actually, PowerLoom isn't quite as strict as just stated–its search for an identical proposition can accomodate changes in the names of variables.

There are 3 solutions: #1: ?X=TEXAS #2: ?X=AUSTIN #3: ?X=DALLAS

3.11 Explanation

PowerLoom provides a command called why that you can use to get an explanation of the logic behind one of its answers. The why command explains the last query entered into the system, i.e., it should invoked after one has submitted a retrieve or an ask command. Before asking a why command, you must enable the justifications feature:

```
(set-feature justifications)
```

Queries execute a bit more slowly with justifications enabled, which is why it is disabled by default. Having enabled justifications, we must (re)run a query. Here is how we can ask why Dallas is contained in the Southern US:

```
(ask (contains southern-us dallas))
\Rightarrow
TRUE
(why)
\Rightarrow
1 (CONTAINS SOUTHERN-US DALLAS)
    follows by Modus Ponens
    and substitution {?13/DALLAS, ?12/TEXAS, ?11/SOUTHERN-US}
    since 1.1 ! (forall (?11 ?13)
                     (<= (CONTAINS ?11 ?13)
                         (exists (?12)
                            (and (CONTAINS ?11 ?12)
                                  (CONTAINS ?12 ?13)))))
           1.2 ! (CONTAINS SOUTHERN-US TEXAS)
    and
           1.3 ! (CONTAINS TEXAS DALLAS)
    and
```

The above explanation tells us that a rule (our transitivity rule) was invoked during the proof, and that two ground assertions (CONTAINS SOUTHERN-US TEXAS) and (CONTAINS TEXAS DALLAS) were accessed to supply preconditions for the rule. These combined assertions lead to the conclusion (CONTAINS SOUTHERN-US DALLAS). Within an explanation, directly asserted propositions are indicated with the prefix '!'.

We can also ask why after a retrieve query. However, if the query has multiple solutions, each one has a separate explanation. In order to ask why, we need to ask for one solution at a time. This can be done by omitting the word all from the retrieve query, and subsequently calling (retrieve) to obtain results one-at-a-time.⁵

```
(retrieve (contains southern-us ?x))
⇒
#1: ?X=DALLAS
(retrieve)
⇒
```

 $^{^{5}}$ The order of solutions will not necessarily be the same as shown here.

```
There are 2 solutions so far:
  #1: ?X=DALLAS
 #2: ?X=TEXAS
(retrieve)
\Rightarrow
There are 3 solutions so far:
  #1: ?X=DALLAS
  #2: ?X=TEXAS
  #3: ?X=AUSTIN
(why)
\Rightarrow
1 (CONTAINS SOUTHERN-US AUSTIN)
    follows by Modus Ponens
    with substitution {?11/SOUTHERN-US, ?13/AUSTIN, ?12/TEXAS}
    since 1.1 ! (FORALL (?11 ?13)
                    (<= (CONTAINS ?11 ?13)
                        (EXISTS (?12)
                            (AND (CONTAINS ?11 ?12)
                                 (CONTAINS ?12 ?13)))))
          1.2 ! (CONTAINS SOUTHERN-US TEXAS)
    and
    and
          1.3 ! (CONTAINS TEXAS AUSTIN)
```

The following query combines a variety of relations that have been entered into the business modules. It retrieves names of companies whose headquarters are in the southern US. Note that query variables that do not appear in the output (i.e., variables not listed after the all

```
(retrieve ?name (exists (?city ?company)
                   (and (contains southern-us ?city)
                        (headquartered-in ?company ?city)
                        (company-name ?company ?name))))
\Rightarrow
There is 1 solution so far:
  #1: ?NAME="MegaSoft, Inc."
(why)
\Rightarrow
1 (and (COMPANY-NAME MEGASOFT MegaSoft, Inc.)
       (HEADQUARTERED-IN MEGASOFT DALLAS)
       (CONTAINS SOUTHERN-US DALLAS))
    follows by And-Introduction
    since 1.1 ! (COMPANY-NAME MEGASOFT MegaSoft, Inc.)
          1.2 ! (HEADQUARTERED-IN MEGASOFT DALLAS)
    and
          1.3
                 (CONTAINS SOUTHERN-US DALLAS)
    and
1.3 (CONTAINS SOUTHERN-US DALLAS)
    follows by Modus Ponens
    and substitution {?13/DALLAS, ?12/TEXAS, ?11/SOUTHERN-US}
```

3.12 Contexts and Modules

The final feature that we will illustrate in this section is the PowerLoom context mechanism. PowerLoom organizes its knowledge into a hierarchy of logical containers called "contexts". A PowerLoom context is either a "module", a somewhat heavyweight object that includes its own symbol table, or a "world", a very lightweight object designed for fast switching from one world to another. All contexts inherit from a single root context. The most important feature of a context is that a fact asserted into it is inherited by all contexts below it. However, a "parent" context is unaware of any knowledge entered into one of its descendants.

Here we concern ourselves only with modules. We first define a second module, called **alternate-business**, to be a subcontext of our **business** module, and then we switch into the new module:

```
(defmodule "ALTERNATE-BUSINESS"
    :includes "BUSINESS")
(in-module "ALTERNATE-BUSINESS")
```

Next, within the scope of the alternate-business module, we will create a new company. And just for good measure, we will change the name of MegaSoft while we are at it:

First, here are pairs of companies and company names from the vantage point of the **Business** module:

```
(in-module "BUSINESS")
(retrieve all (company-name ?x ?y))
⇒
There are 3 solutions:
  #1: ?X=ACME-CLEANERS, ?Y="ACME Cleaners, LTD"
  #2: ?X=MEGASOFT, ?Y="MegaSoft, Inc."
  #3: ?X=MEGASOFT, ?Y="MegaSoft"
```

Now observe the same query executed from within the alternate Business module:

```
(in-module "ALTERNATE-BUSINESS")
(retrieve all (company-name ?x ?y))
\Rightarrow
There are 4 solutions:
```

#1: ?X=ACME-CLEANERS, ?Y="ACME Cleaners, LTD"
#2: ?X=MEGASOFT, ?Y="MegaZorch, Inc."
#3: ?X=WEB-PHANTOMS, ?Y="Web Phantoms, Inc."
#4: ?X=MEGASOFT, ?Y="MegaSoft"

We see that all facts pertaining to company names have inherited down from the Business to the Alternate Business module, except for the name for MegaSoft that we explicitly retracted. Also, the new facts asserted within the Alternate Business module appear mixed in with the inherited facts.

3.13 Equality Reasoning

PowerLoom makes the *unique names assumption*, so every two different named logic constants are assumed to be different. For example:

```
(assert (= Fred Joe))
⇒
Derived both TRUE and FALSE for the proposition '|P#|FALSE'.
Clash occurred in module '|MDL|/PL-KERNEL-KB/PL-USER'.
(assert (= Fred Fred))
⇒
|P|TRUE
```

However, one can assert equality between skolems that represent function terms as well as between a function term skolem and a regular constant. For example:

```
(deffunction age (?x ?y))
(assert (= (age Fred) (age Joe)))
(assert (= (age Fred) 10))
(retrieve (age Joe ?x))
⇒
There is 1 solution so far:
  #1: ?X=10
```

So, if one needs to model named individuals where equality might be asserted (e.g., to model a person with an alias) one has to resort to using function terms. For example:

```
(deffunction individual (?name ?i))
(assert (= (age (individual A)) 12))
(assert (= (individual A) (individual B)))
(retrieve (age (individual B) ?a))
⇒
There is 1 solution so far:
#1: ?A=12
```

3.14 Classification, Subsumption

3.15 Truth Maintenance

- 3.16 Inference Control
- 3.17 Keyword Axioms
- 3.18 Cardinality/Type Reasoning with Frame Predicates
- 3.19 Loom-to-PowerLoom
- 3.20 Deviations from KIF
- 3.21 Differences from Loom
- 3.22 Defaults
- 3.23 Sets, Lists, SETOFALL, KAPPA

4 Communicating with PowerLoom

There are a variety of modes users can choose from for interacting with the PowerLoom system. The simplest is to use the PowerLoom command interpreter. The interpreter supports a type-in window that allows line-at-a-time entry of commands. You can use the interpreter to load files of PowerLoom declarations, to create and edit knowledge base objects, to ask queries, and to modify settings in the execution environment.

A second mode of interaction involves writing an application that makes calls to the PowerLoom API (see Chapter 6 [PowerLoom API], page 42). PowerLoom implements an extensive list of procedures that can be called to control the logic system. These procedures range from very specific procedures to assert or query a single fact, to general procedures that interpret arbitrary queries. The STELLA translator offers users a choice of Common Lisp, Java, or C++ -based versions of the PowerLoom system; users can choose whichever is the best match for their language of choice for their applications.

Starting with PowerLoom version 4.0, an experimental Java-based GUI is available to browse, query and edit knowledge bases (see Chapter 8 [PowerLoom GUI], page 86). Additionally, the Ontosaurus Web Browser offers a convenient way to view the contents of PowerLoom knowledge bases from a standard Web browser (see Chapter 9 [Ontosaurus], page 105).

4.1 Command Interpreter

Currently, the primary means for interacting with PowerLoom is its command interpreter. The command interpreter can be used either interactively, or it can be invoked directly from a program to evaluate individual commands. All PowerLoom commands (see Chapter 5 [Commands], page 27) can be evaluated using the command interpreter.

The interactive command interpreter is invoked by calling the function powerloom without any arguments. In the Java versions of PowerLoom, the interpreter in called by the main routine in the class PowerLoom within the logic package. In the C++ versions of PowerLoom, powerloom is also called within the main routine. In the Lisp version, (STELLA::powerloom) has to be called explicitly. However, in Lisp it is not really necessary to use the command interpreter, since all commands can also be executed directly at the Lisp top level¹.

The interactive command interpreter functions as a simple read/eval/print loop that prompts for input with a |= prompt, reads a user command from standard input, evaluates it, and prints the result to standard output. To exit the command interpreter, type quit or stop.

To evaluate commands directly from a program, the PowerLoom API provides the following evaluator functions:

evaluate ((command OBJECT) (module MODULE) [Function] (environment ENVIRONMENT)) : OBJECT

Evaluate the command *command* within *module* and return the result. Currently, only the evaluation of (possibly nested) commands and global variables is supported. Commands are simple to program in Common Lisp, since they are built into the

¹ If you are executing within a case sensitive module, then you may see some differences in behavior between commands evaluated by the command interpreter and commands invoked from the Lisp Listener.

language, and relatively awkward in Java and C++. Users of either of those languages are more likely to want to call s-evaluate.

evaluate-string ((expression STRING)) : OBJECT [Function]
Evaluate the expression represented by expression and return the result. This is
equivalent to (evaluate (unstringify expression)).

4.2 Persistent Knowledge Bases

Serious users of PowerLoom will want to construct knowledge bases that persist between sessions. PowerLoom's primary medium of persistence is file-based; users construct their knowledge bases by entering PowerLoom statements into ASCII-formatted files, and then using the load command to load them into PowerLoom. There is also a save-module command that saves the current assertions of a module to a file. Large-scale persistence via a backend database is currently under development and will become available in one of the next releases.

5 Commands

This chapter lists all available PowerLoom commands alphabetically. Each command is documented with its name, a (possibly empty) list of parameters specified as (<name> <type>) pairs, its return type, and its category (*Command*). Almost all of the commands implicitly quote their arguments, meaning that when calling them, you don't need to add any quotation yourself. For example, the command all-facts-of is defined as follows:

all-facts-of ((instanceRef NAME)) : (CONS OF PROPOSITION) [Command] Return a cons list of all definite (TRUE or FALSE) propositions that reference the instance instanceRef.

The all-facts-of command has one parameter called *instanceRef* of type NAME, and returns a STELLA LIST containing zero or more objects of type PROPOSITION as its result. The type NAME subsumes the types SYMBOL, SURROGATE, STRING, and KEYWORD. Unless you are in a case-sensitive module, the following four commands are equivalent:

(all-facts-of Merryweather)
(all-facts-of :MERRYWEATHER)
(all-facts-of "merryweather")
(all-facts-of @MerryWeather)

Commands can also have &rest parameters (similar to Lisp functions). These are either used to allow a variable number of arguments, or to handle optional arguments, since STELLA does not directly support optional arguments.

Here is a list of important parameter types used in the command specifications below:

- GENERALIZED-SYMBOL: A generalized symbol is either a plain symbol (similar to a Lisp symbol) such as Merryweather, a keyword (similar to a Lisp keyword) such as :KIF, or a STELLA surrogate which is a symbol starting with an at-sign, e.g., @CONS. STELLA surrogates are used as names for objects of arbitrary types.
- NAME: Names can be either a string, or a GENERALIZED-SYMBOL (i.e., a symbol, a keyword, or a surrogate). If a symbol is supplied, only its symbol-name is used. Commands that take names as arguments usually coerce whatever argument is entered into a string, but by allowing a NAME they make it a little bit more convenient to type a name in an interactive invocation.¹
- PARSE-TREE: A parse tree is similar to a Lisp s-expression, i.e., it can either be an atom such as a symbol, number, or a string, or a list of zero or more parse trees. For example, the expression (happy Fred) is a parse tree, and so are its components happy and Fred.

Here is the list of all available PowerLoom commands:

add-load-path ((path STRING)) : (CONS OF STRING-WRAPPER) [Command] Append the directories listed in the |-separated path to the end of the STELLA load path. Return the resulting load path.

¹ Lisp programmers are typically spoiled, and find it inconvenient to wrap double-quotes around their arguments.

- all-facts-of ((*instanceRef* OBJECT)) : (CONS OF PROPOSITION) [N-Command] Return a cons list of all definite (TRUE or FALSE) propositions that reference the instance *instanceRef*. This includes propositions asserted to be true by default, but it does not include propositions that are found to be TRUE only by running the query engine. Facts inferred to be TRUE by the forward chainer will be included. Hence, the returned list of facts may be longer in a context where the forward chainer has been run then in one where it has not (see run-forward-rules). *instanceRef* can be a regular name such as fred as well as a function term such as (father fred).
- ask (&rest (proposition&options PARSE-TREE)) : TRUTH-VALUE [N-Command] Perform inference to determine whether the proposition specified in proposition&options is true. Return the truth-value found. ask will spend most of its effort to determine whether the proposition is true and only a little effort via shallow inference strategies to determine whether it is false. To find out whether a proposition is false with full inference effort ask its negation.

KIF example: (ask (happy Fred)) will return TRUE if Fred was indeed found to be happy. Note, that for this query to run, the logic constant Fred and the relation happy must already be defined (see assert). Use (set/unset-feature goal-trace) to en/disable goal tracing of the inference engine.

The ask command supports the following options: :TIMEOUT is an integer or floating point time limit, specified in seconds. For example, the command (ask (nervous Fred) :timeout 2.0) will cease inference after two seconds if a proof has not been found by then. If the :DONT-OPTIMIZE? is given as TRUE, it tells PowerLoom to not optimize the order of clauses in the query before evaluating it. This is useful for cases where a specific evaluation order of the clauses is required (or the optimizer doesn't do the right thing). If :THREE-VALUED? is given as TRUE, PowerLoom will try to prove the negation of the query with full effort in case the given query returned UNKNOWN. By default, PowerLoom uses full effort to prove the query as stated and only a little opportunistic effort to see whether it is actually false.

```
assert ((proposition PARSE-TREE)) : OBJECT [N-Command]
Assert the truth of proposition. Return the asserted proposition object. KIF example:
"(assert (happy Fred))" asserts that Fred is indeed happy. Note that for this assertion
to succeed, the relation happy must already be defined. If the constant Fred has not
yet been created, it is automatically created as a side-effect of calling assert.
```

```
assert-from-query ((query CONS) & rest (options OBJECT)) : [N-Command]
(CONS OF PROPOSITION)
```

Evaluate query, instantiate the query proposition for each generated solution and assert the resulting propositions. The accepted syntax is as follows:

```
(assert-from-query <query-command>
    [:relation <relation-name>]
    [:pattern <description-term>]
    [:module <module-name>]
    [:record-justifications? TRUE|FALSE]
    [:result :list|:none|:print|:summary|:stats])
```

<query-command> has to be a strict or partial retrieval command. If a :relation option is supplied, <relation-name> is used as the relation of the resulting propositions. In this case the bindings of each solution will become arguments to the specified relation in the order of querys output variables (the arities have to match). The :pattern option is a generalization of this mechanism that specifies an arbitrary proposition pattern to be instantiated by the query's solution. In this case <description-term> has to be a SETOFALL or KAPPA expression whose IO-variables will be bound in sequence to the bindings of a query solution to generate the resulting proposition. Finally, if a :module option is specified, the assertions will be generated in that module. Note that for this to work the relations referenced in the query proposition or pattern have to be visible in the module. Also, instances will not be copied to the target module, therefore, the resulting propositions might reference external out-of-module objects in case they are not visible there. If :record-justifications? is TRUE, justifications will be recorded for the query and the resulting justifications will be linked to the asserted propositions. :result can be used to control what should be returned or printed, the default is :list which is the list of asserted propositions. Here are some examples:

assert-rule ((*ruleName* NAME)) : PROPOSITION [N-Command] Set the truth value of the rule named *ruleName* to TRUE. The proposition having the name *ruleName* may be any arbitrary proposition, although we expect that it is probably a material implication. (See retract-rule).

cc (&rest (name NAME)) : CONTEXT [N-Command] Change the current context to the one named name. Return the value of the new current context. If no name is supplied, return the pre-existing value of the current context. cc is a no-op if the context reference cannot be successfully evaluated.

classify-relations (&rest (options OBJECT)) : [N-Command] Classify relations visible in the module defined by the :module option (which defaults to the current module). If :module was explicitly specified as NULL, classify relations in all modules. If :local? is specified as TRUE only classify relations that belong to the specified module but not any modules it inherits. For backwards compatibility, this command also supports the old <module> <local?> arguments specified without keywords. Conceptually, the classifier operates by comparing each concept or relation with all other concepts/relations, searching for a proof that a subsumption relation exists between each pair. Whenever a new subsumption relation is discovered, the classifier adds an implication link between members of the pair, thereby augmenting the structure of the concept or relation hierarchy. The implemented classification algorithm is relatively efficient – it works hard at limiting the number of concepts or relations that need to be checked for possible subsumption relationships.

classify-instances (&rest (options OBJECT)) : [N-Command] Classify instances visible in the module defined by the :module option (which defaults to the current module). If module was explicitly specified as NULL, classify instances in all modules. If :local? is specified as TRUE only classify instances that belong to the specified module but not any modules it inherits. For backwards compatibility, this command also supports the old <module> <local?> arguments specified without keywords.

Conceptually, the classifier operates by comparing each instance with all concepts in the hierarchy, searching for a proof for each pairing indicating that the instance belongs to the concept. Whenever a new is-a relation is discovered, the classifier adds an is-a link between the instance and the concept, thereby recording an additional fact about the instance. The implemented classification algorithm is relatively efficient - it works hard at limiting the number of concepts or relations that need to be checked for possible is-a relationships.

clear-caches () :

Clear all query and memoization caches.

clear-instances (&rest (name NAME)) : [N-Command] Destroy all instances belonging to module name or any of its children. Leave metaobjects, e.g., concepts and relations, alone. If no name is supplied, the current module will be cleared after confirming with the user.

clear-module (&rest (name NAME)) : Destroy all objects belonging to module name or any of its children. If no name is supplied, the current module will be cleared after confirming with the user. Important modules such as STELLA are protected against accidental clearing.

conceive ((formula PARSE-TREE)) : OBJECT [N-Command] Guess whether formula represents a term or a sentence/proposition. If we are not sure, assume its a proposition. If it is a term, return its internal representation. If a proposition, construct a proposition for *formula* without asserting its truth value. Return the conceived proposition object. KIF example: "(conceive (happy Fred))" builds the proposition expressing that Fred is happy without explicitly asserting or denying it. Note, that for this to succeed, the relation happy must already be defined (see assert). If the logic constant Fred has not yet been created, it is automatically created as a side-effect of calling conceive.

copyright () :

Print detailed PowerLoom copyright information.

[Command]

[Command]

[N-Command]

```
defconcept (&rest (args PARSE-TREE)) : NAMED-DESCRIPTION [N-Command]
   Define (or redefine) a concept. The accepted syntax is:
        (defconcept <conceptconst> [(<var> <parent>*)]
        [:documentation <string>]
        [:<= <sentence>] | [:=> <sentence>] |
        [:<<= <sentence>] |
        [:<=> <sentence>] |
        [:<=> <sentence>] |
        [:<=> <sentence>] |
        [:<<=> <sentence>] |
        [:<<=>> <sentence>] |
        [:<<=>> <sentence>] |
        [:axioms {<sentence> | (<sentence>+)}] |
        <keyword-option>*)
```

Declaration of a concept variable <var> is optional, unless any implication (arrow) options are supplied that need to reference it. A possibly empty list of concept names following <var> is taken as the list of parents of <conceptconst>. Alternatively, parents can be specified via the :=> option. If no parents are specified, the parent of <conceptconst> is taken to be THING. <keyword-option> represents a keyword followed by a value that states an assertion about <conceptconst>. See defrelation for a description of <keyword-option>s.

```
      deffunction (&rest (args PARSE-TREE)) : NAMED-DESCRIPTION
      [N-Command]

      Define (or redefine) a logic function. The accepted syntax is:
      [N-Command]
```

```
(deffunction <funconst> (<vardecl>+) [:-> <vardecl>]
  [:documentation <string>]
  [:<= <sentence>] | [:=> <sentence>] |
  [:<<= <sentence>] | [:=>> <sentence>] |
  [:<=> <sentence>] | [:<=>> <sentence>] |
  [:<<=> <sentence>] | [:<=>> <sentence>] |
  [:<<=> <sentence>] | [:<<=>> <sentence>] |
  [:<<=>> <sentence>] |
  [:<<=>> <sentence>] |
  [:<<=>> <sentence>] |
  [:<<=>> <sentence>] |
  [:<<=>> <sentence>] |
  [:<<=>> <sentence>] |
  [:<<=>> <sentence>] |
  [:<<=>> <sentence>] |
  [:<<=>> <sentence>] |
  [:<<=>> <sentence>] |
  [:<<=>> <sentence>] |
  [:<<=>> <sentence>] |
  [:<<=>> <sentence>] |
  [:<<=>> <sentence>] |
  [:<<=>> <sentence>] |
  [:<<=>> <sentence>] |
  [:<<=>> <sentence>] |
  [:<<=>> <sentence>] |
  [:<<=>> <sentence>] |
  [:<<=>> <sentence>] |
  [:</=>
```

Function parameters can be typed or untyped. If the :-> option is supplied, it specifies the output variable of the function. Otherwise, the last variable in the parameter list is used as the output variable. See defrelation for a description of <keyword-option>s.

- definstance (&rest (args PARSE-TREE)) : LOGIC-OBJECT [N-Command] Define (or redefine) a logic instance (definstance is an alias for defobject which see).
- defmodule ((name NAME) & rest (options OBJECT)) : [N-Command] Define (or redefine) a module named name. The accepted syntax is:

(defmodule <module-name>
 [:documentation <docstring>]
 [:includes {<module-name> | (<module-name>*)}]
 [:uses {<module-name> | (<module-name>*)}]
 [:lisp-package <package-name-string>]
 [:java-package <package-specification-string>]
 [:cpp-namespace <namespace-name-string>]
 [:java-catchall-class

```
[:api? {TRUE | FALSE}]
[:case-sensitive? {TRUE | FALSE}]
[:shadow (<symbol>*)]
[:java-catchall-class <class-name-string>]
[<other-options>*])
```

name can be a string or a symbol.

Modules include objects from other modules via two separate mechanisms: (1) they inherit from their parents specified via the :includes option and/or a fully qualified module name, and (2) they inherit from used modules specified via the :uses option. The main difference between the two mechanisms is that inheritance from parents is transitive, while uses-links are only followed one level deep. I.e., a module A that uses B will see all objects of B (and any of B's parents) but not see anything from modules used by B. Another difference is that only objects declared as public can be inherited via uses-links (this is not yet enforced). Note that - contrary to Lisp - there are separate name spaces for classes, functions, and variables. For example, a module could inherit the class CONS from the STELLA module, but shadow the function of the same name.

The above discussion of :includes and :uses semantics keyed on the inheritance/visibility of symbols. The PowerLoom system makes another very important distinction: If a module A is inherited directly or indirectly via :includes specification(s) by a submodule B, then all definitions and facts asserted in A are visible in B. This is not the cases for :uses; the :uses options does not impact inheritance of propositions at all.

The list of modules specified in the :includes option plus (if supplied) the parent in the path used for *name* become the new module's parents. If no :uses option was supplied, the new module will use the STELLA module by default, otherwise, it will use the set of specified modules.

If :case-sensitive? is supplied as TRUE, symbols in the module will be interned case-sensitively, otherwise (the default), they will be converted to uppercase before they get interned. That means that any reference from inside a case-sensitive module to a non-case-sensitive module will have to use uppercase names for symbols in the non-case-sensitive module. The standard system modules are all NOT case sensitive.

Modules can shadow definitions of functions and classes inherited from parents or used modules. Shadowing is done automatically, but generates a warning unless the shadowed type or function name is listed in the **:shadow** option of the module definition .

Examples:

```
(defmodule "PL-KERNEL/PL-USER"
  :uses ("LOGIC" "STELLA")
  :package "PL-USER")
```

(defmodule PL-USER/GENEALOGY)

The remaining options are relevant only for modules that contain STELLA code. Modules used only to contain knowledge base definitions and assertions have no use for them: The keywords :lisp-package, :java-package, and :cpp-package specify the name of a native package or name space in which symbols of the module should be allocated when they get translated into one of Lisp, Java, or C++. By default, Lisp symbols are allocated in the STELLA package, and C++ names are translated without any prefixes. The rules that the STELLA translator uses to attach translated Java objects to classes and packages are somewhat complex. Use :java-package option to specify a list of package names (separated by periods) that prefix the Java object in this module. Use :java-catchall-class to specify the name of the Java class to contain all global & special variables, parameter-less functions and functions defined on arguments that are not classes in the current module. The default value will be the name of the module.

When set to TRUE, the :api? option tells the PowerLoom User Manual generator that all functions defined in this module should be included in the API section. Additionally, the Java translator makes all API functions synchronized.

```
defobject (&rest (args PARSE-TREE)) : LOGIC-OBJECT [N-Command]
Define (or redefine) a logic instance. The accepted syntax is:
```

(defobject <constant>
 [:documentation <string>]
 [<keyword-option>*])

<keyword-option> represents a keyword followed by a value that states an assertion about <constant>. See defrelation for a description of <keyword-option>s.

defobject provides a sugar-coated way to assert a collection of facts about a logic constant, but otherwise adds nothing in terms of functionality.

```
defproposition (&rest (args PARSE-TREE)) : PROPOSITION [N-Command]
Define (or redefine) a named proposition. The accepted syntax is:
```

```
(defproposition <name> <sentence>
  [:documentation <string>]
  [:forward-only? {true | false}]
  [:backward-only? {true | false}]
  [:dont-optimize? {true | false}]
  [:confidence-level {:strict | :default}]
  [<keyword-option>*])
```

<sentence> can be any sentence that is legal as a top-level assertion. <name> can be a string or symbol and will be bound to the asserted proposition represented by <sentence>. After this definition every occurrence of <name> will be replaced by the associated proposition.

The options :forward-only? and :backward-only? can be used to tell the inference engine to only use the rule in forward or backward direction (this can also be achieved by using the <<= or =>> implication arrows). :dont-optimize? tells the inference engine to not rearrange the order of clauses in the antecedent of a rule and instead evaluate them in their original order. :confidence-level can be used to mark a proposition as default only.

<keyword-option> represents a keyword followed by a value that states an assertion about the proposition <name>. See defrelation for a description of <keyword-option>s.

```
defrelation (&rest (args PARSE-TREE)) : NAMED-DESCRIPTION [N-Command]
Define (or redefine) a logic relation. The accepted syntax is:
```

```
(defrelation <relconst> (<vardecl>+)
  [:documentation <string>]
  [:<= <sentence>] | [:=> <sentence>] |
  [:<<= <sentence>] | [:=>> <sentence>] |
  [:<=> <sentence>] | [:<=>> <sentence>] |
  [:<<=> <sentence>] | [:<=>> <sentence>] |
  [:<<=> <sentence>] | [:<<=>> <sentence>] |
  [:<<=>> <sentence>] |
  [:<<=>> <sentence>] |
  [:<<=>> <sentence>] |
  [:<<=>> <sentence>] |
  [:<<=>> <sentence>] |
  [:<<=>> <sentence>] |
  [:<<=>> <sentence>] |
  [:<<=>> <sentence>] |
  [:<<=>> <sentence>] |
  [:<<=>> <sentence>] |
  [:<<=>> <sentence>] |
  [:<<=>> <sentence>] |
  [:<<=>> <sentence>] |
  [:<<=>> <sentence>] |
  [:<<=>> <sentence>] |
  [:<<=>> <sentence>] |
  [:<<=>> <sentence>] |
  [:<<=>> <sentence>] |
  [:<<=>> <sentence>] |
  [:</=>
```

Relation parameters can be typed or untyped. <keyword-option> represents a keyword followed by a value that states an assertion about <relconst>. For example, including the option :foo bar states that the proposition (foo <relconst> bar) is true. :foo (bar fum) states that both (foo <relconst> bar) and (foo <relconst> fum) are true. :foo true states that (foo <relconst>) is true, :foo false states that (not (foo <relconst>)) is true.

- defrule (&rest (args PARSE-TREE)) : PROPOSITION [N-Command]
 Define (or redefine) a named rule (defrule is an alias for defproposition which
 see).
- delete-rules ((relation NAME)) : [N-Command] Delete the list of rules associated with relation. This function is included mainly for debugging purposes, when a user wants to verify the behavior of different sets of rules.
- demo (&rest (fileandpause OBJECT)) : [Command] Read logic commands from a file, echo them verbatimly to standard output, and evaluate them just as if they had been typed in interactively. When called with no arguments, present a menu of example demos, otherwise, use the first argument as the name of the file to demo. Pause for user confirmation after each expression has been read but before it is evaluated. Pausing can be turned off by suppling FALSE as the optional second argument, or by typing c at the pause prompt. Typing ? at the pause prompt prints a list of available commands.
- deny ((proposition PARSE-TREE)) : OBJECT [N-Command]
 Assert the falsity of proposition. Return the asserted proposition object. KIF example: "(deny (happy Fred))" asserts that Fred is not happy, which could have been
 done equivalently by "(assert (not (happy Fred)))". Note, that for this to succeed,
 the relation happy must already be defined (see assert).
- describe ((name OBJECT) & rest (mode OBJECT)) : [N-Command] Print a description of an object in :verbose, :terse, or :source modes.
- destroy ((*objectSpec* PARSE-TREE)) : OBJECT [N-Command] Find an object or proposition as specified by *objectSpec*, and destroy all propositions and indices that reference it. *objectSpec* must be a name or a parse tree that evaluates to a proposition. Return the deleted object, or NULL if no matching object was found.

drop-load-path ((path STRING)) : (CONS OF STRING-WRAPPER) Remove the directories listed in the -separated path from the PowerI	[Command] Loom load path.
get-load-path () : (CONS OF STRING-WRAPPER) Return the current STELLA load path.	[Command]
get-rules ((relation NAME)) : (CONS OF PROPOSITION) Return the list of rules associated with relation.	[N-Command]
help (&rest (commands SYMBOL)) : Describe specific commands, or print a list of available commands.	[N-Command]
in-module ((name NAME)) : MODULE Change the current module to the module named name.	[N-Command]
list-inconsistent-propositions (&rest (options OBJECT)) : (CONS OF PROPOSITION)	[N-Command]

Return a list of all currently known inconsistent proposition in the module defined by the :module option (which defaults to the current module). If :local? is specified as TRUE only look in the specified module but not any modules it inherits. Note, that this simply reports propositions that have been assigned an inconsistent truth value so far (e.g., in clash exceptions), it will not try to detect any new or all inconsistencies in a module.

- list-modules ((kb-only? BOOLEAN)) : (CONS OF MODULE) [Command]
 Returns a cons of all modules defined in PowerLoom. If kb-only? is true, then any
 modules which are code only or just namespaces are not returned.
- list-unclassified-instances (&rest (options OBJECT)) : (CONS [N-Command] OF LOGIC-OBJECT)

Collect all instances in the module defined by the :module option (which defaults to the current module) that were not (or will not be) classified due to their lack of non-inferable/primitive type assertions. If :module was explicitly specified as NULL, look in all currently defined modules. If :local? is specified as TRUE only look in the specified module but not any modules it inherits. For backwards compatibility, this command also supports the old <module> <local?> arguments specified without keywords.

list-unclassified-relations (&rest (options OBJECT)) : (CONS [N-Command] OF NAMED-DESCRIPTION)

Collect all named description in the module defined by the :module option (which defaults to the current module) that were not (or will not be) classified due to their lack of non-inferable/primitive ancestor relations. If :module was explicitly specified as NULL, look in all currently defined modules. If :local? is specified as TRUE only look in the specified module but not any modules it inherits. For backwards compatibility, this command also supports the old <module> <local?> arguments specified without keywords.

list-undefined-relations (&rest (options OBJECT)) : (CONS OF [N-Command] NAMED-DESCRIPTION)

Return a list of as vet undefined concepts and relations in the module defined by the imodule option (which defaults to the current module). These relations were defined by the system, since they were referenced but have not vet been defined by the user. If :local? is specified as TRUE only look in the specified module but not any modules it inherits. For backwards compatibility, this command also supports the old <module> <local?> arguments specified without keywords.

load ((file STRING) & rest (options OBJECT)) : [Command] Read logic commands from file and evaluate them. By default, this will check for each asserted proposition whether an equivalent proposition already exists and, if so, not assert the duplicate. These duplicate checks are somewhat expensive though and can be skipped by setting the option :check-duplicates? to false. This can save time when loading large KBs where it is known that no duplicate assertions exist in a file.

Also, by setting the module option, the module in which the file contents will be loaded will be set. This will only affect files that do NOT have an in-module declaration as part of the file. If this is not set, and no in-module declaration is in the file, the file will be loaded into the current module.

The option :assertion-module can be used to have assertions and definitional axioms be asserted in a different module than the top-level module where definitions are evaluated. This is useful in some cases where vocabulary definitions and their associated axioms and assertions need to be separate for inference or efficiency reasons. The assertion module can be given as a name in case it is defined in the loaded file. Obviously, it needs to be a child of the top-level module where vocabulary definitions are created.

Loading is done in two passes: in the first pass all definitional commands such as defmodule, defconcept, etc. are evaluated but not yet finalized, that is, their definitional axioms are parsed but not yet asserted. In the second pass all definitional commands are finalized and then all commands in the file are executed in order (which will be no-ops for the definitions already processed). This scheme tries to maintain some order independence for the commands in the file, since relation definitions need to be performed before they can be used in assertions. At any point process-definitions can be called to finalize all unfinalized definitions queued up so far. Future versions might also support a :one-pass? option for added efficiency.

load-file ((file STRING)) :

Read STELLA commands from file and evaluate them. The file should begin with an in-module declaration that specifies the module within which all remaining commands are to be evaluated The remaining commands are evaluated one-by-one, applying the function evaluate to each of them.

pop-load-path () : STRING

Remove the first element from the STELLA load path and return the removed element.

[Command]

[Command]

presume ((proposition PARSE-TREE)) : OBJECT [N-Command] Presume the default truth of proposition. Return the presumed proposition object. KIF example: "(presume (happy Fred))" states that Fred is most probably happy. Note, that for this to succeed, the relation happy must already be defined (see assert).

print-features () :

Print the currently enabled and available PowerLoom environment features.

print-rules	((relation OBJECT)) :
-------------	--------------------	-----

Print the list of true rules associated with relation.

process-definitions () : [Command] Finish processing all definitions and assertions that have been evaluated/loaded since that last call to process-definitions. PowerLoom defers complete processing of definitions to make it easier to support cyclic definitions. Following finalization of definitions, this call performs semantic validation of any assertions evaluated since the last call to process-definitions. PowerLoom calls this function internally before each query; the primary reason to call it explicitly is to force the production of any diagnostic information that results from the processing and validation.

propagate-constraints (&rest	(name NAME)):	[N-Command]
OBSOLETE: use run-forwar	d-rules instead.	

- push-load-path ((path string)) : (CONS OF STRING-WRAPPER) [Command] Add the directories listed in the *I*-separated path to the front of the STELLA load path. Return the resulting load path.
- repropagate-constraints (&rest (name NAME)) : [N-Command] OBSOLETE: use run-forward-rules instead.

reset-features () : (LIST OF KEYWORD) [Command] Reset the PowerLoom environment features to their default settings.

reset-powerloom () :

[Command] Reset PowerLoom to its initial state. CAUTION: This will destroy all loaded knowledge bases and might break other loaded STELLA systems if they do reference PowerLoom symbols in their code.

- **retract** ((proposition PARSE-TREE)) : OBJECT [N-Command] Retract the truth of proposition. Return the retracted proposition object. KIF example: "(retract (happy Fred))" retracts that Fred is happy. Note that for this assertion to succeed, the relation happy must already be defined. If the constant Fred has not yet been created, it is automatically created as a side-effect of calling retract.
- retract-facts-of ((instanceRef OBJECT)) : [N-Command] Retract all definite (TRUE or FALSE) propositions that reference the instance instanceRef.

[N-Command]

[Command]

retract-from-query ((query CONS) & rest (options OBJECT)) : [N-Command] (CONS OF PROPOSITION)

Evaluate query which has to be a strict or partial retrieval command, instantiate the query proposition for each generated solution and retract the resulting propositions. See **assert-from-query** for available command options.

retract-rule ((ruleName NAME)) : PROPOSITION [N-Command] If it is currently TRUE, set the truth value of the rule named ruleName to UN-KNOWN This command may be used alternately with assert-rule to observe the effects of querying with or without a particular (named) rule being asserted within the current context. The proposition having the name ruleName may be any arbitrary proposition, although we expect that it is probably a material implication.

retrieve (&rest (query PARSE-TREE)) : QUERY-ITERATOR [N-Command] Retrieve elements of a relation (tuples) that satisfy a proposition. The accepted syntax is:

(retrieve [<integer> | all]
 [[{<vardecl> | (<vardecl>+)}]
 <proposition>
 [<option-keyword> <option-value>]])

The variables and proposition are similar to an exists sentence or kappa term without the explicit quantifier. If variables are declared, they must match the free variables referenced by <proposition>. Otherwise, the free variables referenced in <proposition> will be used as the query variables. If <proposition> is omitted, the most recently asked query will be continued.

A solution is a set of bindings for the listed variables for which <proposition> is true. The optional first argument controls how many solutions should be generated before control is returned. The keyword all indicates that all solutions should be generated. By default, retrieve returns after it has found one new solution or if it cannot find any more solutions.

retrieve returns an iterator which saves all the necessary state of a query and stores all generated solutions. When used interactively, the returned iterator will print out with the set of solutions collected so far. Calling retrieve without any arguments (or only with the first argument) will generate one (or more) solutions to the most recently asked query.

retrieve supports the following options: :TIMEOUT Time limit on query effort in seconds. :MAXIMUM-DEPTH Inference depth cutoff in goal depth. :INFERENCE-LEVEL Level of inference to use. The values in order of effort and power are ASSER-TION, SHALLOW, SUBSUMPTION, BACKTRACKING, NORMAL and REFU-TATION. Default is NORMAL. :FOUR-VALUED? Will attempt to disprove values and find conflicts. :ITERATIVE-DEEPENING? Controls whether the search strategy will use depth-first or breadth-first search. :DONT-OPTIMIZE? Option to disable re-arrangement of clauses by the query optimizer. If TRUE, then use the order of clauses as given in the query. :SORT-BY one of SCORE, VALUES, VALUES-DESCENDING, VALUES-ASCENDING. SCORE is only meaningful for partial match mode. The value sorting is done by values in order in the tuple. Default

is ascending. :MATCH-MODE Allows choice of matching mode. One of STRICT, INCREMENTAL, NEURAL-NETWORK, or other plug-in partial-match mode. The default is STRICT. :MINIMUM-SCORE The minimum score to return. Only useful in partial match mode. :MAXIMUM-UNKNOWNS The maximum number of unknown values to allow. Only useful for whynot matching.

KIF examples:

(retrieve (happy ?x))

will try to find one happy entity and store it in the returned query iterator.

(retrieve 10 (happy ?x))

will try to find 10 happy entities.

(retrieve 10)

will try to find the next 10 happy entities..

(retrieve all (happy ?x))

will find all happy entities.

(retrieve all (?x Person) (happy ?x))

will to find all happy people. Here we used the optional retrieve variable syntax to restrict the acceptable solutions. The above is equivalent to the following query:

(retrieve all (and (Person ?x) (happy ?x)))

Similarly,

(retrieve all (?x Person)) (retrieve all (Person ?x)) (retrieve all ?x (Person ?x))

will find all people. Note that in the first case we only specify a query variable and its type but omit the logic sentence which defaults to TRUE. This somewhat impoverished looking query can be paraphrased as "retrieve all ?x of type Person such that TRUE."

```
(retrieve ?x (or (happy ?x) (parent-of Fred ?x)))
```

will try to find a person that is happy or has Fred as a parent.

(retrieve (?y ?x) (parent-of ?x ?y))

will try to find the one pair of parent/child and return it in the order of child/parent.

```
(retrieve all (?x Person)
```

(exists (?y Person) (parent-of ?x ?y)))

will generate the set of all parents. Note, that for these queries to run, the class **Person**, the relations happy and parent-of, and the logic constant Fred must already be defined (see assert).

Use (set/unset-feature trace-subgoals) to en/disable goal tracing of the inference engine.

save-module (&rest (options OBJECT)) : [Command]
Save all definitions and assertions of the specified :module (which defaults to the
current module) to a file or persistent store. If :file is specified, the KB is saved to
that file. If no :file is specified but the specified :module is associated with a persistent

store, the KB will saved to that store, otherwise, an error will be signalled. The specifics on how a save operation will proceed for a persistent store depends on the particular type of store (see respective documentation). For backwards compatibility, this command also supports the old <module> <file> arguments specified without keywords.

set-feature (&rest (features NAME)) : (LIST OF KEYWORD) [N-Command]
Enable the PowerLoom environment feature(s) named by features. Return the list of
enabled features. Calling set-feature without any arguments can be used to display
the currently enabled features. The following features are supported:

just-in-time-inference: Enables interleaving of forward chaining inference within backward chaining queries.

iterative-deepening: Tells the query processor to use iterative deepening instead of a depth-first search to find answers. This is less efficient but necessary for some kinds of highly recursive queries.

trace-subgoals: Enables the generation of subgoaling trace information during backchaining inference.

trace-solutions: Prints newly found solutions during retrieval right when they are generated as opposed to when the query terminates.

trace-classifier: Tells the classifier to describe the inferences it draws.

justifications: Enables the generation of justifications during inference, which is a prerequiste for the generation of explanations with (why).

emit-thinking-dots: Tells PowerLoom to annotate its inference progress by outputting characters indicating the completion of individual reasoning steps.

By default, the features emit-thinking-dots and just-in-time-inference are enabled, and the others are disabled.

- set-load-path ((path STRING)) : (CONS OF STRING-WRAPPER) [Command]
 Set the STELLA load path to the |-separated directories listed in path. Return the
 resulting load path.
- time-command ((command CONS)) : OBJECT [N-Command] Execute command, measure and report its CPU and elapsed time needed for its execution, and then return its result.
- unset-feature (&rest (features NAME)) : (LIST OF KEYWORD) [N-Command]
 Disable the PowerLoom environment feature(s) named by features. Return the list
 of enabled features. Calling unset-feature without any arguments can be used to
 display the currently enabled features. See set-feature for a description of supported
 features.

why (&rest (args OBJECT)) :

[N-Command]

Print an explanation for the result of the most recent query. Without any arguments, why prints an explanation of the top level query proposition down to a maximum depth of 3. (why all) prints an explanation to unlimited depth. Alternatively, a particular depth can be specified, for example, (why 5) explains down to a depth of 5. A proof step that was not explained explicitly (e.g., due to a depth cutoff)

can be explained by supplying the label of the step as the first argument to why, for example, (why 1.2.3 5) prints an explanation starting at 1.2.3 down to a depth of 5 (which is counted relative to the depth of the starting point). The keywords brief and verbose can be used to select a particular explanation style. In brief mode, explicitly asserted propositions are not further explained and indicated with a ! assertion marker. Additionally, relatively uninteresting proof steps such as AND-introductions are skipped. This explanation style option is sticky and will affect future calls to why until it gets changed again. The various options can be combined in any way, for example, (why 1.2.3 brief 3) explains starting from step 1.2.3 down to a depth of 3 in brief explanation mode.

6 PowerLoom API

This chapter lists functions that collectively define the PowerLoom API. The first section describes the API functions themselves. The signature is the basic Stella signature. Information on how to translate the names of the functions and their arguments into the programming languages Common Lisp, C++ or Java is given in the Language Specific Interface section.

6.1 API Functions

Many of the functions take a 'module' argument that causes the function to be evaluated in the context of that module. Passing in a NULL value for the module argument means that evaluation takes place in the current module. The module argument is frequently followed by an 'environment' argument that specifies which inference environment should be assumed during evaluation. Values for 'environment' are 'ASSERTION-ENV', 'TAXONOMIC-ENV', and 'INFERENCE-ENV'. 'ASSERTION-ENV' specifies that a knowledge base query or lookup should take into account only explicitly asserted propositions. 'TAXONOMIC-ENV' specifies that a knowledge base query should take into account explicitly-asserted propositions plus any rules that specify subsumption relationships. 'INFERENCE-ENV' specifies that a knowledge base query should take all relevant propositions into account, including those generated during forward inferencing. A NULL value for the 'environment' argument defaults to 'TAXONOMIC-ENV'.

Many of the functions that take PowerLoom or Stella objects as inputs also have an analog version whose name starts with the prefix "s-" that take strings as inputs. This is provided as a convenience so that programmers will not necessarily need to manipulate PowerLoom objects directly.

ask ((query CONS) (module MODULE) (environment ENVIRONMENT)) : [Function] TRUTH-VALUE

Returns a truth value for query in module and environment. query has the same syntax as the PowerLoom ask command (which see) but with the ask operator omitted. For example, here are some legal query arguments:

```
((happy Fred))
((happy Fred) :inference-level :assertion)
((happy Fred) :inference-level :assertion :timeout 1.0)
```

As a convenience, a *query* argument whose first element is a symbol is interpreted as a sentence that is queried without any options. For example:

```
(happy Fred)
```

is a legal query argument. Note that for a sentence whose relation is a list itself, e.g., ((FruitFn BananaTree) MyBanana) this shortcut is not available, that is, in that case an extra level of list nesting is always necessary. The returned truth value represents the logical truth of the queried sentence as determined by PowerLoom. It can be be tested via the functions is-true, is-false and is-unknown (which see). assert-binary-proposition ((relation LOGIC-OBJECT) (arg OBJECT) [Function] (value OBJECT) (module MODULE) (environment ENVIRONMENT)) : PROPOSITION

Assert that the proposition (*relation arg value*) is TRUE in *module*. Return the asserted proposition.

- assert-nary-proposition ((relation-and-arguments OBJECT) [Function] (module MODULE) (environment ENVIRONMENT)) : PROPOSITION Assert that the proposition represented by the list relation-and-arguments satisfies the relation relation.
- assert-proposition ((proposition PROPOSITION) (module MODULE) [Function] (environment ENVIRONMENT)) : PROPOSITION Assert that the proposition proposition is true in module. Return the asserted propo-
- assert-unary-proposition ((relation LOGIC-OBJECT) (arg OBJECT) [Function] (module MODULE) (environment ENVIRONMENT)) : PROPOSITION

Assert that the proposition (relation arg) is TRUE in module. Return the asserted proposition.

- change-module ((module MODULE)) : MODULE [Function]
 Set the current module to module and return it. If module is null, then no switch is
 performed and the current module is returned.
- clear-caches () :

sition.

Clear all query and memoization caches.

- clear-module ((module MODULE)) : MODULE [Function] Destroy the contents of the module module as well as the contents of all of its children, recursively.
- conceive ((sentence OBJECT) (module MODULE) [Function] (environment ENVIRONMENT)) : (PL-ITERATOR OF PROPOSITION) Create one or more proposition objects from the sentence sentence in the module module. Return an iterator of the propositions. If any of the new propositions has the same structure as an already existing proposition, an automatic check for duplicates will return the pre-existing proposition. Multiple propositions may be returned for a

single sentence because of normalization of equivalences, conjunctions, etc. Signals a Proposition-Error if PowerLoom could not conceive *sentence*.

cons-to-pl-iterator ((self CONS)) : PL-ITERATOR	[Function]
Convert a STELLA cons list into an API iterator.	
create-concept ((name STRING) (parent LOGIC-OBJECT)	[Function]

(module module) (environment ENVIRONMENT)) : LOGIC-OBJECT

Create a concept named name in the designated module, with the designated parent superconcept (which can be left undefined). Additional superconcepts can be added via assertions of the subset-of relation. Note that a specified parent concept needs to be created separately.

[Function]

Li ancom

Note that because names in modules that are not case-sensitive are canonicalized, the name of the returned object may not match *name* exactly.

create-enumerated-list ((members CONS) (module MODULE) [Function] (environment ENVIRONMENT)) : LOGIC-OBJECT

Create a logical term that denotes a list containing members in module using environment. Useful for passing lists as arguments to parameterized queries.

create-enumerated-set ((members cons) (module MODULE) [Function] (environment ENVIRONMENT)) : LOGIC-OBJECT

Create a logical term that denotes the enumerated set containing members in module using environment.

create-function ((name STRING) (arity INTEGER) (module MODULE) [Function] (environment ENVIRONMENT)) : LOGIC-OBJECT

Create a function named name with arity arity in the designated module. Domain and range information can be added via assertions of nth-domain (or domain and range) relations.

Note that because names in modules that are not case-sensitive are canonicalized, the name of the returned object may not match *name* exactly.

create-module ((name STRING) (parent MODULE) [Function] (case-sensitive? BOOLEAN)) : MODULE

Creates a new module *name* as a child of *parent*. The flag *case-sensitive*? controls whether names read in this module will be case sensitive or not.

create-object ((name STRING) (concept LOGIC-OBJECT) [Function]

(module MODULE) (environment ENVIRONMENT)) : LOGIC-OBJECT Create an object named name of type concept in the designated module. Both name and concept can be null. If name is null then an object will be created with a new, non-conflicting name based on the name of concept, or system-generated if no concept is specified. If concept is null, then the object will be of type THING. It is an error to create an object with the same name as an existing object.

Note that the string can be a qualified name, in which case the object will be created in the module specified, but with a name as determined by the qualified name. Vertical bars in the name string are interpreted as Stella escape characters.

Note that because names in modules that are not case-sensitive are canonicalized, the name of the returned object may not match *name* exactly.

Return the object.

create-relation ((name STRING) (arity INTEGER) (module MODULE) [Function] (environment ENVIRONMENT)) : LOGIC-OBJECT

Create a relation named *name* with arity *arity* in the designated module. Domain and range information can be added via assertions of **nth-domain** (or **domain** and **range**) relations.

Note that because names in modules that are not case-sensitive are canonicalized, the name of the returned object may not match *name* exactly.

destroy-object $((object OBJECT))$:	[Function]
Delete the object object, retracting all facts attached	to it.
empty? (self) : BOOLEAN	[Method on PL-ITERATOR]
Return TRUE if the iterator <i>self</i> has no more element	ts.
evaluate ((command OBJECT) (module MODULE)	[Function]
(environment environment)) : OBJECT	
Evaluate the command <i>command</i> within <i>module</i> and	l return the result. Currently,
only the evaluation of (possibly nested) commands and	d global variables is supported.
Commands are simple to program in Common Lisp,	, since they are built into the
language, and relatively awkward in Java and C++. Us	sers of either of those languages

generate-unique-name ((prefix STRIN	g) (<i>module</i> module)	[Function]
(environment environment))	: STRING	

are more likely to want to call s-evaluate.

Generates a name based on *prefix* with a number appended that is not currently in use in module. In a non-case-sensitive module, the returned name will be all upper case (This latter feature may change!)

get-arity	$((relation \ LOGIC-OBJECT))$): INTEGER	[Function]
Return	the arity of the relation re	elation.	

get-binary-proposition ((relation LOGIC-OBJECT) (arg1 OBJECT) [Function] (arg2 OBJECT) (module MODULE) (environment ENVIRONMENT)) : PROPOSITION

Return a proposition such that (relation arg1 arg2) is true. The relation argument must be bound to a relation. One or both of the arg1 and arg2 arguments may be set to NULL, which is interpreted as a wildcard. If more than one proposition matches the input criteria, the selection is arbitrary. This procedure is normally applied to single-valued relations or functions.

get-binary-propositions ((relation LOGIC-OBJECT) (arg1 OBJECT) [Function] (arg2 OBJECT) (module MODULE) (environment ENVIRONMENT)) : (PL-ITERATOR OF PROPOSITION)

Return propositions such that (relation arg1 arg2) is true. The relation argument must be bound to a relation. One or both of the arg1 and arg2 arguments may be set to NULL, which is interpreted as a wildcard.

get-child-modules ((module MODULE)) : (PL-ITERATOR OF MODULE) [Function] Return the modules that are immediate children of module.

get-column-count ((<i>obj</i> OBJECT)) : INTEGER	[Function]
Return the number of columns in obj , which must be of type proposition,	skolem, cons,
vector or PL-iterator. For a proposition, the number includes both the p	predicate and
arguments. For the PL-iterator case, the number of columns is for the cu	rent value of
the iterator. For the skolem case, if the skolem is a function term, the c	olumn count
of its defining proposition will be returned, otherwise it is treated as a n	non-sequence
object.	

For a null item, the column count is zero. For non sequence objects, the column count is one.

<pre>get-concept ((name STRING) (module MODULE)</pre>	
<pre>get-concept-instance-matching-value ((concept LOGIC-OBJECT)</pre>	[Function] lue for the
get-concept-instances ((concept LOGIC-OBJECT) (module MODULE) (environment ENVIRONMENT)) : PL-ITERATOR Return instances of the concept concept. Include instances of subconcepts Depending on concept, the return values could be (wrapped) literals.	[Function] of <i>concept</i> .
<pre>get-concept-instances-matching-value ((concept LOGIC-OBJECT)</pre>	[Function] <i>lue</i> for the
get-current-module ((environment ENVIRONMENT)) : MODULE Return the currently set module	[Function]
get-direct-concept-instances ((concept LOGIC-OBJECT) (module MODULE) (environment ENVIRONMENT)) : PL-ITERATOR Return instances of concept concept. Exclude instances of subconcepts of Depending on concept, the return values could be (wrapped) literals.	[Function] of <i>concept</i> .
get-direct-subrelations ((relation LOGIC-OBJECT) (module MODULE) (environment ENVIRONMENT)) : (PL-ITERATOR LOGIC-OBJECT) Return relations that directly specialize relation. Non-reflexive.	[Function] OF
<pre>get-direct-superrelations ((relation LOGIC-OBJECT) (module MODULE) (environment ENVIRONMENT)) : (PL-ITERATOR LOGIC-OBJECT) Return relations that directly generalize relation. Non-reflexive.</pre>	[Function] OF
<pre>get-direct-types ((object LOGIC-OBJECT) (module MODULE)</pre>	[Function]
get-domain ((relation LOGIC-OBJECT)) : LOGIC-OBJECT Return the type (a concept) for the first argument to the binary relation .	[Function] relation.
get-enumerated-collection-members ((collection OBJECT) (module MODULE) (environment ENVIRONMENT)) : CONS Returns the members of an enumerated collection. This works on all type tion, i.e., sets and lists	[Function] s of collec-

get-	home-module ((<i>object</i> LOGIC-OBJECT)) : MODULE Return the module in which <i>object</i> was created.	[Function]
get-	-inferred-binary-proposition-values ((relation LOGIC-OBJECT) (arg OBJECT) (module MODULE) (environment ENVIRONMENT)) : PL-ITERATOR Return all values v such that (relation arg v) has been asserted or can be i	[Function] nferred via
	a general PowerLoom retrieve. Both relation and arg have to be non-N	
get-	module ((name string) (environment ENVIRONMENT)) : MODULE Return a module named name or NULL if no such module exists.	[Function]
get-	modules ((<i>kb-modules-only?</i> boolean)) : (pl-iterator of module)	[Function]
	Return all modules currently loaded into PowerLoom. If <i>kb-modules-only</i> then Stella modules that are used only for program code are not included	
get-	name $((obj \text{ OBJECT}))$: STRING Return the fully qualified name of obj , if it has one. Otherwise return nu	[Function]
get-	-nth-domain ((<i>relation</i> LOGIC-OBJECT) (<i>n</i> INTEGER)) : LOGIC-OBJECT	[Function]
	Return the type (a concept) for the the nth argument of the relation <i>relati</i> ing starts at zero. NOTE: if there are multiple nth-domain propositions for this arbitrarily returns one of them; it does not look for the most specific might have to be created).	or relation,
get-	enth-float ((sequence OBJECT) (n INTEGER) (module MODULE) (environment ENVIRONMENT)) : FLOAT Return the floating point value in the nth column of sequence. Countin zero. sequence must be of type proposition, cons, vector or PL-iterato column number returns a proposition's relational predicate. For the PL-ite the the current value pointed to by the iterator is used. If this is not a float value, then an exception will be thrown.	or. A zero erator case, ating point
	As a special case, a column number of zero will also return the floating point sequence itself if it is not one of the types enumerated above. This allows get-nth-float on PL-iterators with only a single return variable. If sequence be turned into a floating point value, an exception will be thrown.	the use of
get-	 •nth-integer ((sequence OBJECT) (n INTEGER) (module MODULE) (environment ENVIRONMENT)) : INTEGER Return an integer representation of the value in the nth column of sequence starts at zero. Unless n is zero, sequence must be of type proposition, cons PL-iterator. A zero column number returns a proposition's relational pre- the PL-iterator case, the the current value pointed to by the iterator is used. 	s, vector or dicate. For

As a special case, a column number of zero will also return the integer value of *sequence* itself if it is not one of the types enumerated above. This allows the use of **get-nth-integer** on PL-iterators with only a single return variable. If *sequence* cannot be turned into an integer, an exception will be thrown.

is not an integer value, then an exception will be thrown.

get-nth-logic-object ((sequence OBJECT) (n INTEGER) [Function] (module MODULE) (environment ENVIRONMENT)) : LOGIC-OBJECT

Return a logic object representation of the value in the nth column of sequence. Counting starts at zero. Unless n is zero, sequence must be of type proposition, cons, vector or PL-iterator. A zero column number returns a proposition's relational predicate. For the PL-iterator case, the the current value pointed to by the iterator is used. A zero column number returns the proposition's relational predicate. If the return value is not a LOGIC-OBJECT, an exception is thrown.

As a special case, a column number of zero will also return *sequence* itself if it is not one of the types enumerated above. This is done to allow the use of get-nth-value on PL-iterators with only a single return variable. If *sequence* is not a LOGIC-OBJECT, an exception is thrown.

get-nth-string ((sequence OBJECT) (n INTEGER) (module MODULE) [Function] (environment ENVIRONMENT)) : STRING

Return a string representation of the value in the nth column of sequence. Counting starts at zero. Unless *n* is zero, sequence must be of type proposition, cons, vector or PL-iterator. A zero column number returns a proposition's relational predicate. For the PL-iterator case, the the current value pointed to by the iterator is used. This will always succeed, even if the nth value is not a string object. In that case, a string representation will be returned.

As a special case, a column number of zero will also return *sequence* itself as a string if it is not one of the types enumerated above. This is done to allow the use of **get-nth-string** on PL-iterators with only a single return variable.

get-nth-value ((sequence OBJECT) (n INTEGER) (module MODULE) [Function] (environment ENVIRONMENT)) : OBJECT

Return the value in the **nth** column of sequence. Counting starts at zero. Unless n is zero, sequence must be of type proposition, skolem, cons, vector or PL-iterator. A zero column number returns a proposition's relational predicate. For the PL-iterator case, the number of columns is for the current value of the iterator. For the skolem case, if the skolem is a function term, the nth value of its defining proposition will be returned, otherwise it is treated as a non-sequence object.

As a special case, a column number of zero will also return *sequence* itself if it is not one of the types enumerated above. This is done to allow the use of get-nth-value on PL-iterators with only a single return variable.

- get-operator ((name STRING)) : SYMBOL [Function] Returns the logical operator object (a Stella SYMBOL) for name. If no such operator exists then a no-such-object exception is thrown.
- get-object ((name string) (module MODULE) [Function] (environment ENVIRONMENT)) : OBJECT

Look for an object named *name* that is local to or visible from the module *module*. *name* is not taken literally but will be parsed first with the PowerLoom symbol reader and, hence, can contain escape characters, module prefixes, etc.

get-parent-modules ((module MODULE)) : (PL-ITERATOR OF MODULE) [Function] Return the modules that are immediate parents of module.

get-predicate ((prop PROPOSITION)) : LOGIC-OBJECT Return the concept or relation predicate for the proposition prop.	[Function]
get-proper-subrelations ((relation LOGIC-OBJECT) (module MODULE) (environment ENVIRONMENT)) : (PL-ITERATOR LOGIC-OBJECT) Return relations that specialize relation. Non-reflexive.	[Function] OF
get-proper-superrelations ((relation LOGIC-OBJECT) (module MODULE) (environment ENVIRONMENT)) : (PL-ITERATOR LOGIC-OBJECT) Return relations that generalize relation. Non-reflexive.	[Function] OF
get-proposition ((relation-and-arguments OBJECT) (module MODULE) (environment ENVIRONMENT)) : PROPOSITION Return a proposition matching relation-and-arguments that has been asse ferred by forward chaining). relation-and-arguments is a sequence contain and nulls. The first argument must be the name of a relation. A null value a wild card. If more than one proposition matches the input criteria, the among satisficing propositions is arbitrary. This procedure is normally single-valued relations or functions.	ing objects ue acts like ne selection
<pre>get-propositions ((relation-and-arguments OBJECT) (module MODULE) (environment ENVIRONMENT)) : (PL-ITERATOR PROPOSITION) Return propositions matching relation-and-arguments that have been asse ferred by forward chaining). relation-and-arguments is a sequence contain and nulls. The first argument must be the name of a relation. A null value a wild card.</pre>	rted (or in- ing objects
<pre>get-propositions-in-module ((module MODULE)</pre>	[Function] ale (but are
<pre>get-propositions-of ((object LOGIC-OBJECT) (module MODULE)</pre>	[Function] are TRUE
get-range ((relation LOGIC-OBJECT)) : LOGIC-OBJECT Return the type (a concept) for fillers of the binary relation relation.	[Function]
<pre>get-relation ((name STRING) (module MODULE)</pre>	

-	celation-extension ((relation LOGIC-OBJECT) (module MODULE) (environment ENVIRONMENT)) : (PL-ITERATOR OF PROPOSITION) Return propositions that satisfy relation. Include propositions that satisfy tions of relation.	[Function] fy subrela-
-	cules ((relation LOGIC-OBJECT) (module MODULE) (environment ENVIRONMENT)) : (PL-ITERATOR OF PROPOSITION) Return rules attached to the concept/relation relation in either antecedem quent position.	[Function] t or conse-
•	cypes ((<i>object</i> LOGIC-OBJECT) (<i>module</i> MODULE) (<i>environment</i> ENVIRONMENT)) : (PL-ITERATOR OF LOGIC-OBJECT) Return all named concepts that <i>object</i> belongs to.	[Function]
	Talize () : Initialize the PowerLoom logic system. This function needs to be called by cations before using PowerLoom. If it is called more than once, every cal first one is a no-op.	
	((object OBJECT) (concept LOGIC-OBJECT) (module MODULE) (environment ENVIRONMENT)) : BOOLEAN Deprecated - use is-instance instead.	[Function]
	efault $((tv \text{ TRUTH-VALUE}))$: BOOLEAN Tests whether tv is a default truth value.	[Function]
	numerated-collection $((obj \text{ OBJECT}))$: BOOLEAN Test whether obj is an enumerated collection. This subsumes both sets an	[Function] d lists.
	numerated-list ((<i>obj</i> OBJECT)) : BOOLEAN Test whether <i>obj</i> is an enumerated list	[Function]
	numerated-set $((obj \text{ OBJECT}))$: BOOLEAN Test whether obj is an enumerated set.	[Function]
	alse $((tv \text{ TRUTH-VALUE}))$: BOOLEAN Tests whether tv is a false truth value. It can be false either absolutely or \mathbb{R}	[Function] by default.
	Loat ((<i>obj</i> OBJECT)) : BOOLEAN Test whether <i>obj</i> is of type FLOAT (double)	[Function]
	Consistent ((tv TRUTH-VALUE)) : BOOLEAN Tests whether tv is an inconsistent truth value.	[Function]
	nteger ((<i>obj</i> OBJECT)) : BOOLEAN Test whether <i>obj</i> is of type INTEGER	[Function]
	pgic-object ((<i>obj</i> OBJECT)) : BOOLEAN Test whether <i>obj</i> is of type LOGIC-OBJECT	[Function]

<pre>is-number ((obj OBJECT)) : BOOLEAN [Function] Test whether obj is of type NUMBER. This can be either an integer or a floating point number. One key characteristic is that object-to-integer and object-to-float will both work on it.</pre>
is-strict ((<i>tv</i> TRUTH-VALUE)) : BOOLEAN [Function] Tests whether <i>tv</i> is a strict (non-default) truth value.
is-string ((obj OBJECT)) : BOOLEAN [Function] Test whether obj is of type STRING
is-subrelation ((sub LOGIC-OBJECT) (super LOGIC-OBJECT) [Function] (module MODULE) (environment ENVIRONMENT)) : BOOLEAN Return TRUE if sub is a subconcept/subrelation of super.
is-true ((tv TRUTH-VALUE)) : BOOLEAN [Function] Tests whether tv is a true truth value. It can be true either absolutely or by default.
<pre>is-true-binary-proposition ((relation LOGIC-OBJECT) (arg OBJECT) [Function]</pre>
<pre>is-true-proposition ((proposition PROPOSITION) (module MODULE) [Function]</pre>
<pre>is-true-unary-proposition ((relation LOGIC-OBJECT) (arg OBJECT) [Function] (module MODULE) (environment ENVIRONMENT)) : BOOLEAN Return TRUE if the proposition (relation arg) has been asserted (or inferred by forward chaining).</pre>
is-unknown ((<i>tv</i> TRUTH-VALUE)) : BOOLEAN [Function] Tests whether <i>tv</i> is an unknown truth value.
iterator-to-pl-iterator ((self ITERATOR)) : PL-ITERATOR [Function] Convert an arbitrary STELLA iterator into an API iterator. This will first exhaust self and then create an API iterator that will iterate over the previously generated values.
length (self) : INTEGER [Method on PL-ITERATOR] Number of items remaining in self. Non destructive.
list-to-pl-iterator ((self LIST)) : PL-ITERATOR[Function]Convert a STELLA list into an API iterator.
<pre>load ((filename STRING) (environment ENVIRONMENT)) : [Function] Read logic commands from the file named filename and evaluate them. See load command help for more information.</pre>

load-stream ((stream INPUT-STREAM) (environment ENVIRONMENT)) : [Function]
Read logic commands from the STELLA stream stream and evaluate them. See load
command help for more information.

- next? (self) : BOOLEAN [Method on PL-ITERATOR]
 Advance the PL-Iterator self and return true if more elements are available, false
 otherwise.
- **object-to-float** ((self OBJECT)) : FLOAT [Function] Coerce self to a float, or throw a Stella Exception if the coersion is not feasible.
- **object-to-integer** ((self OBJECT)) : INTEGER [Function] Coerce self to an integer, or throw a Stella Exception if the coersion is not feasible. Floating point values will be coerced by rounding.
- object-to-parsable-string ((self OBJECT)) : STRING [Function]
 Return a string representing a printed representation of the object self. Like
 object-to-string, but puts escaped double quotes around strings.

object-to-string ((self OBJECT)) : STRING [Function] Return a printed representation of the term self as a string.

- print-rules ((relation OBJECT)) : Print the list of true rules associated with relation.
- reset-powerloom () : [Function] Reset PowerLoom to its initial state. CAUTION: This will destroy all loaded knowledge bases and might break other loaded STELLA systems if they do reference PowerLoom symbols in their code.
- retract ((proposition PARSE-TREE)) : OBJECT [N-Command] Retract the truth of proposition. Return the retracted proposition object. KIF example: "(retract (happy Fred))" retracts that Fred is happy. Note that for this assertion to succeed, the relation happy must already be defined. If the constant Fred has not yet been created, it is automatically created as a side-effect of calling retract.
- retract-binary-proposition ((relation LOGIC-OBJECT) (arg OBJECT) [Function] (value OBJECT) (module MODULE) (environment ENVIRONMENT)) : PROPOSITION

Retract that the proposition (*relation arg value*) is TRUE in *module*. Return the asserted proposition.

[N-Command]

retract-nary-proposition ((relation-and-arguments OBJECT) [Function] (module MODULE) (environment ENVIRONMENT)) : PROPOSITION Retract the proposition that arguments satisfies the relation relation.

retract-proposition ((proposition PROPOSITION) (module MODULE) [Function] (environment ENVIRONMENT)) : PROPOSITION

Retract the truth of the proposition *proposition* in *module*. Return the retracted proposition.

retract-unary-proposition ((relation LOGIC-OBJECT) (arg OBJECT) [Function] (module MODULE) (environment ENVIRONMENT)) : PROPOSITION

Retract that the proposition (relation arg) is TRUE in module. Return the asserted proposition.

retrieve ((query CONS) (module MODULE)

[Function]

(environment ENVIRONMENT)) : PL-ITERATOR

Returns an iterator of variable bindings that when substituted for the open variables in query satisfy the query proposition. The query is run in *module* and relative to *environment.* query has the same syntax as the PowerLoom **retrieve** command (which see) but with the **retrieve** operator omitted. For example, here are some legal query arguments:

((happy ?x))
(10 (happy ?x))
(all (happy ?x))
(all ?x (happy ?x))
(10 (happy ?x) :inference-level :assertion)
(10 (happy ?x) :inference-level :assertion :timeout 1.0)

If there is only a single output variable (as in all the examples above) each element generated by the returned iterator will be a binding for that variable - unless, the output variable was declared with a surrounding pair of parentheses. For example:

(all (?x) (happy ?x))

In that case, the generated elements will be one-element lists. If there are multiple output variables, each element generated by the returned iterator will be a list of variable bindings that can be accessed using the various get-nth-... functions. The list of output variables does not need to be declared in which case they are taken to be the open variables in the query proposition in the order in which they were encountered. If order does matter or should be different from its default, it can be forced by declaring the set of output variables.

```
run-forward-rules ((module OBJECT) (local? BOOLEAN) [Function]
(force? BOOLEAN)) :
```

Run forward inference rules in module *module* which defaults to the current module. See **run-forward-rules** command for more information.

s-ask ((query string) (module-name string)

[Function]

(environment ENVIRONMENT)) : TRUTH-VALUE

Returns a truth value for query in module module-name and environment. query has the same syntax as the PowerLoom **ask** command (which see) but with the **ask** operator omitted. Different from the PLI ask function, s-ask does not expect a top-level pair of parentheses. For example, here are some legal query arguments:

```
"(happy Fred)"
"(happy Fred) :inference-level :assertion"
"(happy Fred) :inference-level :assertion :timeout 1.0"
```

Names in query will be interpreted relative to module *module-name*. A null *module-name* or the empty string refers to the current module. If no module can be found with the name *module-name*, then a STELLA no-such-context-exception is thrown. The returned truth value represents the logical truth of the queried sentence as determined by PowerLoom. It can be be tested via the functions is-true, is-false and is-unknown (which see).

s-assert-proposition ((sentence STRING) (module-name STRING) [Function] (environment ENVIRONMENT)) : (PL-ITERATOR OF PROPOSITION)

Assert that the logical sentence sentence is true in the module named *module-name*. A module name of **null** or the empty string refers to the current module. If no module can be found with the name *module-name*, then a Stella no-such-context-exception is thrown.

Return an iterator of the propositions resulting from sentence.

s-change-module ((name STRING) (environment ENVIRONMENT)) : [Function] MODULE

Set the current module to the module named *name*. The return value is the module named *name* unless *name* is null or the empty string. In that case, the current module is returned. If no module named *name* exists, a Stella no-such-context-exception is thrown.

s-clear-module ((name STRING) (environment ENVIRONMENT)) : [Function] MODULE

Destroy the contents of the module named *name*, as well as the contents of all of its children, recursively. If no module named *name* exists, a Stella no-such-context-exception is thrown.

```
s-conceive ((sentence STRING) (module-name STRING) [Function]
```

(environment ENVIRONMENT)) : (PL-ITERATOR OF PROPOSITION)

Create one or more proposition objects from the sentence *sentence* in the module named *module-name*. Return an iterator of the propositions. If any of the new propositions has the same structure as an already existing proposition, an automatic check for duplicates will return the pre-existing proposition. Multiple propositions may be returned for a single sentence because of normalization of equivalences, conjunctions, etc.

A module name of null or the empty string refers to the current module. If no module can be found with the name *module-name*, then a Stella No-Such-Context-Exception is thrown.

Signals a Proposition-Error if PowerLoom could not conceive sentence.

s-create-concept ((name STRING) (parent-name STRING) [Function]

(module-name STRING) (environment ENVIRONMENT)) : LOGIC-OBJECT Create a concept named name in the designated module, with with the concept named parent-name as superconcept (which can be left undefined). Additional superconcepts can be added via assertions of the subset-of relation. Note that a specified parent concept needs to be created separately.

A module name of null or the empty string refers to the current module. If no module can be found with the name *module-name*, then a Stella no-such-context-exception is thrown.

Note that because names in modules that are not case-sensitive are canonicalized, the name of the returned object may not match *name* exactly.

s-create-function ((name STRING) (arity INTEGER)

[Function]

(module-name STRING) (environment ENVIRONMENT)) : LOGIC-OBJECT Create a function named name with arity arity in the designated module. Domain and range information can be added via assertions of domain, nth-domain and range relations.

A module name of **null** or the empty string refers to the current module. If no module can be found with the name *module-name*, then a Stella no-such-context-exception is thrown.

Note that because names in modules that are not case-sensitive are canonicalized, the name of the returned object may not match *name* exactly.

s-create-object ((name STRING) (concept-name STRING) [Function] (module-name STRING) (environment ENVIRONMENT)) : LOGIC-OBJECT

Create an object named name of type concept-name in the designated module. Both name and concept-name can be null strings. If name is a null string then an object will be created with a new, non-conflicting name based on concept-name, or systemgenerated if no concept name specified. If concept-name is the null string, then the object will be of type THING.

A module name of null or the empty string refers to the current module. If no module can be found with the name *module-name*, then a Stella no-such-context-exception is thrown.

Note that because names in modules that are not case-sensitive are canonicalized, the name of the returned object may not match *name* exactly.

Return the object.

```
s-create-module ((name STRING) (parent-name STRING) [Function]
```

(case-sensitive? BOOLEAN) (environment ENVIRONMENT)) : MODULE Creates a new module name as a child of parent-name. The flag case-sensitive? controls whether names read in this module will be case sensitive or not.

s-create-relation ((name STRING) (arity INTEGER) [Function]

(module-name STRING) (environment ENVIRONMENT)) : LOGIC-OBJECT Create a relation named name with arity arity in the designated module. Domain and range information can be added via assertions of nth-domain (or domain and range) relations. A module name of null or the empty string refers to the current module. If no module can be found with the name *module-name*, then a Stella no-such-context-exception is thrown.

Note that because names in modules that are not case-sensitive are canonicalized, the name of the returned object may not match *name* exactly.

s-destroy-object ((object-name string) (module-name string) [Function] (environment ENVIRONMENT)) :

Delete the object named *object-name*, retracting all facts attached to it.

A module name of null or the empty string refers to the current module. If no module can be found with the name *module-name*, then a Stella no-such-context-exception is thrown.

```
s-evaluate ((command STRING) (module-name STRING) [Function]
(environment ENVIRONMENT)) : OBJECT
```

Evaluate the command represented by the string *command* within module and return the result. Currently, only the evaluation of (possibly nested) commands and global variables is supported.

A module name of null or the empty string refers to the current module. If no module can be found with the name *module-name*, then a Stella no-such-context-exception is thrown.

```
s-get-arity ((relation-name STRING) (module-name STRING) [Function]
(environment ENVIRONMENT)) : INTEGER
```

Return the arity of the relation named relation-name.

A module name of null or the empty string refers to the current module. If no module can be found with the name *module-name*, then a Stella no-such-context-exception is thrown.

```
s-get-child-modules ((name STRING) (environment ENVIRONMENT)) [Function]
: (PL-ITERATOR OF MODULE)
```

Return the modules that are immediate children of module *name*. If no module named *name* exists, a Stella no-such-context-exception is thrown.

```
s-get-concept ((name STRING) (module-name STRING) [Function]
(environment ENVIRONMENT)) : LOGIC-OBJECT
```

Return a class/concept named name that is local to or visible from the module *module-name*. A module name of null or the empty string refers to the current module. If no module can be found with the name *module-name*, then a Stella no-such-context-exception is thrown. *name* is not taken literally but will be parsed first (see get-object).

```
s-get-concept-instances ((concept-name STRING) [Function]
  (module-name STRING) (environment ENVIRONMENT)) : PL-ITERATOR
  Return instances of concept concept-name. Include instances of subconcepts of
  concept-name. Depending on concept-name, the return values could be (wrapped)
  literals.
```

A module name of null or the empty string refers to the current module. If no module can be found with the name *module-name*, then a Stella no-such-context-exception is thrown.

s-get-direct-concept-instances ((concept-name STRING) [Function]

(module-name STRING) (environment ENVIRONMENT)) : PL-ITERATOR Return instances of concept concept-name. Exclude instances of subconcepts of concept-name. Depending on concept-name, the return values could be (wrapped) literals.

A module name of null or the empty string refers to the current module. If no module can be found with the name *module-name*, then a Stella no-such-context-exception is thrown.

s-get-domain ((relation-name STRING) (module-name STRING) [Function] (environment ENVIRONMENT)) : LOGIC-OBJECT

Return the type (concept) for the first argument to the binary relation *relation-name*. A module name of **null** or the empty string refers to the current module. If no module can be found with the name *module-name*, then a Stella **no-such-context-exception** is thrown.

s-get-inferred-binary-proposition-values

[Function]

((relation-name string) (arg-name string) (module-name string) (environment environment)) : PL-ITERATOR

Return all values v such that (*relation-name arg-name* v) has been asserted or can be inferred via a general PowerLoom retrieve.

A module name of null or the empty string refers to the current module. If no module can be found with the name *module-name*, then a STELLA no-such-context-exception is thrown.

s-get-nth-domain ((relation-name STRING) (n INTEGER) [Function]

(module-name STRING) (environment ENVIRONMENT)) : LOGIC-OBJECT Return the type (a concept) for the nth argument of the relation named relation-name. Counting starts at zero.

A module name of **null** or the empty string refers to the current module. If no module can be found with the name *module-name*, then a Stella no-such-context-exception is thrown.

s-get-object ((name string) (module-name string) [Function] (environment ENVIRONMENT)) : OBJECT

Look for an object named name that is local to or visible from the module *module*name. A module name of **null** or the empty string refers to the current module.

name. A module name of null or the empty string refers to the current module. If no module can be found with the name *module-name*, then a STELLA no-suchcontext-exception is thrown. *name* is not taken literally but will be parsed first (see get-object).

s-get-parent-modules ((name STRING) (environment ENVIRONMENT)) [Function] : (PL-ITERATOR OF MODULE)

Return the modules that are immediate parents of module *name*. If no module named *name* exists, a Stella no-such-context-exception is thrown.

s-get-parent-modules ((name string) (environment ENVIRONMENT)) [Function]
: (PL-ITERATOR OF MODULE)

Return the modules that are immediate parents of module *name*. If no module named *name* exists, a Stella no-such-context-exception is thrown.

s-get-proposition ((relation-and-arguments STRING) [Function]

(module-name STRING) (environment ENVIRONMENT)) : PROPOSITION Return a proposition matching relation-and-arguments that has been asserted (or inferred by forward chaining). relation-and-arguments is a string that begins with a left parenthesis, followed by a relation name, one or more argument identifiers, and terminated by a right parenthesis. Each argument identifier can be the name of a logical constant, a literal reference such as a number, or the null identifier which acts like a wild card. If more than one proposition matches the input criteria, the selection among satisficing propositions is arbitrary. This procedure is normally applied to single-valued relations or functions.

A module name of null or the empty string refers to the current module. If no module with name *module-name* can be found, a STELLA no-such-context-exception is thrown.

s-get-propositions ((relation-and-arguments STRING) [Function]

(module-name string) (environment environment)) : (pl-iterator of proposition)

Return propositions matching *relation-and-arguments* that have been asserted (or inferred by forward chaining). *relation-and-arguments* is a string that begins with a left parenthesis, followed by a relation name, one or more argument identifiers, and terminated by a right parenthesis. Each argument identifier can be the name of a logical constant, a literal reference (e.g., a number), or the null identifier which acts like a wild card.

A module name of null or the empty string refers to the current module. If no module with name *module-name* can be found, a STELLA no-such-context-exception is thrown.

s-get-propositions-of ((object-name STRING)	[Function]
(module-name string) (environment ENVIRONMENT)) :	PL-ITERATOR OF
PROPOSITION)	

Return all propositions that have the object named *object-name* among their arguments, and that are TRUE in the scope of the module *module-name*. A module name of **null** or the empty string refers to the current module. If no module can be found with the name *module-name*, then a Stella no-such-context-exception is thrown.

s-get-range ((relation-name STRING) (module-name STRING) [Function] (environment ENVIRONMENT)) : LOGIC-OBJECT

Return the type (a concept) for fillers of the binary relation relation-name.

A module name of null or the empty string refers to the current module. If no module can be found with the name *module-name*, then a Stella no-such-context-exception is thrown.

s-get-relation ((name STRING) (module-name STRING) [Function] (environment ENVIRONMENT)) : LOGIC-OBJECT

Return a concept or relation named *name* that is local to or visible from the module *module-name*. A module name of **null** or the empty string refers to the current module. If no module can be found with the name *module-name*, then a Stella **no-such-context-exception** is thrown. *name* is not taken literally but will be parsed first (see get-object).

s-get-relation-extension ((relation-name STRING) [Function] (module-name STRING) (environment ENVIRONMENT)) : (PL-ITERATOR OF PROPOSITION)

Return propositions that satisfy the relation named *relation-name*. Include propositions that satisfy subrelations of the relation.

s-get-rules ((relation-name STRING) (module-name STRING) [Function] (environment ENVIRONMENT)) : (PL-ITERATOR OF PROPOSITION)

Return rules attached to the concept/relation named *relation-name* found in the module named *module-name*. A module name of **null** or the empty string refers to the current module. If no module can be found with the name *module-name*, then a Stella No-Such-Context-Exception is thrown.

s-is-true-proposition

Not yet implemented.

s-print-rules ((name STRING) (stream OUTPUT-STREAM) [Function] (module-name STRING) (environment ENVIRONMENT)):

Print rules attached to the concept/relation named *name*. A module name of **null** or the empty string refers to the current module. If no module can be found with the name *module-name*, then a Stella no-such-context-exception is thrown.

s-retract-proposition ((sentence STRING) (module-name STRING) [Function] (environment ENVIRONMENT)) : (PL-ITERATOR OF PROPOSITION)

Retract the truth of the logical sentence sentence in the module named *module-name*. A module name of **null** or the empty string refers to the current module. If no module can be found with the name *module-name*, then a Stella no-such-context-exception is thrown.

Return an iterator of the retracted propositions resulting from sentence.

s-retrieve ((query STRING) (module-name STRING) [Function]

(environment ENVIRONMENT)) : PL-ITERATOR

Returns an iterator of variable bindings that when substituted for the open variables in *query* satisfy the query proposition. The query is run in module and relative to *environment*. *query* has the same syntax as the PowerLoom retrieve command (which see) but with the retrieve operator omitted. Different from the PLI retrieve function, s-retrieve does not expect a top-level pair of parentheses. For example, here are some legal *query* arguments:

> "(happy ?x)" "10 (happy ?x)"

[???]

```
"all (happy ?x)"
"all ?x (happy ?x)"
"10 (happy ?x) :inference-level :assertion"
"10 (happy ?x) :inference-level :assertion :timeout 1.0"
```

If there is only a single output variable (as in all the examples above) each element generated by the returned iterator will be a binding for that variable - unless, the output variable was declared with a surrounding pair of parentheses. For example:

"all (?x) (happy ?x)"

In that case, the generated elements will be one-element lists. If there are multiple output variables, each element generated by the returned iterator will be a list of variable bindings that can be accessed using the various get-nth-... functions. The list of output variables does not need to be declared in which case they are taken to be the open variables in the query proposition in the order in which they were encountered. If order does matter or should be different from its default, it can be forced by declaring the set of output variables.

Names in query will be interpreted relative to module *module-name*. A null *module-name* or the empty string refers to the current module. If no module can be found with the name *module-name*, then a STELLA no-such-context-exception is thrown.

```
s-save-module ((module-name STRING) (filename STRING) [Function]
(ifexists STRING) (environment ENVIRONMENT)) :
```

Save the contents of the module *module-name* into a file named *filename*. If a file named *filename* already exists, then the action taken depends on the value of *ifexists*. Possible values are "ASK", "REPLACE", "WARN" and "ERROR":

REPLACE => Means overwrite without warning. WARN => Means overwrite with a warning. ERROR => Means don't overwrite, signal an error instead. ASK => Ask the user whether to overwrite or not. If not overwritten, an exception is thrown.

A module name of null or the empty string refers to the current module. If no module can be found with the name *module-name*, then a Stella no-such-context-exception is thrown.

save-module ((module MODULE) (filename STRING) (ifexists STRING) [Function] (environment ENVIRONMENT)) :

Save the contents of the module mod into a file named *filename*. If a file named *filename* already exists, then the action taken depends on the value of *ifexists*. Possible values are "ASK", "REPLACE", "WARN" and "ERROR":

REPLACE => Means overwrite without warning. WARN => Means overwrite with a warning. ERROR => Means don't overwrite, signal an error instead. ASK => Ask the user whether to overwrite or not. If not overwritten, an exception is thrown.

string-to-object ((string STRING) (type LOGIC-OBJECT) [Function]

(module module) (environment environment)) : OBJECT

Evaluate *string* with respect to *module* and *environment* and return the corresponding logical term. *type* is a concept used to assist the correct interpretation of *string*.

Currently type only has an effect on the interpretation of literal types.

6.2 Language Specific Interface

This section contains the description of the programming language specific aspects of using the PowerLoom API. Each section describes the naming conventions and namespace issues related to calling the API functions from that programming language.

6.2.1 Lisp API

This section tells how to call the API functions in PowerLoom's Common Lisp implementation from a Lisp program. The function names are identical to the Stella names in the PowerLoom API description See Chapter 6 [PowerLoom API], page 42. They are exported from the PLI package. Other Stella symbols and names are in the STELLA package, but currently none of the Stella symbols are exported!.

PowerLoom can be used from Allegro Common Lisp, CMU Common Lisp, LispWorks Common Lisp and Macintosh Common Lisp. It may be possible to use the system from other Common Lisp systems, but they have not been tested.

6.2.1.1 Common Lisp Initialization

Loading the Common Lisp version of PowerLoom will normally initialize the system as part of the loading process. The Common Lisp version can be loaded by loading the file load-powerloom.lisp from the top-level powerloom directory. This will make the system available for use.

6.2.1.2 Type Declarations

Stella is a typed language, and the Common Lisp translation uses the type information for Common Lisp type declarations. That means that values specified as being of type INTE-GER, STRING and FLOAT must have the correct type. In particular, integer values will not be coerced to floating point values by the code. The following native type assignments are made:

Stella	Common Lisp
======	=========
INTEGER	FIXNUM
FLOAT	DOUBLE-FLOAT
STRING	SIMPLE-STRING

For convenience, loading PowerLoom will set the default format for reading floating point numbers in Common Lisp to be double-float.

Stella CONS objects are implemented as native Lisp conses. Boolean values can take on the values stella::true or stella::false.

6.2.1.3 NULL values

One additional consequence of the strong typing of the language is that there are specialized NULL values for numeric and string parameters.

Stella Type	Null Value
=======	=========
INTEGER	stella::null-integer
FLOAT	<pre>stella::null-float</pre>
STRING	<pre>stella::null-string</pre>

6.2.1.4 Wrapped Literal Values

Literal values (integers, floats, strings, etc.) that are used in PowerLoom appear as wrapped values. The PowerLoom API functions object-to-... can be used to coerce the values into the appropriate return type.

<to be written: wrapping values>

6.2.1.5 Special Variables

All Stella special variables are implemented as Common Lisp special variables. Binding of the values can be used normally.

6.2.1.6 CLOS Objects versus Structs

PowerLoom can be translated in one of two ways for Common Lisp. One method uses CLOS objects as the basis for all Stella and PowerLoom objects. For faster execution, it is also possible to use a version in which Stella and PowerLoom objects are implemented using Common Lisp structs instead. This is controlled by the special variable cl-user::*loadcl-struct-stella?*. If this is set to cl:t, then the struct version will be loaded. This needs to be set before loading the load-powerloom.lisp file.

6.2.2 C++ API

<to be written>

6.2.3 Java API

This section tells how to call the API functions in PowerLoom's Java implementation from a Java program. The Java translation is written for Java version 1.2. All of the PowerLoom Interface functions appear as static methods of the class edu.isi.powerloom.PLI.

6.2.3.1 Initializing PowerLoom

PowerLoom needs to run initialization functions to set up its environment for proper operation when it starts up. The simplest method for initializing PowerLoom is to use the static method call:

PLI.initialize()

This must be called before using any PowerLoom features and before loading any PowerLoom knowledge bases. It may be called more than once without ill effect.

6.2.3.2 PowerLoom Java Conventions

PowerLoom's Java code is automatically generated by a translator from underlying Stella code. The character set for legal Stella names is larger than the character set for legal Java identifiers, so there is some mapping involved.

PowerLoom names are words separated by hyphen (-) characters. For Java, we have attempted to closely follow the Java conventions:

• Class names begin with a capital letter and each word is capitalized. The hyphens from the PowerLoom names are removed. Example:

string-wrapper => StringWrapper

Exceptions are made for class names that would otherwise conflict with normal Java Classes. In that case, the prefix "Stella_" is added to each class name. At the moment this applies only to the following exceptions:

object => Stella_Object
class => Stella_Class

• Method and Function names begin with a lower case letter but each subsequent word is capitalized. The hyphens from PowerLoom names are removed. Example:

wrapper-value => wrapperValue

• Storage slots are implemented as Java fields. The names begin with a lower case letter but each subsequent word is capitalized. The hyphens from PowerLoom names are removed. Example:

dynamic-slots => dynamicSlots

• Global and Special variable names are written in all uppercase. The hyphens from PowerLoom are replaced by underscore (_) characters. By convention, special variables are written in PowerLoom with surrounding asterisk (*) characters. The asterisks are replaced by dollar signs (\$). Example:

html-quoted-characters => \$HTML_QUOTED_CHARACTERS\$

The most common non-alphanumeric characters are mapped as follows. A full set of mappings is in section 6.2.3.7 [Java Character Mapping], page 67.

?	=>	Р	(for Predicate)
!	=>	Х	(eXclamation)
\$	=>	В	(Buck)
%	=>	R	(peRcent)
&	=>	А	(Ampersand)
*	=>	\$	Special variable marker.

The character mappings use uppercase characters if the basic identifier uses mixed or lower case. The mappings use lowercase characters if the basic identifier uses upper case.

Stella modules are mapped to Java packages. The basic system distribution includes the following package hierarchy:

```
edu
isi
stella
javalib
powerloom
logic
pl_kernel_kb
loom_api
```

Basic system functionality and data structures such as Cons and List objects are defined in stella. PowerLoom's logic (concepts, relations, rules, etc.) are defined in the logic package. There is a set of interface functions in the PLI class in the powerloom package. They are described in their own section below.

We recommend the following import statements in Java files that use PowerLoom:

```
import edu.isi.stella.*;
```

```
import edu.isi.stella.javalib.*;
import edu.isi.powerloom.PLI;
import edu.isi.powerloom.logic.*;
```

Functions (in Java terms, static Methods) are translated as static methods on the class of their first argument (as long as that argument is not a primitive type and is in the same Stella module). Functions which take no arguments, those whose first argument is a primitive type, and those whose first argument is a class not defined in the same module are all placed into a class with the same name as the Stella module in which it appers. It will be in the package corresponding to that Stella module. Java constructors should not be called directly. Instead, there will be a static method new<ClassName> (with the class name in mixed case!) that should be used instead.

Most of the functions of interest will be in the edu.isi.stella.Stella, edu.isi.powerloom.PLI or edu.isi.powerloom.logic.Logic classes.

Methods typically refer to their first argument as "self".

Methods which return more than one return value will take a final argument which is an array of Stella_Object, which will be used to return the additional arguments.

Primitive types in Stella have the following mapping in Java:

Stella	Java
======	====
INTEGER	int
FLOAT	double
NUMBER	double
CHARACTER	char
BOOLEAN	boolean
STRING	String
MUTABLE-STRING	StringBuffer

NATIVE-OUTPUT-STREAM	java.io.PrintStream	
NATIVE-INPUT-STREAM	java.io.PushbackInputStream	(May change!!!)

Inside Stella/PowerLoom objects and collections, primitive types are wrapped using Stella wrappers instead of Java's primitive classes. So integers will be wrapped as edu.isi.stella.IntegerWrapper rather than java.lang.Integer. Wrappers have a field called wrapperValue which accesses the internal value. Example of use:

```
import edu.isi.stella.*;
import edu.isi.stella.javalib.*;
...
IntegerWrapper iWrap = IntegerWrapper.wrapInteger(42);
...
int answer = iWrap.wrapperValue;
...
```

6.2.3.3 Using the PLI Class

To make interoperability between PowerLoom and Java a little simpler, we are providing a (PowerLoom Interface class named PLI which handles synchronization issues, setting and restoring the reasoning context, and the a more convenient use of some Java-native objects

rather than Stella objects. Generally that means that strings are used for PowerLoom expressions and return values rather than Stella **Cons** objects.

Details about the methods can be found in the section Chapter 6 [PowerLoom API], page 42. The names of functions in that section will need to be converted to their Java equivalents using the conventions described in Section 6.2.3.2 [PowerLoom Java Conventions], page 62. We also provide javadoc documentation for the edu.isi.powerloom.PLI class. We recommend using this method for accessing PowerLoom functionality. We expect to expand the range of PowerLoom interface functions that have an analog in the PLI class over time.

6.2.3.4 Using Stella Objects

Stella objects can also be used directly. The most common ones used by PowerLoom users are Module and LogicObject. Other potentially useful Stella objects are Cons, Symbol, Keyword and List. Except for LogicObject, these are in the edu.isi.stella package. LogicObject is in the edu.isi.powerloom.logic package.

If one wishes to construct Cons objects (for example to create objects to pass to interface functions, one would begin by building items up using Stella_Object.cons static method, which takes a stella object and a cons. The empty cons is kept in the edu.isi.stella.Stella.NIL static variable. Another way to create stella objects is to use edu.isi.stella.Stella.unstringify static method. This method takes a string representation of a stella object and returns the object. If passed a list, an object of type Cons will be returned.

As an alternative, one can also convert one and two dimensional arrays of Stella_Object into Cons objects using the overloaded function edu.isi.stella.javalib.arrayToCons. These functions will return Cons objects constructed from the input arrays.

Keywords and symbols are objects that are stored in global static variables. The variable names are all in upper case and are constructed by concatenating the tag SYM with the module name and the name of the symbol or concatenating the tag KWD with the name of the keyword. For example, the symbol BACKWARD in the logic module would be stored in

edu.isi.powerloom.logic.Logic.SYM_LOGIC_BACKWARD

whereas the keyword :ERROR in the stella module would be in

edu.isi.stella.Stella.KWD_ERROR

6.2.3.5 PowerLoom and Threads

The most important consideration when using PowerLoom in a threaded environment is that the core of PowerLoom must not execute in concurrently running threads. The PLI class takes care of this for interface functions that run through that class. Other PowerLoom functions that are called need to synchronize on a lock object

edu.isi.powerloom.logic.Logic.\$POWERLOOM_LOCK\$

for proper operation. This is not needed for setting Special Variables, since they are implemented on a per-thread basis. The most important special variable is the reasoning context. See Section 6.2.3.6 [Setting and Restoring Global Variable Values], page 66.

6.2.3.6 Setting and Restoring Global Variable Values

As noted above, special variables in Stella are implemented as static fields in a catchall class named the same as the Stella module. It will be in the java package corresponding to that Stella module. The values of Special variables are stored in Java objects of the type **StellaSpecialVariable**, a subclass of Java's **InheritableThreadLocal**. Any changes made to the values will not affect any other running threads. This means that the changes don't need to be synchronized. Note that global (as opposed to special) variables don't use these objects.

Numbers and boolean values are stored in special variables using the corresponding Java classes Integer, Double, Boolean, etc. The naming convention is to have all upper case letters with a dollar sign (\$) at the beginning and end of the name.

To temporarily change the value of one of these variables, users will need to be responsible for saving and restoring the old values. Use of the "try ... finally ..." construct is very useful for this, since it guarantees that the restore of values will be done. An example follows of how to safely change modules. Contexts should be changed using the functions, although other global variables can be changed by using the set method. Note that we use variables of type Object to hold the values, since that avoids the need to cast when extracting the current value, since the only operation we do with the current value is save it to restore it later.

```
import edu.isi.stella.*;
// CONTEXT CHANGE.
Object savedModule = Stella.$MODULE$.get();
Module newModule
   = Stella.getStellaModule(contextName, true);
if (newModule == null) { // Handle missing module
}
try {
  Module.changeCurrentModule(newModule)
  // Code that uses the newModule
} finally {
  Module.changeCurrentModule(savedModule);
}
// INTEGER VALUE CHANGE:
Object savedValue = Stella.$SAFETY$.get();
trv {
  Stella.$SAFETY$.set(new Integer(3));
  // Code that uses the newModule
} finally {
  Stella.$SAFETY$.set(savedValue);
}
```

```
// BOOLEAN VALUE CHANGE:
Object savedValue = Stella.$PRINTREADABLY$.get();
try {
   Stella.$PRINTREADABLY$.set(Boolean.TRUE);
   // Code that uses the newModule
} finally {
   Stella.$PRINTREADABLY$.set(savedValue);
}
```

The need to change the module using this type of code can be largely avoided by using the functions in the PLI interface package. They take a module argument and can handle the binding and restoration of the module value themselves.

6.2.3.7 Java Character Mapping

The full Stella to Java character mapping is the following. The character mappings use uppercase characters if the basic identifier uses mixed or lower case. The mappings use lowercase characters if the basic identifier uses upper case.

Stell	a J	ava	Mnemonic
=====	= =	===	=======
!	=>	Х	(eXclamation)
"	=>	-	
#	=>	Н	(Hash)
\$	=>	В	(Buck)
%	=>	R	(peRcent)
&	=>	А	(Ampersand)
,	=>	Q	(Quote)
(=>	_	
)	=>	-	
*	=>	\$	
+	=>	I	(Increase)
,	=>	-	
-	=>	-	
	=>	D	(Dot)
/	=>	S	(Slash)
:	=>	С	(Colon)
;	=>	-	
<	=>	L	(Less than)
=	=>	Е	(Equal)
>	=>	G	(Greater than)
?	=>	Р	(Predicate)
Q	=>	М	(Monkey tail)
Γ	=>	J	(Arbitrary (array index?))
Λ.	=>	-	
]	=>	K	(Arbitrary (array index?)
^	=>	U	(Up arrow)

```
{
         =>
             Y
                     (Arbitrary (adjacent free letter))
     =>
             V
                     (Vertical bar)
     }
                     (Arbitrary (adjacent free letter))
         =>
             Ζ
             Т
                     (Tilde)
         =>
<space>
         => _
```

6.2.3.8 Stella Exceptions in Java

Stella exceptions are implemented as a subtype of java.lang.Exception (actually RunTimeException) and may be caught normally. All Stella Exceptions belong to the edu.isi.stella.StellaException class or one of its subclasses. The more specific PowerLoom exceptions belong to the edu.isi.powerloom.logic.LogicException class or one of its subclasses.

Exceptions thrown during I/O operations will not use the standard Java exceptions. Instead, they will descend from edu.isi.stella.InputOutputException. The most useful descendents are edu.isi.stella.NoSuchFileException and edu.isi.stella.EndOfFileException.

6.2.3.9 Iteration in Java

Iteration in Stella (and by extension) PowerLoom is organized a little bit differently than in Java. You can either use the Stella iterators directly, or else use one of the wrapper classes described in the section Section 6.2.3.10 [Utility Classes for Java], page 69. It will present a more familiar Java interface. Since the iteration models are a bit different, it would be unwise to mix accesses between the iteration models.

Stella iterators do not compute any values until the next? method (in Java: nextP) is called. This method will try to compute the next value of the iterator and it will return a boolean value which is true if more values are present. Each time it is called, the iteration advances. Values can be read out of the value field of the iterator, which will have type Stella_Object. Some iterators will also have a key field which can be read.

The way one would normally use a Stella iterator is as follows, with possible casting of the value field:

```
Stella.Iterator iter = ...;
while (iter.nextP()) {
    processValue(iter.value);
}
```

The PLI class also contains a number of functions for simplifying the interaction with PlIterator objects that are returned by various API functions. These are the getNth... functions. They work on sequences and sequence-like objects such as Proposition and and the value slot of PlIterator objects. Note that they do not return sequential elements of the iterator, but rather elements of the implicit sequence that is the value of iterators that have more than one return variable. For convenience, they also work (with index = 0) on the value of PlIterator objects that have only a single return variable. For example:

// Get values of (object name age) in the iterator and then
// print out a message with the name and age (position 1 & 2).

6.2.3.10 Utility Classes for Java

To make interoperation of Stella and Java easier, there are several convenience classes for wrapping Stella iterators and having them behave like Java enumerations or iterators. These convenience classes are in the edu.isi.stella.javalib package:

ConsEnumeration.java	Enumeration class for Cons objects
ConsIterator.java	Iterator class for Cons objects
StellaEnumeration.java	Enumeration interface to Stella's Iterator
StellaIterator.java	Iterator interface to Stella's Iterator

All of the iterators and enumerators return objects that are actually of type Stella_Object, but the signature specifies java.lang.Object as required for compatibility with the standard Java signature. The Cons... classes take a Cons in their constructor. The Stella... classes take a edu.isi.stella.Iterator object in their constructor.

7 Built-In Relations

This chapter lists relations that come predefined in PowerLoom. They are defined in the module PL-KERNEL; users can access them by including or using the PL-KERNEL module within the declarations of their own modules.

* ((?x NUMBER) (?y NUMBER)) :-> (?z NUMBER) Function that multiplies two numbers.	[Function]
+ ((?x NUMBER) (?y NUMBER)) :-> (?z NUMBER) Function that adds two numbers.	[Function]
- ((?x NUMBER) (?y NUMBER)) :-> (?z NUMBER) Function that subtracts two numbers.	[Function]
/ ((?x NUMBER) (?y NUMBER)) :-> (?z NUMBER) Function that divides two numbers.	[Function]
< ((?x THING) (?y THING)) True if ?x < ?y.	[Relation]
=< ((?x THING) (?y THING)) True if ?x <= ?y.	[Relation]
> ((?x THING) (?y THING)) True if ?x > ?y.	[Relation]
>= ((?x THING) (?y THING)) True if ?x >= ?y.	[Relation]
ABSTRACT ((?r RELATION)) True if there are no direct assertions made to the relation ?r.	[Relation]
AGGREGATE ((?a AGGREGATE)) ?a is an aggregate	[Concept]
ANTISYMMETRIC ((?r RELATION)) A binary relation ?r is antisymmetric if whenever (?r ?x ?y) is true (?r ?y unless ?x equals ?y.	[Relation] (Relation] (Relation)
ARITY ((? r RELATION)) :-> (? $arity$ INTEGER) The number of arguments/domains of the relation ? r .	[Function]
ASSERTION-QUERY ((?prop PROPOSITION)) Query ?prop with :inference-level set to :assertion. Equivalent to (q :inference-level :assertion) but more efficient.	[Relation] uery ?prop
BACKTRACKING-QUERY ((?prop PROPOSITION)) Query ?prop with :inference-level set to :backtracking. Equivalent to (q :inference-level :backtracking) but more efficient.	[Relation] uery ?prop

BINARY-RELATION ((?r RELATION))

The class of binary relations.

BOUND-VARIABLES ((?arguments THING))

True if all arguments are bound. The bound-variables predicate is used as a performance enhancer, to prevent other predicates from backchaining excessively while searching for bindings of certain of their arguments. Purists will shun the use of this predicate, but some rules are inherently inefficient without the addition of some kind of control logic. Because evaluation of the bound-variables predicate evaluation of predicates being guarded, using this predicate has the side-effect of locally disabling query optimization. (See collect-into-set for an example that uses bound-variables.

CARDINALITY ((?c set)) :-> (?card integer)

Function that returns the cardinality of a set.

CLOSED ((?c COLLECTION))

The collection ?c is closed if all of its members are known. Asserting that a relation is closed makes certain computations easier. For example, suppose that the relation happy is closed, implying that all things that are happy will be asserted as such. To prove (not (happy Fred)), PowerLoom can use a negation-as-failure proof strategy which returns TRUE if Fred cannot be proved to be happy. Also, if the relation children is closed, then a value for the expression (range-max-cardinality children Fred) can be inferred merely by counting the number of fillers of the children role on Fred.

COLLECT-INTO-ASCENDING-SET ((?c COLLECTION) (?sortby RELATION)) [Function] :-> (?orderedset LIST)

Collect elements of ?c into an ascending ?orderedSet where the position of each element is determined by the value computed for it by the ?sortBy relation. Ordering is done via sorting (as opposed to using a comparison relation) similar to the :sort-by option to the **retrieve** command. If ?sortBy is not single-valued, the position of an element is determined by its largest ?sortBy value. Note that, similar to other **collect-into-...** functions, ?c can be a named concept, a **setofall** or an enumerated collection, and ?sortBy can be a named relation or a **kappa**.

COLLECT-INTO-DESCENDING-SET ((?c COLLECTION)

(?sortby RELATION)) :-> (?orderedset LIST)

Collect elements of ?c into a descending ?orderedSet where the position of each element is determined by the value computed for it by the ?sortBy relation. Ordering is done via sorting (as opposed to using a comparison relation) similar to the :sort-by option to the **retrieve** command. If ?sortBy is not single-valued, the position of an element is determined by its largest ?sortBy value. Note that, similar to other **collect-into-...** functions, ?c can be a named concept, a **setofall** or an enumerated collection, and ?sortBy can be a named relation or a **kappa**.

COLLECT-INTO-LIST ((?c COLLECTION)) :-> (?l LIST) [Function]

Infer as many members of ?c as possible and collect them into a list ?l. This is similar to collect-into-set but collects members in the order they are encountered. If a

[Relation]

[Concept]

[Function]

[Function]

member is derived multiple times, all occurrences are kept. This is useful, for example, to collect and then sum up number-valued attributes of objects.

COLLECT-INTO-ORDERED-SET ((?c COLLECTION)) :-> (?l LIST) [Function] This is similar to collect-into-list, but if a member is derived multiple times, only the first occurrence is kept - hence, the name, even though ordered sets are represented as lists.

COLLECT-INTO-SET ((?c COLLECTION)) :-> (?l SET) [Function] Infer as many members of ?c as possible and collect them into a set ?l. For example, here is a rule used to compute bindings for the fillers predicate:

(<= (fillers ?r ?i ?members)
 (and (bound-variables ?r ?i)
 (collect-into-set (setofall ?v (holds ?r ?i ?v)) ?members)))</pre>

When ?r and ?i are bound, the term (setofall ?v (holds ?r ?i ?v)) evaluates to a unary relation satisfied for each filler of the relation in ?r applied to the instance in ?i. collect-into-set causes the extension of this (dynamically-defined) unary relation to be computed. Note the use of bound-variables to screen out unbound variables before they are passed to the setofall term.

[Class] COLLECTION : ABSTRACT-COLLECTION Not documented. [Class Parameter of] any-value : OBJECT Not documented. COLLECTIONOF ((?m THING)) :-> (?c COLLECTION) [Function] Abstract function existing to subsume SETOF and LISTOF. COMMENT ((?x THING) (?s STRING)) [Relation] ?s is a comment attached to ?x. Comments are a generalization of other annotations such as documentation and issue strings. COMMUTATIVE ((?r RELATION)) [Relation] A relation ?r is commutative if its truth value is invariant with any permutation of its arguments. CONCEPT ((?x RELATION)) [Concept] The class of reified unary relations. The Powerloom notion of concept corresponds to the object-oriented notion of **class**. From a logic standpoint, the notion of a concept is hard to distinguish from the notion of **unary relation**. The conceptual distinction is best illustrated in the domain of linguistics, where concepts are identified with collective nouns while unary relations are identified with adjectives. For example, Rock is a concept, while rocky is a unary relation. **CONCEPT-PROTOTYPE** ((?c CONCEPT)) :-> (?i THING) [Function]

Function that, given a concept, returns a prototypical instance that inherits all constraints that apply to any concept member, and has no additional constraints.

CONTEXT : THING Not documented.	[Class]
child-contexts : (LIST OF CONTEXT) Not documented.	[Slot of]
base-module : MODULE Not documented.	[Slot of]
all-super-contexts : (CONS OF CONTEXT) Not documented.	[Slot of]
context-number : INTEGER Not documented.	[Slot of]
OBJECT-CONTEXT ((?x THING)) :-> (?c CONTEXT) Retrieve the home context of ?x where it was first referenced or defined.	[Function]
COVERING ((?c COLLECTION) (?cover SET)) True if ?c is a subset of the union of all collections in the set disjoint-covering).	[Relation] ?cover (see
CUT ((?arguments THING)) Prolog-like CUT. Succeeds the first time and then fails. Side-effect: Loc query optimization.	[Relation] ally disables
<pre>DIRECT-SUBRELATION ((?r RELATION) (?sub RELATION)) True iff ?sub is a direct subrelation of ?r; written in set notation, ?sub < ' is no ?s such that ?sub < ?s < ?r. This relation will generate bindings for unbound argument.</pre>	
DIRECT-SUPERRELATION ((?r RELATION) (?super RELATION)) True iff ?super is a direct superrelation of ?r; in set notation, ?super > ? is no ?s such that ?super > ?s > ?r. This relation will generate bindings one unbound argument.	
DISJOINT ((? $c1$ COLLECTION) (? $c2$ COLLECTION)) True if the intersection of ? $c1$ and ? $c2$ is empty.	[Relation]
DISJOINT-COVERING ((?c COLLECTION) (?disjointcover SET)) True if ?c is covered by the collections in ?disjointCover and if the n in ?disjointCover are mutually-disjoint. For example the concepts Ig Metamorphic-Rock, and Sedimentary-Rock together form a disjoint concept Rock.	neous-Rock,
DOCUMENTATION ((?x THING) (?s STRING)) ?s is a documentation string attached to ?x. Some of the PowerLoom tex tools look for documentation strings and import them into documents.	[Relation] at processing

<pre>DOMAIN ((?r RELATION) (?d COLLECTION)) True if for any tuple T that satifies ?r, the first argument of T necessarily belo concept ?d. domain exists for convenience only and is defined in terms of nth domain assertions should be avoided, since they create redundant nth-doma sitions (use nth-domain directly).</pre>	n-domain.
DUPLICATE-FREE ((? c COLLECTION)) ? c is duplicate-free if no two members denote the same object.	[Relation]
DUPLICATE-FREE-COLLECTION ((? c COLLECTION)) ? c is free of duplicates	[Concept]
<pre>EMPTY ((?c COLLECTION)) The collection ?c is empty if it has no members. Note that for collections p open-world semantics, (e.g., most concepts) the fact that the collection has members does not necessarily imply that it is empty.</pre>	
EQUIVALENT-RELATION ((?r RELATION) (?equiv RELATION)) True if ?r is equivalent to ?equiv; written in set notation, ?r = ?equiv. The will generate bindings for at most one unbound argument.	[Relation] is relation
EXAMPLE ((? r RELATION) (? e THING)) ? e is an example of (the use of) ? r .	[Relation]
FIFTH-ELEMENT ((?l COLLECTION)) :-> (?e THING) Return the fifth element ?e of ?l.	[Function]
FILLERS ((?r RELATION) (?i THING)) :-> (?members SET) Given a relation ?r and instance ?i, returns a set of known fillers of ?r a ?i. IMPORTANT: this also collects intensional fillers such as skolems that identical extensionally.	
FIRST-ELEMENT ((?l COLLECTION)) :-> (?e THING) Return the first element ?e of ?l.	[Function]
FORK ((?test proposition) (?then proposition) (?else proposition)) Fail-based conditional. If ?test succeeds, evaluates ?then; otherwise evaluates	[Relation] tes ?else.
FOURTH-ELEMENT ((?l COLLECTION)) :-> (?e THING) Return the fourth element ?e of ?l.	[Function]
<pre>FRAME-PREDICATE ((?c RELATION)) A frame predicate is a second-order relation that is used to describe cons the set of fillers for a binary relation applied to an instance. Examples predicates are range-cardinality, range-type, and numeric-inclusive- Frame predicates are typically used to capture the kinds of relations manip description logics such as USC/ISI's Loom and W3C's OWL.</pre>	of frame -minimum.
METHOD-SLOT : SLOT	[Class]

Not documented.

[Class]

method-setter? : BOOLEAN Not documented.	[Slot of]
method-parameter-names : (LIST OF SYMBOL) Not documented.	[Slot of]
<pre>method-parameter-type-specifiers : (LIST OF TYPE-SPEC) Not documented.</pre>	[Slot of]
<pre>method-return-type-specifiers : (LIST OF TYPE-SPEC) Not documented.</pre>	[Slot of]
method-stringified-source : STRING Not documented.	[Slot of]
method-code : CODE-WRAPPER Not documented.	[Slot of]
function-code : FUNCTION-CODE Not documented.	[Slot of]
method-function? : BOOLEAN Not documented.	[Slot of]
GOES-FALSE-DEMON ((?r relation) (?computation computed-procedure))	[Relation]
Names a computation (a function) that is attached (logically) to proposition with predicate ?r becomes false, the function is applied tion.	
GOES-TRUE-DEMON ((?r RELATION)	[Relation]

(?computation COMPUTED-PROCEDURE)) Names a computation (a function) that is attached (logically) to ?r Each time a proposition with predicate ?r becomes true, the function is applied to that proposition.

GOES-UNKNOWN-DEMON ((?r relation))

(?computation COMPUTED-PROCEDURE))

Names a computation (a function) that is attached (logically) to ?r Each time a proposition with predicate ?r becomes unknown, the function is applied to that proposition.

HOLDS ((?relation RELATION) (?arguments THING)) [Relation] True if the tuple ?arguments is a member of the relation ?relation. holds is a variable arity predicate that takes a relation as its first argument, and zero or more additional arguments. It returns values equivalent to a subgoal that has the first argument as a predicate and the remaining arguments shifted one place to the left. For holds to succeed, the (first) relation argument must be bound – PowerLoom will NOT cycle through all relations searching for ones that permit the proof to succeed. However, users can obtain the same effect if they choose by using other second-order predicates to generate relation bindings. For example, the query

(retrieve all ?x (and (Relation ?r)

[Relation]

(holds ?r Fred ?x)))

retrieves all constants for which there is some binary relation that relates Fred to that relation.

IMAGE-URL ((?x THING) (?url STRING)) [Relation] ?url is a URL pointing to an image illustrating ?x. The Ontosaurus browser looks for image-url values attached to objects it is presenting, and displays them prominently, thereby spiffing up its displays.

INEQUALITY ((?x THING) (?y THING)) [Relation] Abstract superrelation of inequality relations.

- **INSERT-ELEMENT** ((?1 LIST) (?n INTEGER) (?e THING)) :-> (?r LIST) [Function] Add ?e at position ?n (zero-based) to ?l to construct ?r (shifts the remaining elements right). Count from end of the list and shift left if ?n is negative such that -1 inserts at the end of the list, -2 second to last, etc.
- **INSTANCE-OF** ((?x THING) (?c COLLECTION)) [Relation] True if ?x is an instance of ?c. Can be used to generate concept values of ?c, given an instance ?x.
- **INVERSE** ((?r BINARY-RELATION)) :-> (?inverse relation THING) [Function] Function that returns the inverse relation for ?r. PERFORMANCE NOTE: for best results there should be only one (inverse R I) assertion per relation pair R and I. In that case R is viewed as the canonical relation and I simply provides a different access mechanism to the canonical relation. In a logic-based KR paradigm inverse relations are redundant and do not add anything that couldn't be represented or queried without them, however, sometimes they can provide some extra convenience for users. Asserting (inverse I R) also will not cause an error but can degrade backward inference performance due to the extra redundant rule that gets generated. If domain rules will be written in terms of both R and I (as opposed to only R), (inverse I R) should be asserted also to get full inferential connectivity between the two relations.

```
IRREFLEXIVE ((?r RELATION))
```

A binary relation ?r is irreflexive if it is false when both of its arguments are identical.

```
ISSUE ((?x THING) (?s STRING))
```

?s is an issue attached to ?x. An issue string normally comments on a topic that has not been resolved to everyone's satisfaction.

IST ((?context CONTEXT) (?p PROPOSITION)) [Relation] True if proposition ?p is true in context ?context. The IST (is true) relation allows one to evaluate a query or rule in more than one context. A common use of IST is in defining lifting axioms that import knowledge from one context to another. For example, below is a rule that accesses a **patient-record** relation in a module called Medical-Kb, lifts-out the age column, and imports it into a has-age relation in the current context.

(<= (has-age ?person ?age)

[Relation]

[Relation]

(and (has-ssn ?person ?ssn) (exists (?1 ?2 ?3 ?4) (ist Medical-Kb (patient-record ?	?ssn ?1 ?2 ?age ?3 ?4)))))
LENGTH ((?x THING)) :-> (?z INTEGER) Function that returns the length of a string or a logical list.	[Function]
LENGTH ((?x THING)) :-> (?z INTEGER) Function that returns the length of a string or a logical list.	[Function]
LEXEME ((?r THING) (?s STRING)) ?s is a lexeme for the relation or individual ?r. A relation or zero or more lexemes, words that are natural langage equivalent The same lexeme may be attached to more than one constant	ts of a logical constant.
LIST : SEQUENCE Not documented.	[Class]
any-value : OBJECT Not documented.	[Class Parameter of]
the-cons-list : (CONS OF (LIKE (ANY-VALUE SELF))) Not documented.	[Slot of]
LIST-CONCATENATE ((?x COLLECTION) (?y COLLECTION)) :-> (?r Concatenate lists ?x and ?y into ?r. If ?x and/or ?y are not general collections, the order of the elements in the result list	lists but sets or more
LISTOF ((?m THING)) :-> (?c LIST) Term-forming function that defines an ordered list consisting ments. Within logical expressions listof is most commonl with the member-of predicate. For example the query	
(retrieve ?x (member-of ?x (listof a b c))) returns the constants a, b, and c on successive iterations.	
MAXIMUM-ELEMENT ((?c COLLECTION) (?sortby RELATION) (?element THING)) Find those ?element(s) of ?c with the maximum ?sortBy (retrieve (maximum-element relation arity ?x)) (see	[Relation] v value, for example, also collect-into-
descending-set). MAXIMUM-VALUE ((?l COLLECTION) (?max NUMBER)) Binds ?max to the maximum of the numbers in the list ?l.	[Relation]
MEAN-VALUE ((?1 COLLECTION) (?mean NUMBER)) Binds ?mean to the mean of the numbers in ?l.	[Relation]
MEDIAN-VALUE ((?l COLLECTION) (?median NUMBER)) Binds ?median to the median of the numbers in ?l.	[Relation]

MEMBER-OF ((?x THING) (?c COLLECTION)) TRUE if ?x is a member of collection ?c. A common use of member-of is a variable to successive members in a list or set (see listof and setof).	
MINIMUM-ELEMENT ((?c collection) (?sortby relation) (?element thing))	[Relation]
Find those ?element(s) of ?c with the minimum ?sortBy value, for example, (minimum-element relation arity ?x)) (see also collect-into-ascen	
MINIMUM-VALUE ((?l COLLECTION) (?min NUMBER)) Binds ?min to the minimum of the numbers in the list ?l.	[Relation]
MUTUALLY-DISJOINT-COLLECTION ((?s set)) True if the members of ?s are pair-wise disjoint. Used most often to exprese ness constraints between concepts. For example	[Relation] sse disjoint-
(mutually-disjoint-collection (setof MAN WOMAN)) states that the concepts MAN and WOMAN are disjoint.	
NAME-TO-OBJECT ((?n THING)) :-> (?o THING) Find or create the PowerLoom logic object ?o named by the name ?n in module. We are interpreting the name ?n literally here, i.e., it is not a pri- assumed by PLI functions and an object with exactly that name will be lo created. If ?n is not a string, this will coerce it to a string first. We are in using a separate function here (instead of folding this into object-name might want to be able to look for an object with a certain name but not if it doesn't exist.	int name as ooked up or ntentionally e), since we
NORMAL-QUERY ((?prop PROPOSITION)) Query ?prop with :inference-level set to :normal. Equivalent to (q :inference-level :normal) but more efficient.	[Relation] uery ?prop
NTH-DOMAIN ((?r RELATION) (?i INTEGER) (?d COLLECTION)) True if the nth value for a tuple T satisfying ?r must belong to the of Argument counting starts at zero.	[Relation] concept ?d.
NTH-ELEMENT ((?l COLLECTION) (?n INTEGER)) :-> (?e THING) Return the ?n-th element ?e of ?l (zero-based). Count from end of the negative. If ?n is unbound and ?e is bound, this computes all positions of are unbound, collection elements and their respective positions will be en	f ?e. If both
NTH-HEAD ((?1 LIST) (?n INTEGER)) :-> (?h LIST) Return the ?n head elements ?h of ?l. Count from end of the list if ?n is	[Function] negative.
NTH-REST ((?1 LIST) (?n INTEGER)) :-> (?r LIST) Return the ?n-th rest ?r of ?l (zero-based). Count from end of the list if ?n	[Function] is negative.

NUMERIC-MAXIMUM ((?r RELATION) (?i THING) (?n NUMBER)) [Relation] Relation that specifies an upper bound ?n on any numeric value that can belong to the set of fillers of the relation ?r applied to ?i.

NUMERIC-MINIMUM ((?r relation) (?i thing) (?n number))	Relation
Relation that specifies a lower bound ?n on any numeric val	ue that can belong to the
set of fillers of the relation ?r applied to ?i.	
NUMERIC-SET ((?s COLLECTION))	[Concept]

?s is a set of numbers

OBJECT-NAME ((?x THING)) :-> (?c STRING) [Function] The name of the object ?X as a string. This is just the name, with module prefixes NOT included.

ORDERED ((?c COLLECTION))

?c is ordered if the ordering of its members is significant. Lists are ordered, while sets are not.

PHRASE ((?r THING) (?s STRING))

A phrase is a variablized sentence, a template, that is used to express individual axiomatic facts as natural language sentences. By convention, a phrase contains one or more occurrences of each variable in a relation or concept definition, it does not begin with a capital letter, and it has no concluding period. Systematic attachment of phrases to relations can be leveraged by tools that generate natural language paraphrases of logic sentences.

- **PROJECT-COLUMN** ((?*i* INTEGER) (?*c* COLLECTION)) :-> (?*l* LIST) [Function] Project elements in column ?i (zero-based) of the tuples of ?c and collect them into a list ?l.
- **PROPER-SUBRELATION** ((?r RELATION) (?sub RELATION)) [Relation] True iff ?sub is a proper subrelation of ?r; written in set notation, ?sub < ?r. This relation will generate bindings for at most one unbound argument.

PROPER-SUPERRELATION ((?r RELATION) (?super RELATION)) [Relation] True iff ?super is a proper superrelation of ?r; written in set notation, ?super > ?r. This relation will generate bindings for at most one unbound argument.

PROPOSITION : CONTEXT-SENSITIVE-OBJECT, DYNAMIC-SLOTS-MIXIN, BACKLINKS-MIXIN	[Class]
home-context : CONTEXT Not documented.	[Slot of]
kind : KEYWORD Not documented.	[Slot of]
truth-value : TRUTH-VALUE Not documented.	[Slot of]
arguments : VECTOR Not documented.	[Slot of]
operator : GENERALIZED-SYMBOL Not documented.	[Slot of]

[Concept]

[Relation]

[Relation]

dependent-propositions	: (NON-PAGING-INDEX OF PR	OPOSITION) [Slot of]
Not documented.		

PROPOSITION-ARGUMENT ((?p PROPOSITION) (?i INTEGER)) :-> [Function] (?arg THING)

Return the ?i-th ?arg of ?p (zero-based). Negative ?i's count from the end, for example, -1 accesses the last argument of ?p.

- PROPOSITION-ARGUMENTS ((?p PROPOSITION)) :-> (?args LIST) [Function] Return all arguments of ?p as a list ?args.
- **PROPOSITION-ARITY** ((?p PROPOSITION)) :-> (?arity INTEGER) [Function] Return the number of arguments in ?p.
- **PROPOSITION-RELATION** ((?p PROPOSITION)) :-> (?op RELATION) [Function] Return the predicate operator ?op of ?p.
- QUERY ((?prop PROPOSITION) (?options THING)) [Relation] Search-control relation that allows one to prove or retrieve bindings for ?prop with modified search control ?options. The list of accepted ?options is currently the same as are legal for a top-level ask or retrieve query. The special option value :IN-HERIT inherits the option value from the parent or top-level query. The option pair :INHERIT :ALL inherits all parent options which can then be further modified by additional individual option specifications. At most how many solutions will be generated is controlled by the :HOW-MANY option (just like in the top level retrieve). The default is 1 which is again the same as for retrieve but different from how normal subgoals behave (those behave in a lazy all solutions mode). The reason for this is that for partial match subqueries, solutions need to be generated eagerly, therefore, a default of generating all solutions is not desirable.
- RANGE ((?r RELATION) (?rng COLLECTION)) [Relation] True if for any tuple T that satifies ?r, the last argument of T necessarily belongs to the concept ?rng. range exists for convenience only and is defined in terms of nth-domain. range assertions should be avoided, since they create redundant nth-domain propositions (use nth-domain directly).
- RANGE-CARDINALITY ((?r RELATION) (?i THING)) :-> (?card INTEGER) [Function] Function that returns the cardinality of the set of fillers of the relation ?r applied to ?i. The cardinality function returns a value only when the relations range-mincardinality and range-max-cardinality compute identical values, i.e., when the best lower and upper bounds on the cardinality are equal. Each of these bounding functions employs a variety of rules to try and compute a tight bound.
- RANGE-CARDINALITY-LOWER-BOUND ((?r RELATION) (?i THING) [Relation] (?lb INTEGER))

Relation that specifies a lower bound on the cardinality of the set of fillers of the relation ?r applied to ?i. The difference between range-cardinality-lower-bound and range-min-cardinality is subtle but significant. Suppose we state that nine is

a lower bound on the number of planets in the solar system, and then ask if eight is (also) a lower bound:

(assert (range-cardinality-lower-bound hasPlanets SolarSystem 9)) (ask (range-cardinality-lower-bound hasPlanets SolarSystem 8)) ==> TRUE

PowerLoom will return TRUE. However if we ask if the minimum cardinality of the solar system's planets is eight, we get back UNKNOWN

(ask (range-min-cardinality hasPlanets SolarSystem 8)) ==> UNKNOWN because eight is not the tightest lower bound.

RANGE-CARDINALITY-UPPER-BOUND ((?r RELATION) (?i THING) [Relation] (?ub INTEGER))

Relation that specifies an upper bound on the cardinality of the set of fillers of the relation ?r applied to ?i. (see the discussion for range-cardinality-lower-bound).

RANGE-MAX-CARDINALITY ((?r relation) (?i thing)) :-> [Function] (?maxcard INTEGER)

Returns the strictest computable upper bound on the cardinality of the set of fillers of the relation ?r applied to ?i. (see the discussion for range-cardinality-lowerbound).

RANGE-MIN-CARDINALITY ((?r RELATION) (?i THING)) :-> [Function] (?mincard INTEGER)

Returns the strictest computable lower bound on the cardinality of the set of fillers of the relation ?r applied to ?i. (see the discussion for range-cardinality-lowerbound).

RANGE-TYPE ((?*r* RELATION) (?*i* THING) (?*type* COLLECTION)) [Relation] Relation that specifies a type/range of the relation ?r applied to ?i. Multiple range types may be asserted for a single pair $\langle ?r,?i \rangle$. Technically, a retrieval of types for a given pair should include all supertypes (superconcepts) of any type that is produced, but for utility's sake, only asserted or directly inferrable types are returned.

REFLEXIVE ((?r RELATION))

[Relation] A binary relation ?r is reflexive if it is always true when both of its arguments are identical.

REFUTATION-QUERY ((?prop PROPOSITION)) Query ?prop with :inference-level set to :refutation. :inference-level :refutation) but more efficient.	[Relation] Equivalent to (query ?prop
RELATION : MAPPABLE-OBJECT	[Class]

Not documented.

abstract? : BOOLEAN Not documented.

RELATION-COMPUTATION ((?r RELATION)

(?computation COMPUTED-PROCEDURE))

Names a computation (a function) that evaluates an (atomic) relation proposition during query processing. The function is passed a proposition for evaluation for

[Slot of]

[Relation]

which all arguments are bound. The function returns a BOOLEAN if it represents a predicate, or some sort of value if it is a function.

RELATION-CONSTRAINT ((?r RELATION)

(?computation COMPUTED-PROCEDURE))

Names a computation (a function) that evaluates an (atomic) relation proposition during query processing. The function is passed a proposition for evaluation for which at most one argument is unbound. The function returns a BOOLEAN if it represents a predicate, or some sort of value if it is a function. If all arguments are bound the function computes whether the constraint holds. If all but one argument is bound and the unbound argument is a pattern variable then the missing value is computed.

- **RELATION-EVALUATOR** ((?r RELATION) (?ev COMPUTED-PROCEDURE)) [Relation] Names an evaluator (a function) that evaluates an (atomic) relation proposition during constraint propagation. This defines an extensible means for computing using auxiliary data structures. The function is passed a proposition for evaluation which might update the proposition, generate additional assertions or trigger further evaluations. Evaluators have to check the truth-value of the passed-in proposition and perform their actions accordingly. An evaluated proposition might be true, false or even unknown in case the propositon was just newly constructed.
- RELATION-SPECIALIST ((?r RELATION) (?sp COMPUTED-PROCEDURE)) [Relation] Names a specialist (a function) that evaluates an (atomic) relation proposition during query processing. This defines an extensible means for computing with the control stack. The function is passed a CONTROL-FRAME that contains the proposition, and returns a keyword :FINAL-SUCCESS, :CONTINUING-SUCCESS, :FAILURE, or :TERMINAL-FAILURE that controls the result of the computation.

SCALAR (($?x \text{ scalar}$)) The class of scalar quantities.	[Concept]
SCALAR-INTERVAL ((?x SCALAR)) An interval of scalar quantities.	[Concept]
SECOND-ELEMENT ((?l COLLECTION)) :-> (?e THING) Return the second element ?e of ?l.	[Function]
SET : LIST, SET-MIXIN Not documented.	[Class]
any-value : OBJECT Not documented.	[Class Parameter of]
<pre>SETOF ((?m THING)) :-> (?c SET) Term-forming function that defines an enumerated s guments. setof is like listof except that it removes</pre>	0
SHALLOW-QUERY ((?prop PROPOSITION)) Query ?prop with :inference-level set to :shallow. :inference-level :shallow) but more efficient.	[Relation] Equivalent to (query?prop

[Relation]

SINGLE-VALUED ((?c RELATION)) The relation ?c is single-valued if the value of its last argument is a fun other arguments. All functions are single-valued (see function).	[Relation] ction of all
SQUARE-ROOT ((?x NUMBER) (?y NUMBER)) Relation that returns the positive and negative square roots: $y = sqr$ positive roots only see function SQRT.	[Relation] t(?x). For
STANDARD-DEVIATION ((?l COLLECTION) (?sd NUMBER)) Binds ?sd to the standard deviation of the numbers in ?l.	[Relation]
STRING-CONCATENATE ((?x THING) (?y THING)) :-> (?z STRING) Concatenate ?x and zero or more strings ?y (variable arity) and bind ?z to Coerces any type argument to a string if necessary.	[Function] the result.
<pre>STRING-MATCH ((?pattern string) (?object thing) (?start integer)</pre>	umbers for ct can be a xpressions, on ?object
<pre>STRING-MATCH-IGNORE-CASE ((?pattern string) (?object thing)</pre>	[Function]
SUBRELATION ((?r RELATION) (?sub RELATION)) True iff ?sub is a subrelation of ?r; written in set notation, ?sub =< ?r. T will generate bindings for at most one unbound argument.	[Relation] his relation
SUBSET-OF ((?sub COLLECTION) (?super COLLECTION)) True if ?sub is a subset of ?super. For performance reasons, the subset-o	-

True if 'sub is a subset of 'super. For performance reasons, the subset-of predicate refuses to search for bindings if both of its variables are unbound. Implementation note: subset-of is treated specially internally to PowerLoom, and hence Powerloom does not permit the augmentation of subset-of with additional inference rules. In otherwords, subset-of behaves semantically like an operator instead of a relation.

SUBSTRING ((?s THING) (?start INTEGER) (?end INTEGER)) :-> [Function] (?sub THING)

Generate the substring ?sub of ?s starting at position ?start (zero-based) and ending just before position ?end. This is the PowerLoom equivalent to the STELLA method **subsequence**. Supplying negative numbers for ?start or ?end counts from the end of the string where -1 indicates the end of ?s, -2 is one character from the end, etc. If ?s and/or ?sub are not strings, they will be coerced first if possible. This function supports any binding pattern where at most one input is unbound (except for ?s), or where both ?start and ?end are unbound in which case it can locate all occurrences of the ?sub string in ?s. For example:

	(retrieve all	(?start ?end)	(substring	"foo"	?start	?end	"o"))
==>	?start = 1,	?end = 2,					
	?start = 2,	?end = 3					

Additional examples can be found in the test suite.

SUBSUMPTION-QUERY ((?prop PROPOSITION)) [Relation Query ?prop with :inference-level set to :subsumption. Equivalent to (query ?pro :inference-level :subsumption) but more efficient.	-	
SUM ((?l COLLECTION) (?sum NUMBER)) [Relation Binds ?sum to the sum of the numbers in the list ?l.	n]	
SUPERRELATION ((?r RELATION) (?super RELATION)) [Relation True iff ?super is a superrelation of ?r; written in set notation, ?super >= ?r. The relation will generate bindings for at most one unbound argument.	-	
SYMMETRIC ((?r RELATION)) [Relation A binary relation ?r is symmetric if it is commutative.	n]	
SYNONYM ((?term THING) (?synonym THING))[RelationAssert that ?synonym is a synonym of ?term. This causes all references to ?synonymto be interpreted as references to ?term. Retraction eliminates a synonym relation.	m	
THING : STANDARD-OBJECT, DYNAMIC-SLOTS-MIXIN [Class Defines a class that must be inherited by any class that participates in the PowerLoor side of things.	-	
surrogate-value-inverse : SURROGATE [Slot of Not documented.	f]	
THIRD-ELEMENT ((?l COLLECTION)) :-> (?e THING)[FunctionReturn the third element ?e of ?l.	n]	
TOTAL ((?r FUNCTION)) [Relation] True if the function ?r is defined for all combinations of inputs. By default, functions are not assumed to be total (unlike Prolog, which does make such an assumption. For example, if we define a two-argument function foo and then retrieve its value applied to some random instances a and b, we get nothing back:		
(deffunction foo (?x ?y) :-> ?z) (retrieve ?x (= ?x (foo a b)))		
However, if we assert that foo is total, then we get a skolem back when we execut	te	

the same retrieve:

(assert (total foo))
(retrieve ?x (= ?x (foo a b)))

TRANSITIVE ((?r relation))	[Relation]
A binary relation ?r is transitive if (?r ?x ?y) and (?r ?y ?z) implies th	at (?r ?x ?z).
Note that functions cannot be transitive, since their single-valuedness we	ould not allow
multiple different values such as (?r ?x ?y) and (?r ?x ?z) due to the U	nique Names
Assumption made by PowerLoom.	

- TYPE-OF ((?c COLLECTION) (?x THING)) True if ?x is a member of the concept ?c.
- VALUE ((?function FUNCTION) (?arguments THING)) :-> (?value THING) [Function] True if applying ?function to ?arguments yields the value ?value. The value predicate is the analog of holds, except that it applies to functions instead of relations.
- VARIABLE-ARITY ((?r RELATION)) [Relation] Asserts that the relation ?r can take a variable number of arguments.
- VARIANCE ((?l COLLECTION) (?variance NUMBER)) [Relation] Binds ?variance to the variance of the numbers in ?l.

[Relation]

8 PowerLoom GUI

The PowerLoom GUI (or knowledge editor) is a Java-based graphical client for PowerLoom. The GUI is implemented as a Swing-based Java application which communicates with an embedded or remote PowerLoom server using a SOAP communication layer over HTTP.

The architecture of the PowerLoom GUI most closely resembles the traditional two-tier client/server model. Since the GUI does not contain a great deal of business logic (e.g., it does not know how to do inferencing), it does not directly map onto the traditional notion of a smart client. Similarly, since PowerLoom is much "smarter" than a typical DBMS, it does not cleanly map onto a traditional backend server. However, since the GUI contains the presentation logic, it is more similar to a 2-tier model than a 3-tier model where the presentation logic resides in a middle tier.

Communication between the GUI and PowerLoom is done via the XML-based SOAP protocol. In order to effectively communication via SOAP, a Web service layer was built on top of PowerLoom. This layer provides support for marshaling and unmarshaling of PowerLoom objects to/from XML, and also provides a PowerLoom API that is accessible as a web service. The Java client uses JAXM and the Castor framework (see http://www.castor.org) to support SOAP communication.

8.1 Invoking the GUI

The PowerLoom GUI can be started in a variety of ways. The easiest way is to use the top-level powerloom script (see Section 1.3 [Running PowerLoom], page 4) and supply the --gui option. This will start the Java version of PowerLoom, start a standalone embedded PowerLoom Web server, launch the GUI application and connect from it to the PowerLoom server (using port 9090 by default):

```
% powerloom --gui
Running Java version of PowerLoom...
Initializing STELLA...
Initializing PowerLoom...
Loading required system webtools
Loading required system ontosaurus
Welcome to PowerLoom 4.0.0
Copyright (C) USC Information Sciences Institute, 1997-2010.
PowerLoom is a trademark of the University of Southern California.
PowerLoom comes with ABSOLUTELY NO WARRANTY!
Type '(copyright)' for detailed copyright information.
Type '(help)' for a list of available commands.
Type '(demo)' for a list of example applications.
Type 'bye', 'exit', 'halt', 'quit', or 'stop', to exit.
```

```
PL-USER |=
```

Alternatively, PowerLoom can be started in its standard command loop mode and then the GUI can be started with the start-powerloom-gui command. This is useful if the GUI becomes necessary at some point during development or if a different port should be used. For example:

```
% powerloom
Initializing STELLA...
Initializing PowerLoom...
Welcome to PowerLoom 3.2.52
Copyright (C) USC Information Sciences Institute, 1997-2010.
PowerLoom is a trademark of the University of Southern California.
PowerLoom comes with ABSOLUTELY NO WARRANTY!
Type '(copyright)' for detailed copyright information.
Type '(help)' for a list of available commands.
Type '(demo)' for a list of example applications.
Type 'bye', 'exit', 'halt', 'quit', or 'stop', to exit.
PL-USER |= (start-powerloom-gui :port 9092)
Loading required system webtools
Loading required system ontosaurus
PL-USER |=
```

When the GUI is run against an embedded server as in the examples above, it is run asynchronously and commands can be executed at the PowerLoom command loop at any time. Moreover, when the GUI is exited, the command loop stays active until it is exited explicitly as well.

The GUI can also be run standalone in which case the user needs to connect to a running PowerLoom server. For example:

% powerloom --gui-only Running standalone PowerLoom GUI...

Once the GUI is initialized, the user can connect to a server via the File -> Connect to Server menu item. After the first connection, the host and port of the last used server will be remembered for the next startup. If during the next startup that server is not active anymore, an error will be signaled and the user can connect to a different server instead.

8.1.1 Starting a PowerLoom Server

The GUI always connects to a PowerLoom server which can be embedded in the same Java process (as in the examples above), or can be run in a separate Lisp or Java process or as part of a Tomcat server (a C++ Web server is not currently supported). To start a PowerLoom server do the following. Start the Java version of PowerLoom via the **powerloom** script or start a Lisp version of PowerLoom that supports a Web server such as Allegro CL or a Lisp that supports Portable AServe. Once PowerLoom is up and running, issue the following command:

```
PL-USER |= (start-powerloom-server)
```

Loading required system webtools Loading required system ontosaurus

PL-USER |=

The command also accepts a :port option to make the server listen to a different port. Alternatively, the PowerLoom Web Archive available in

powerloom-x.y.z/native/java/lib/ploom.war

can be deployed in an Apache Tomcat server by copying it into the server installation's webapps directory. The GUI can then connect to it at the server port used by Tomcat.

8.2 GUI Design Goals

The choice of technology was driven by a number of design goals which are summarized below. Note that the most of the GUI code was developed back in 2002 and is therefore somewhat outdated with respect to today's Java and Web-based human interface technologies.

Visibility: Knowledge Bases are complex and loosely structured entities. It is often desirable to simultaneously maintain multiple views of a KB, and to simultaneously perform multiple complementary task such as browsing, editing, querying, and searching a KB. With Swing's MDI (Multiple Document Interface) mode, many internal frames can be open at the same time within a single "desktop" frame. Swing also offers a very rich set of components and UI mechanisms which facilitate efficient use of screen real estate.

We designed the GUI to take advantage of Swing's presentation strengths. We used the MDI mode, so browsers, editors, etc. can coexist on the same desktop. Additionally, multiple knowledge browsers can be open at the same time to present different views of a KB. The Knowledge Browser itself consists of multiple collapsible and resizable subpanes, which in turn are composed of scrollable lists and trees. This allows a "birds-eye" view of a Powerloom KB, in which many modules, concepts, relations, instances, propositions, and rules can be displayed at the same time.

Navigability: When exploring a KB, it is imperative that a user interface allows easy navigation between related objects. The PowerLoom GUI has extensive navigation capabilities, which are as good or better than browser based applications. For example, a user may click on a query result to instantly update the Knowledge Browser to display the selected object. Also, a user can right-click on a relation or argument in a proposition, and navigate to the clicked-on object.

Responsiveness: For the best possible user experience, a user interface should be highly responsive to a user's input gestures. For example, (1) after initiating a gesture such as a mouse click or keypress, there should be a minimal delay before the application performs the intended action, and (2) "Power Users" should be able to perform complex tasks with a minimum number of mouse clicks, key presses, etc.

The PowerLoom GUI attempts to minimize network round-trips by caching large amounts of data. For example, when a user points the Knowledge Browser to a module, a large chunk of the module is retrieved from the server and cached in the client. Hence, when the user expands a tree in the browser, the GUI will not need to retrieve more data from the server. Also, the GUI takes full advantage of Swing's ability to control the application via keyboard input. For example, to create a new instance named newName, a user needs to simply type the key sequence Ctrl-I newName RET.

Context Sensitivity: For any given object that is displayed in a user interface, there is a set of actions that can be performed on that object. Additionally, the actions that can be performed on an object depend on where the object is displayed. Therefore, the GUI pervasively supports context-sensitive popup menus. When users right-click on an object, a list of appropriate actions will be presented in a menu. For example, when a user right-clicks on a concept in the Knowledge Browser, the list of possible actions shown in Figure 8.1 is presented.

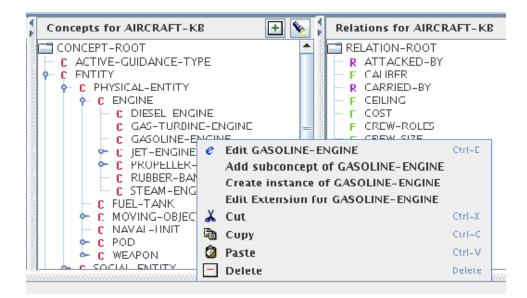


Figure 8.1: Context-specific menu of possible actions on a concept

Editability: Applications that support text editing often need capabilities above and beyond the baseline copy, cut and paste capabilities that all text widgets support. In particular, applications that allow editing of text with a regular structure such as source code or Lisp expressions may take advantage of special key bindings which augment basic navigation and editing capabilities.

The PowerLoom GUI makes use of Swing's powerful text components by implementing a full set of Emacs-style keybindings. These keybindings allow a user to perform such operations as navigating up and down a subexpression hierarchy, selecting entire subexpressions, and completing incomplete symbols. In addition, matching parenthesis are automatically highlighted in the GUI's text components.

Extensibility: While it is not easy to claim that Swing applications are inherently more extensible than Web applications, Swing's MDI architecture and pull-down menu framework allows new features to be added with little disruption to the rest of the application. In particular, using modern GUI design tools that are part of IDE's such as Netbeans or Eclipse, it is fairly easy to add new components and functionality to the PowerLoom GUI. It is also conceivable that the GUI code could be used as the basis for a more specific

application which would have its own application-specific menus and windows, but would retain the general-purpose browsing, querying, and editing tools for direct manipulation of the knowledge base.

8.3 GUI Overview

An example screen shot of the PowerLoom GUI is shown in Figure 8.2. The main application frame consists of pull-down menus, a toolbar, and a status bar.

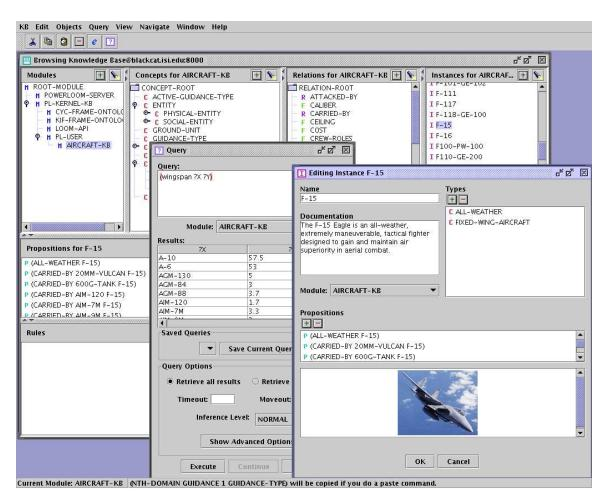


Figure 8.2: The PowerLoom GUI

The menu bar contains the following menus:

- **KB** menu items for connecting to a server, loading, saving, and clearing KBs, and opening browser and console windows.
- Edit menu items for cutting, copying, pasting, and deleting, and also an item which opens a preferences dialog.
- **Objects** menu items for opening editors on various KB objects, including modules, concepts, relations, instances, and propositions. This menu also contains an item to edit the currently selected object.

- **Query** menu items for querying the KB, searching the KB, and editing a relation's extension.
- View this menu contains various items for updating the appearance of the application, including a refresh item to bring the GUI up-to-date with the state of the KB on the server, and menu items for showing/hiding the application's toolbar and status bar. This menu also contains items for changing the application's font, for example, the Demo Theme changes all fonts to a large bold font suitable for demo presentations.
- **Navigate** contains menu items for navigating backward and forward in a browser's selection history.
- Window contains a list of the currently open windows on the desktop. Selecting a window brings the window to the top of the window stack, and if the window is iconified, it is de-iconified.
- **Help** contains an item to open an HTML help browser, and an item to open an About box which contains information about the PowerLoom GUI.

Most menu items have accelerator keys that allow an item to be executed by a combination of keystrokes. The toolbar contains several buttons which provide shortcuts to menu items. There are currently toolbar buttons for cutting, copying, pasting, deleting, editing an object, and opening a query dialog. The toolbar may be undocked from its default position by dragging it anywhere on the desktop. It may also be hidden and unhidden by selecting the View -> Toolbar menu item.

The status bar at the bottom of the application contains information on the current status of the application. The status bar is divided into two sections. The leftmost section displays the last module that was selected by a user. The application keeps track of the current module in order to provide continuity between operations. For example, if a user opens a browser and browses the AIRCRAFT-KB, and then opens a query dialog, it makes sense for the query dialog to use the AIRCRAFT-KB module instead of some other module.

The rightmost section of the status bar contains messages that pertain to the current state of the application. For example, if a user selects a concept and then clicks the cut toolbar button, a message will appear in the rightmost status bar prompting the user to select another concept and perform a paste action. The status bar may be hidden and unhidden by selecting the View -> Statusbar menu item.

Figure 8.2 shows a few internal frames that are open. The function of each frame is identified in the frame's title bar, and each type of frame has a unique icon in it's upper left-hand corner. In this example, the three open frames are used to browse the KB, query the KB, and edit an instance.

A user typically follows a workflow cycle similar to the following sequence:

- 1. The user launches the GUI by executing the powerloom script, clicking on a desktop icon or on a hyperlink in a browser.
- 2. The GUI is loaded on the user's machine. If the GUI was launched via Java Web Start (not yet fully supported), the entire application may need to be downloaded or updated before execution begins.
- 3. The GUI reads a preferences file stored in a default location on the user's local machine. If this is the first time the application is being executed, a default preferences file is

used. The preferences file includes among other things the PowerLoom server that was last accessed.

- 4. If the preferences file contains the last-accessed server, the GUI attempts to connect to the server and query the server for a description of the server's capabilities. If connection is successful, a browser window will open displaying the modules that are currently loaded in the server instance.
- 5. The user selects any KB files (s)he wishes to load, and instructs the server to load the files.
- 6. The user performs some browsing, querying, and editing of the loaded KB.
- 7. If any changes were made, the user saves the KB to a new or existing file.
- 8. The user repeats steps 5-7 as needed, and then exits the application.

8.4 GUI Features

This section provides a detailed description of the features that are available in the GUI application. We describe general application-wide functionality as well as the functionality of specific components.

8.4.1 Connect to Server

The first time the GUI is started, it will not attempt to connect to any server. To establish a server connection, the user must select the KB -> Connect to Server menu item. This will open a dialog prompting for a host name and port. After the user enters this information, a connection will be attempted. If the connection is successful, the server information will be stored in the preferences file and used next time the application starts up.

8.4.2 Edit Preferences

A preferences dialog can be opened by selecting the Edit -> Edit Preferences menu item. Currently, the only preference that a user can edit is whether or not to open a browser when the application is started. The dialog contains a checkbox asking whether or not the preferences should be saved. If the checkbox is not checked, the preferences will remain in effect for the duration of the current session, but will not be in effect when the application is restarted.

8.4.3 KB Load/Save

In its standard configuration, PowerLoom stores knowledge bases via flat files. The user can load one or more KB files from the local file system which will be transferred across the network and loaded into the server instance via PowerLoom's load command. Conversely, a modified knowledge base can be saved to a local file on a per-module basis (using a version of PowerLoom's save-module command). Future versions of PowerLoom will support more sophisticated persistence that will go directly to a database or other persistent store.

8.4.4 Browsing

The knowledge browser window, shown in Figure 8.3, can be opened by selecting the KB \rightarrow Browse menu item or typing Ctrl-b. The browser provides a visual overview of all knowledge in the KB, and is capable of launching specialized tools such as editors, search dialogs, etc.

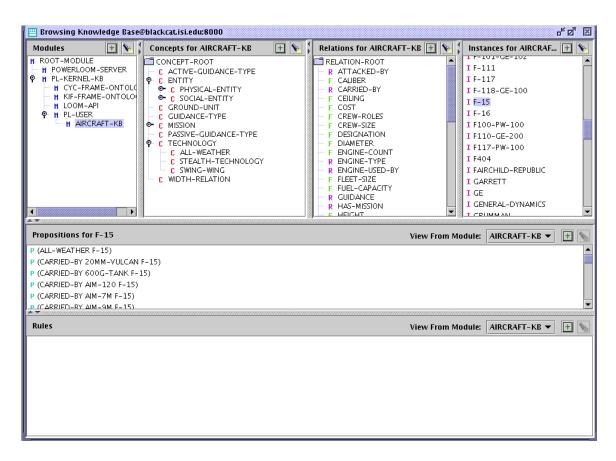


Figure 8.3: Knowledge Browser

The browser consists of several subpanes which we refer to as navigation panes. Each navigation pane consists of a title pane, a toolbar, and a content pane. The title pane contains a title indicating what is displayed in the content pane. The toolbar consists of zero or more buttons which perform actions relevant to the navigation pane. Currently, two toolbar buttons are present: "Add" and "Search". "Add" (indicated by a +-sign icon) adds an object associated with the type of navigation pane. "Search" (indicated by a flashlight icon) searches for objects associated with the type of navigation pane. The content pane contains the actual knowledge to be displayed, such as a list of instances or propositions.

There is one navigation pane for each type of KB object: Modules, Concepts, Relations, Instances, Rules, and Propositions. Each internal pane is resizable by dragging the movable divider between the panes. Panes may be hidden completely by clicking the "Collapse" arrow on the adjacent divider. Clicking the "Expand" arrow will unhide the pane.

Visual Cues: Navigation panes employ several visual cues to enhance the identifiability of object attributes. Object types are indicated by an icon to the left of the object's name. For example, modules are represented by a blue M, concepts by a red C, etc. The status of propositions is also indicated visually. An italicized proposition indicates that the proposition was derived instead of asserted. Grey propositions indicate that their truth value is a default value instead of a strict value.

The main method for filling the contents of a navigation pane is to select some object in a navigation pane that is to the left or above it. This is discussed in more detail in the section below. However, in some cases, it is possible to modify the contents of a navigation pane without performing a selection. For example, in the instance navigation pane, it is possible to show derived or inherited instances by right-clicking on the instance list and selecting an appropriate menu item. Similarly, the relation navigation pane can toggle between direct or inherited relations. Propositions and rules are by default displayed according to the module that is currently selected. However, the contents of the proposition or rule navigation pane can be updated by selecting a more specific module in the View From Module combobox contained in the navigation pane's title bar.

Selection: When the browser is initially opened, a tree of modules is displayed in the module navigation pane, and all other navigation panes are empty. When a module is selected, the remaining subpanes are populated with knowledge that is contained in that module. Similarly, selecting a concept in the concept navigation pane populates the relation, proposition, and instance panes with knowledge that is relevant to the selected concept. In general, selecting an object in a given navigation pane may affect the contents of navigation panes to the right and/or below it. More specifically, the rules for object selection are as follows:

- Selecting a module populates the concept, relation, and instance subpanes with knowledge contained in the module.
- Selecting a concept populates the relation subpane with relations that use the concept as a domain type, and populates the instance subpane with the concept's extension. The proposition and rule subpanes are populated with propositions and rules associated with the concept.
- Selecting a relation populates the proposition and rule subpanes with propositions and rules associated with the relation.
- Selecting an instance with no selected relation populates the proposition subpane with propositions that refer to the selected instance.
- Selecting an instance and a relation populates the proposition subpane with propositions that contain the relation as a predicate, and the instance as an argument.
- De-selecting an object will update the state of the browser appropriately. For example, after selecting a module and a concept, deselecting the concept will refresh the concept, relation, instance, proposition and rule subpanes to display the knowledge contained in the selected module.

The title pane in each navigation pane displays a description of the source of the subpane's contents. For example, if both the relation WINGSPAN and the instance AGM-130 were selected, the proposition subpane would contain the title "Propositions for WINGSPAN and AGM-130".

Each selection event is recorded in a selection history which can be rolled back and forward. For example, assume the user selects the AIRCRAFT-KB module and then selects the GUIDANCE-TYPE concept. If the user then selects the Navigate -> Back menu item, the selection history will be rolled back so that only AIRCRAFT-KB is selected. If the user then selects Navigate -> Forward, the selection history will be rolled forward to its original state so that both AIRCRAFT-KB and GUIDANCE-TYPE are selected.

Navigation: Knowledge can be explored by expanding and collapsing nodes in hierarchical navigation panes such as the concept and module navigation panes. If a tree or list is not fully visible, the user may use the scrollbar on the navigation pane's right-hand side to scroll through the contents of the pane. Detailed views of objects such as concepts and relations can be obtained by right-clicking the object and selecting the Edit menu item. To navigate to a constituent of a proposition, the user can right-click the constituent and then select the Navigate to... menu item. For example, right-clicking on the GUIDANCE argument in the proposition (NTH-DOMAIN GUIDANCE 1 GUIDANCE-TYPE) presents a popup menu which displays (among other items) the item Navigate to GUIDANCE. Selecting this menu item will cause the browser to display and select the GUIDANCE relation.

Actions external to the browser may also update the browser's contents. For example, clicking on an instance in a list of query results will cause the browser to navigate to the selected instance.

Actions: Right-clicking inside the browser will present a menu of actions that is relevant to the subpane that contains the mouse pointer. The list of items will depend on whether the mouse is over a specific item or if it is over the background of the subpane's list or tree. For example, when the mouse is over a specific concept, the menu will contain items for cutting, pasting, instantiating, etc., but when the mouse is over the background of the concept tree, the only menu item presented will be to add a new concept.

The set of actions available for each subpane are as follows:

- Module Add Module, Edit Module, Load Module, Save Module, Clear Module, Copy.
- **Concept** Add Concept, Edit Concept, Edit Extension, Instantiate, Cut, Copy, Paste, Delete. If multiple concepts are selected, selecting Create New Concept from the background menu will create a concept that contains the selected concepts as parents.
- Relation Add Relation, Edit Relation, Edit Extension, Copy, Delete, Show Inherited/Direct Relations.
- Instance Add Instance, Edit Instance, Copy, Delete, Show Direct/Derived Instances.
- **Propositions** Add Proposition, Edit Proposition, Copy, Delete, Navigate to Constituent, Edit Constituent.
- Rules Add Rule, Edit Rule, Copy, Delete, Navigate to Constituent, Edit Constituent.

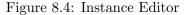
8.4.5 Editing

Objects may be edited by right-clicking them and selecting the Edit... menu item in the popup menu. Alternatively, an object may be selected, and then the Objects -> Edit Object menu item or the the edit toolbar button can be pressed. Object editors do doubleduty as object viewers, since all relevant object information is present in each editor.

There are several common user actions that are available in edit dialogs. For example, hitting *RET* while the cursor is positioned in the name field of the editor commits the concept. Most editors have OK and Cancel buttons at the bottom to commit or abort edits. Lists of items commonly have + and -- buttons at the top that allow one to add a new item or delete the selected item. When the + button is pressed, either a chooser dialog (see Section 8.4.6

[Choosers], page 97) or a specialized editor will be opened. Similar to the browser, list items can be right-clicked to display a list of possible actions. For example, a superconcept can be clicked in a concept editor to immediately edit the concept's parent.

I Editing Instance F-15	r 2 X		
Name F-15	Types		
Documentation The F-15 Eagle is an all-weather, extremely maneuverable, tactical fighter designed to gain and maintain air superiority in aerial combat.	C FIXED-WING-AIRCRAFT		
Module: AIRCRAFT-KB			
OK Cancel			



Each type of object has a specialized editor. For example, an instance editor is shown in Figure 8.4. There are separate editors for modules, concepts, relations, instances, and propositions/rules, which are described below.

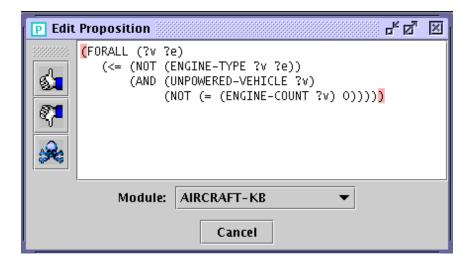
Module Editor: The module editor contains a number of fields and components used to enter information relevant for a new or existing module. Examples of values that can be edited are a module's name, its documentation and its includes (or supermodules) list.

Concept Editor: The concept editor allows editing of concept attributes such as a concept's supertypes, its name, its associated propositions, etc. In addition to the inherent attributes of a concept, all relations which have the concept as a domain type are displayed and may be edited. Clicking the + button above the relation list opens a new relation editor with default values filled in. Similarly, clicking the + button above the proposition list opens a proposition editor.

Relation Editor: The relation editor allows the user to enter a list of variables and types for the relation's arguments, and allows the setting of various relation attributes, e.g., whether the relation is closed, functional, etc. Similar to the concept editor, propositions and rules associated with a relation can be edited.

Instance Editor: The instance editor allows the user to input an instance's name, documentation, and associated propositions. If a proposition uses the relation image-url, an image will be retrieved from the server and presented in the editor window.

Proposition editor: The proposition editor, shown in Figure 8.5, consists of a text field for entering the proposition, and a set of buttons for performing actions on the proposition. The buttons allow a user to assert, deny, or retract the typed proposition. There are several text-based facilities which support efficient editing of propositions. First, the editor supports many Emacs-style keybindings which facilitate editing of Lisp-like expressions, including selecting entire parenthesis-delimited subexpressions, jumping backward and forward over subexpressions, and navigating up and down expression trees.





In addition to Emacs keybindings, the proposition editor has a matching parenthesis highlighter. When the cursor is placed before a left parenthesis, the matching right parenthesis is highlighted, and when the cursor is placed after a right parenthesis, the matching left parenthesis is highlighted.

The proposition editor also supports symbol completion. The GUI uses a predictive backtracking parser to analyze partial input of propositions. Based on the analysis, the parser is able to recommend appropriate completions. For example, if the user types (f and then selects the completion action by typing *Ctrl-right*, the parser will recommend a list of completions including the forall symbol and all concepts and relations that begin with the letter f.

8.4.6 Choosers

In a number of situations, an object of a specific type must be selected. For example, when selecting a superconcept in a concept editor, the user should be presented with a list of existing concepts. In these cases, a chooser dialog is presented to the user which displays a filterable list of candidate objects. As the user types a name of the object in the name text field, the list of objects is filtered so that only objects which begin with the typed prefix are displayed. Choosers are available for modules, concept, instances, and relations. A variable chooser allows the user to type a variable name and select a type from a concept from a list.

E Edit Extension	r _k ⊠₂ ⊠
Relation:	
wingspan	
Module:	AIRCRAFT-KB 🔻
Results:	
?E	?N
A-10	57.5
А-б	53
AGM-130	5
AGM-84	3
AGM-88	3.7
AM-120	1.7
AIM-7M	3.3
AIM-9M	2
B-1	137
B-2	172
B-52	185
C-130	122
•	
Refrest	Commit Cancel

Figure 8.6: Extension Editor

8.4.7 Extension Editor

The extension editor, shown in Figure 8.6, allows editing of a concept or relation's extension. It can be opened by right-clicking on a concept or relation in the browser or by selecting the Query -> Edit Extension menu item. The extension editor presents a relation's extension as a list of tuples in table format. The user may add new tuples by typing names of instances at the bottom of the table, and may alter existing tuples by double-clicking on a table cell and typing in a new value. Instance name completion is available while typing instance names by typing Ctrl-right. A user may choose to abort the edited extension by clicking the Cancel button. If the user clicks the Commit button, the relation's extension will be updated by asserting and retracting appropriate propositions.

-			
? Query	r _k ⊠_ ⊠		
Query:			
(wingspan ?X ?Y)			
Modul	e: AIRCRAFT-KB 🔻		
Results:			
?X	7Y		
A-10	57.5		
A-6	53		
AGM-130	5		
AGM-84	3		
AGM-88	3.7		
Query Options	results 🔿 Retrieve 🔜 results		
Timeout:	Moveout		
Infe	erence Level: NORMAL 🔻		
Match Mode: STRICT 👻			
Minimum Score: 📃 🗌 Maximize Score			
Maximum Unknowns: 🗌 Don't Optimize			
Hide Advanced Options			
Execu			

8.4.8 Ask and Retrieve Queries

Figure 8.7: Query Dialog

The Query dialog, shown in Figure 8.7, can be opened by selecting the Query \rightarrow Query menu item, by typing Ctrl-Q or by pressing the query toolbar button. The Query dialog consists of a text area for typing the query, a results table for displaying the results of the query, a query list for saving and selecting pre-saved queries, and an options subpane for configuring various query parameters.

The query input pane supports features similar to that of the proposition editor, including Emacs key bindings, parenthesis matching and completion. Queries can be executed by typing *Ctrl-RET* or by clicking on the **Execute** button at the bottom of the dialog. After a query has executed, results will be displayed in the results table or a "No results found" indicator will flash. The column headers for the results will display the corresponding free variables in the query. Results may be sorted by clicking on a column header. Doing so will sort the results by using the clicked column as an index. Users may toggle ascending/descending sort order by clicking the header multiple times.

If the query contains no free variables, it is effectively a true/false ASK operation as opposed to a RETRIEVE. In this case, the result will be a truth value, and the column header will be labeled TRUTH-VALUE. If the query is the result of a partial retrieve operation, an additional column containing the match score will be displayed.

If the user clicks on a cell in the results table, the topmost browser will be updated to display the selected item. Right-clicking on a query result brings up a context menu which currently only contains an Explain result menu item. Selecting this will present an HTML explanation in a separate window. The displayed explanation may contain hyperlinked objects. Clicking on a hyperlinked object will update the topmost browser to display the object.

Users may save frequently-executed queries in a query list by clicking the **Save** button at the top of the options panel which will prompt them for a query name. Saved queries will be stored in the preferences file using an XML representation. Saved queries are stored in the combobox to the left of the save button. Selection of a saved query will prefill the query dialog with the query and all saved parameters.

Most important PowerLoom query options are controllable in the options dialog, such as number of results to retrieve, inference control options such as inference level, timeout, moveout and various others.

8.4.9 Search

Users may search for objects in the KB by entering strings which match the name of the object. A search dialog as shown in Figure 8.8 can be opened by selecting the Query -> Search menu item, by typing Ctrl-f, or by pushing a search toolbar button (marked by a flashlight icon) inside the browser. If the user activates a search toolbar button inside a navigation pane, the search dialog will be configured to search for objects associated with the type of object displayed in that pane. For example pushing the search button inside the concept navigation pane will configure the search dialog to look for concept objects only.

Searches may be constrained in several ways. First, the module may be specified or the user may specify that the search should be across all modules. Second, the types of objects to be searched is configurable. For example, users may search for concepts and instances, instances only, etc. Finally, users may specify that an object's name must match the beginning or end of the search string, or match the search string exactly.

🍾 Search		ч ^к 🛛 🖂
Search Strin	g: co	
Concepts Relations Instances	Contains Starts With	Case Sensitive
Object	Module	Туре
COMBAT-AIRCRAFT	AIRCRAFT-KB	CONCEPT
COMBAT-MISSION	AIRCRAFT-KB	CONCEPT
COMBAT-VEHICLE	AIRCRAFT-KB	CONCEPT
COMMAND	AIRCRAFT-KB	CONCEPT
COST	AIRCRAFT-KB	RELATION
ENGINE-COUNT	AIRCRAFT-KB	RELATION
HELICOPTER	AIRCRAFT-KB	INSTANCE
HELICOPTER-MANUF	AIRCRAFT-KB	CONCEPT
LYCOMING	AIRCRAFT-KB	INSTANCE
NON COMPAT MISS	AIDCDAFT KD	
	OK Cancel	

Figure 8.8: Search Dialog

When the user executes the search by hitting *RET* or selecting the OK button, a list of results is presented. These results are provided in a table format where one column is the name of the retrieved object, another column contains the module that the object resides in, and the final column specifies the type of the object (i.e., concept, instance, etc). As is the case with query results, clicking on a search result item will update the topmost browser to display the selected object.

8.4.10 Console

The console window, as shown in Figure 8.9, can be opened by selecting the KB \rightarrow Open PowerLoom Console menu item or by typing Ctrl-p. This opens an internal window, which allows PowerLoom commands to be typed directly and sent to the PowerLoom server. The response generated by PowerLoom is sent back to the GUI and printed below the prompt. This functionality is similar to that of a LISP listener.

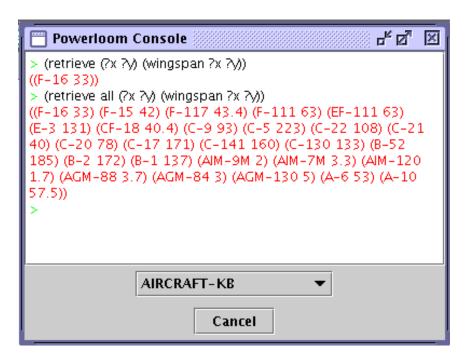


Figure 8.9: PowerLoom Console

8.4.11 Cut/Copy/Paste/Delete

The PowerLoom GUI supports cut, copy, paste, and delete operations. These operations can be used to edit text, and in some cases they can be used to edit objects in lists or trees. For example, the concept hierarchy can be edited within the browser by selecting a concept, executing a cut operation, selecting another concept, and then executing paste. This sequence of operations will delete the concept from it's original position in the hierarchy, and make it a subconcept of the concept that was selected when the paste operation was performed.

The GUI implements a robust data transfer framework that is capable of recognizing the types of objects that are being transferred, and the types of potential transfer sources and destinations. This allows the application to prohibit nonsensical data transfers such as cutting a concept in a concept navigation pane and then trying to paste it into a module pane. It also allows data transfer operations to be context sensitive. For example, cutting a concept in a concept navigation pane means that a move operation is being initiated, while cutting a concept in a concept editor's superconcept list means that the concept should be removed from the list. Additionally, copying an object such as a concept, then executing a paste inside a text window will paste the name of the object.

As one would expect, text may be cut, copied and pasted between the GUI and outside applications.

8.5 Future Work

There are many areas where further development and improvement is needed, including:

8.5.1 Large KBs

Currently, when a module is selected, the GUI attempts to retrieve all concepts, relations, and instances that are contained in that module. For large knowledge bases that might contain millions of objects and assertions, this is clearly infeasible. To handle such situations we need to develop more sophisticated retrieval and caching strategies to only materialize partial views of a KB in the GUI. Scrolling down a list, for example, might then trigger the retrieval and display of additional objects on demand, while older, inactive objects are being flushed from the cache.

8.5.2 Undo

There is currently no undo facility and changes to the KB are written through to the server as soon as a user clicks OK in an editing dialog. To support this properly, we would need a snapshot mechanism that would allow rollback to earlier states of the KB.

8.5.3 Drag and Drop

Adding a drag and drop capability would make ontology editing easier than is currently possible. For example, one concept could be dragged on top of another to move the object from its current position. We believe that the existing data transfer framework could be leveraged to implement a robust drag and drop facility.

8.5.4 Scrapbook

In creating and editing ontologies, it is sometimes desirable to maintain heterogeneous scraps of information. We envision a scrapbook feature where text and objects of various types could be dragged to and organized visually for later use.

8.5.5 Instance Cloning

It is often useful to create new instances that are similar to existing instances. We would like to implement a cloning facility in which a wizard-like series of dialogs would step the user through the process of copying information from one object to a new object. For example, the dialogs would prompt the user for propositions to transfer from the old instance to the new instance, and allow the user to modify the propositions in the process of transferring them.

8.5.6 Security

There is currently no authentication and access control mechanisms in the PowerLoom GUI. The GUI client assumes that is communicating with a trusted host over a secure network. Similarly, the PowerLoom server assumes that it is communicating with a friendly client that has full access to the server. In the future, we need to add security mechanisms which allow clients to be authenticated, and resources on the server to be made accessible to authorized users only. In addition, we need to implement encryption mechanisms so that clear text is not sent over insecure networks, potentially compromising sensitive data.

8.5.7 Multiple Users

Although the client/server model allows multiple GUI clients to concurrently share the same server, there is only very weak support for synchronizing clients and ensuring that users don't accidentally step on each other. We need to improve our infrastructure to handle notification of KB updates, add support for transactions and KB locking, and improve our caching mechanisms to detect when the GUI state is out of sync with respect to the server.

9 Ontosaurus

Ontosaurus is a Web-based KB browser that offers a convenient way to view the contents of PowerLoom knowledge bases from a standard Web browser. Whenever a user searches for an object or clicks on a hyperlink, Ontosaurus dynamically generates HTML pages describing the requested object and related information. The description will itself contain links to other relevant objects which the user can click on to quickly "surf" through a knowledge base.

Similar to the PowerLoom GUI (see Chapter 8 [PowerLoom GUI], page 86), Ontosaurus relies on a PowerLoom server that can handle HTTP requests. For this reason, it is currently only supported in the Java version of PowerLoom or in Lisp version that supports a Web server such as AServe or Portable AServe (e.g., Allegro CL).

To use Ontosaurus, do the following. Start PowerLoom in Java or a qualifying Lisp version. Once PowerLoom is up and running, issue the following command:

PL-USER |= (start-ontosaurus) Loading required system webtools Loading required system ontosaurus

PL-USER |=

The command also accepts a :port option to make the server listen to a different port. Once the Ontosaurus server is running, go to your Web browser and enter the following URL: http://localhost:9090/ploom/ontosaurus/ Substitute a fully qualified host name and different port if necessary. Ontosaurus comes with a short online help page and is otherwise self-explanatory.

Alternatively, the PowerLoom Web Archive available in

```
powerloom-x.y.z/native/java/lib/ploom.war
```

can be deployed in an Apache Tomcat server by copying it into the server installation's webapps directory. Ontosaurus can then connect to it at the above URL at the server port used by Tomcat.

10 Installation

10.1 System Requirements

To install and use PowerLoom, you'll approximately need the following amounts of disk space:

- 16 MB for the tarred or zipped archive file
- 70 MB for the untarred sources, tanslations, compiled Java files, and documentation
- 16 MB to compile a Lisp version
- 16 MB to compile the C++ version (without -g)
- 5 MB to compile the Java version (already included)

This means that you will need approximately 100 MB to work with one Lisp, one C++ and one Java version of PowerLoom in parallel. If you also want to experiment with the Lisp translation variant that uses structures instead of CLOS instances to implement STELLA objects, then you will need an extra 16 MB to compile that.

The full PowerLoom development tree is quite large, since for every STELLA source file there are three to four translated versions and as many or more compiled versions thereof. The actual PowerLoom libraries that you have to ship with an application, however, are quite small. For example, the Java jar files powerloom.jar and stella.jar are only 2.3 MB total (4 MB including Java sources). The dynamic C++ libraries libstella.so and liblogic.so compiled on a Linux platform, are about 8 MB total. Additionally, if you don't need all the different translations of PowerLoom, you can delete some of the versions to keep your development tree smaller See Section 10.6 [Removing Unneeded Files], page 109.

To run the Lisp version of PowerLoom, you will need an ANSI Common-Lisp (or at least one that supports CLOS and logical pathnames). We have successfully tested PowerLoom with Allegro-CL 4.2, 4.3, 5.0, 6.0 and 7.0, Macintosh MCL 3.0, 4.0 and 5.1, OpenMCL 1.0, Clozure CL 1.5, SBCL 0.9.4, 1.0.47, CMUCL 19c, 19e, LispWorks 4.4.6, CLisp 2.37, Lucid CL 4.1 (plus the necessary ANSI extensions and Mark Kantrowitz's logical pathnames implementation), and various others. Our main development platform is Allegro CL running under Sun Solaris and Linux or SBCL with Mac OS X. The closer your environment is to ours, the higher are the chances that everything will work right out of the box. Lisp development under Windows should also be no problem.

To run the C++ version of PowerLoom, you will need a C++ compiler (such as g^{++}) that supports templates and exception handling. We have successfully compiled and run PowerLoom with g^{++} 4.0 and later under Linux Redhat 8.0 & 9.0, SunOS and MacOS X, and with CygWin 5.0 and MinGW 5.0 under Windows 2000 and XP. Both CygWin and MinGW provide a GNU Unix environment, but MinGW can generate Windows executables that are fully standalone. We've also managed to compile PowerLoom under MS Visual C++, however, we never got the Boehm garbage collector to work. The GC claims to be very portable, so this should be solvable for somebody with good knowledge of MS Visual C++.

For the Java version, you will need Java JDK 1.6 or later. This is required to support the embedded server architecture for PowerLoom 4.x. We've run the Java version of PowerLoom on a variety of platforms without any problems.

Any one of the Lisp, C++, or Java implementations of PowerLoom can be used to develop your own PowerLoom-based applications. Which one you choose is primarily a matter of your application and programming environment. The Lisp and Java versions are comparable in speed, the C++ version is usually a factor of 2-3 faster than Lisp or Java.

10.2 Unpacking the Sources

Uncompress and untar the file powerloom-X.Y.Z.tar.gz (or unzip the file powerloom-X.Y.Z.zip) in the parent directory of where you want to install PowerLoom ('X.Y.Z' are place holders for the actual version numbers). This will create the PowerLoom tree in the directory powerloom-X.Y.Z/ (we will use Unix syntax for pathnames). All pathnames mentioned below will be relative to that directory which we will usually refer to as the "PowerLoom directory".

10.3 Lisp Installation

To install the Lisp version of PowerLoom, startup Lisp and load the file load-powerloom.lisp with:

```
(CL:load "load-powerloom.lisp")
```

The first time around, this will compile all Lisp-translated STELLA files before they are loaded. During subsequent sessions, the compiled files will be loaded right away.

By default, PowerLoom now uses the version that uses Lisp structs instead of CLOS objects to implement STELLA objects. If you do want to use the CLOS-based version instead do the following:

```
(CL:setq cl-user::*load-cl-struct-stella?* CL:nil)
(CL:load "load-powerloom.lisp")
```

Alternatively, you can edit the initial value of the variable ***load-cl-struct-stella?*** in the file **load-powerloom.lisp**. Using structs instead of CLOS objects greatly improves slot access speed, however, it may cause problems with incremental re-definition of STELLA classes (this is only an issue if you are developing your application code in the STELLA language. In that case, it is recommended to only use the struct option for systems that are in or near the production stage).

Once all the files are loaded, you should see a message similar to this:

```
PowerLoom 3.2.0 loaded.
Type '(powerloom)' to get started.
Type '(in-package "STELLA")' to run PowerLoom commands directly
  from the Lisp top level.
USER(2):
```

To reduce startup time, you might want to create a Lisp image that has all of PowerLoom preloaded.

Now type

(in-package "STELLA")

to enter the STELLA Lisp package where all the PowerLoom code resides. Alternatively, you can type

(powerloom)

which will bring up a PowerLoom listener that will allow you to execute PowerLoom commands.

IMPORTANT: All unqualified Lisp symbols in this document are assumed to be in the STELLA Lisp package. Moreover, the STELLA package does **NOT** inherit anything from the COMMON-LISP package (see the file sources/stella/cl-lib/cl-setup.lisp for the few exceptions). Hence, you have to explicitly qualify every Lisp symbol you want to use with CL:. For example, to get the result of the previous evaluation, you have to type CL:* instead of *.

10.4 C++ Installation

To compile the C++ version of PowerLoom, change to the native C++ directory of Power-Loom and run make like this:

% cd native/cpp/powerloom

% make

This will compile all PowerLoom and STELLA files as well as the C++ garbage collector. It will then generate static or dynamic libstella, liblogic and other library files in the directory native/cpp/lib which can be linked with your own C++-translated PowerLoom (or other) code. To test whether the compilation was successful, you can run PowerLoom from the top-level PowerLoom directory using the powerloom script (or powerloom.bat under a Windows command prompt):

```
% powerloom c++
Running C++ version of PowerLoom...
Initializing STELLA...
Initializing PowerLoom...
Welcome to PowerLoom 4.0.0
Copyright (C) USC Information Sciences Institute, 1997-2010.
PowerLoom comes with ABSOLUTELY NO WARRANTY!
Type '(copyright)' for detailed copyright information.
Type '(help)' for a list of available commands.
Type '(demo)' for a list of example applications.
Type 'bye', 'exit', 'halt', 'quit', or 'stop', to exit.
```

PL-USER |=

This will run various PowerLoom startup code and then bring up a PowerLoom command loop where you can execute commands. The c++ argument tells the script to run the C++ version of PowerLoom (which is also run by default as long as the C++ version was compiled). If the C++ version was not compiled or the java argument was given instead, the Java version of PowerLoom will be run.

Type

(demo)

to bring up a menu of available demos, type

```
(run-powerloom-tests)
```

to run the PowerLoom test suite, or type

exit

to exit PowerLoom.

10.5 Java Installation

Nothing needs to be done to install the Java version. Because Java class files are platform independent, they are already shipped with the PowerLoom distribution and can be found in the directory native/java and its subdirectories. Additionally, they have been collected into the file native/java/lib/powerloom.jar in the PowerLoom directory. To try out the Java version of PowerLoom, you can run PowerLoom from the top-level Power-Loom directory using the powerloom script (or powerloom.bat under a Windows command prompt):

```
% powerloom java
Running Java version of PowerLoom...
Initializing STELLA...
Initializing PowerLoom...
Welcome to PowerLoom 4.0.0
Copyright (C) USC Information Sciences Institute, 1997-2010.
PowerLoom comes with ABSOLUTELY NO WARRANTY!
Type '(copyright)' for detailed copyright information.
Type '(help)' for a list of available commands.
Type '(demo)' for a list of example applications.
Type 'bye', 'exit', 'halt', 'quit', or 'stop', to exit.
```

```
PL-USER |=
```

Similar to the C++ executable, this will run various PowerLoom startup code and then bring up a PowerLoom command loop where you can execute commands. Type

```
(demo)
```

to bring up a menu of available demos, type

```
(run-powerloom-tests)
```

to run the PowerLoom test suite, or type

```
exit
```

to exit PowerLoom.

10.6 Removing Unneeded Files

To save disk space, you can remove files that you don't need. For example, if you are not interested in the C++ version of PowerLoom, you can delete the directory native/cpp. Similarly, you can remove native/java to eliminate all Java-related files. You could do the same thing for the Lisp directory native/lisp, but (in our opinion) that would make it less convenient for you to develop new PowerLoom code that is written in STELLA. Finally, if you don't need any of the STELLA sources, you can delete the directory sources/stella. If you don't need local copies of the STELLA and PowerLoom documentation, you can delete parts or all of the directories sources/stella/doc and sources/logic/doc.

10.7 Installing PowerLoom Patches

If you already have an older version of PowerLoom installed, you can upgrade to the latest patch level by downloading incremental sets of patches instead of downloading the complete release. Patch files are usually significantly smaller than the complete release and patching an existing installation can also preserve local additions, deletions, or modifications. PowerLoom patch files are available from the same location as the full PowerLoom release.

Patches are currently only available in Unix diff format which requires the Unix patch utility to install them (the patch program should be readily available on most Unix systems, otherwise, you can get it for free from the Free Software Foundation).

Patch files follow the following naming convention: Suppose the current version of PowerLoom is 3.0.0. Then the patch file to update to the next patch level is called powerloom-3.0.0-3.0.1.diff.gz.

Important: Patch files are strictly incremental. Thus, to upgrade from version 3.0.0 to 3.0.2, you will need two patch files: one to go to version 3.0.1 and one to go from that to version 3.0.2; you will have to apply them in that sequence.

To find out the current version of your PowerLoom installation, look at the version string displayed when the powerloom function is called in Lisp, or when the C++ or Java program starts up.

Important: Before you apply any patches, you should always make a backup copy of your current PowerLoom installation to preserve any local modifications you made, in case something goes wrong.

To apply patches, copy the appropriate patch file to the top level of your PowerLoom installation directory. Suppose the patch file is called powerloom-3.0.0-3.0.1.diff.gz. You can apply the patches using the following command:

```
gunzip -qc powerloom-3.0.0-3.0.1.diff.gz | patch -p1
```

If you deleted some native PowerLoom files to save space, you can use the -f option to force patch to proceed even if files it needs to patch do not exist anymore (this is somewhat dangerous in case patch encounters some more serious problems). For example:

gunzip -qc powerloom-3.0.0-3.0.1.diff.gz | patch -p1 -f

To keep patch files small, PowerLoom patch files do not contain updated binary files that ship with the full release (such as Java class files, jar files and PDF documents). Those have to be regenerated either manually or with help of available Makefiles. The Lisp version of PowerLoom will automatically recompile the first time the updated system is loaded. To recompile the C++ installation follow the installation instructions given above. The Java version will need to be recompiled manually (better patch recompilation support might become available in the future).

11 Miscellaneous

This is a catch-all section for documented functions, methods and relations that haven't been categorized yet into any of the previous sections. They are in random order and many of them will never be part of the official PowerLoom interface. So beware!

- **2_d_element** (array (row INTEGER) (column INTEGER)) : [Method on 2_D_ARRAY] (LIKE (ANY-VALUE SELF)) Return the element of array at position [row, column]. 2_d_element (array (row INTEGER)) [Method on 2_D_FLOAT-ARRAY] (column integer)) : FLOAT Return the element of array at position [row, column]. 2_d_element-setter (array (value OBJECT)) [Method on 2_D_ARRAY] (row integer) (column integer)) : (Like (Any-value self)) Set the element of array at position [row, column] to value and return the result. 2_d_element-setter (array (value FLOAT)) [Method on 2_D_FLOAT-ARRAY] (row integer) (column integer)) : (like (Any-value self)) Set the element of array at position [row, column] to value and return the result. add-testing-example ((form CONS) [N-Command] (score PARTIAL-MATCH-SCORE)) : Add a query and score pair to the master list of testing examples add-training-example ((form CONS) [N-Command] (score PARTIAL-MATCH-SCORE)) : Add a query and score pair to the master list of training examples all-asserted-collection-members ((self OBJECT) [Function] (direct? BOOLEAN)) : ASSERTED-COLLECTION-MEMBERS-ITERATOR Return an iterator generating all asserted members of the collection self. If direct? is true, do not consider sub-collections. This is an iterator reimplementation of asserted-collection-members (which see). all-asserted-member-of-collection-supports ((member OBJECT) [Function] (collection OBJECT)) : ASSERTED-MEMBER-OF-COLLECTION-SUPPORTS-ITERATOR Allocate an iterator that generates all propositions that support that member is in collection. Finding one such support is enough for the original member-ofcollection? semantics (which see), however, we generalized it to allow us to handle all-proofs situations where we want to find all supports. This function generates the iterator which in each iteration produces the same *member* value but a potentially different supporting proposition and truth value. We set it up this way to be in mostly equivalent to asserted-collection-members.
- **all-asserted-types** ((*self* OBJECT)) : (CONS OF NAMED-DESCRIPTION) [Function] Return a set of all of the types that are asserted to be satisfied by *self*.

all-class-instances ((type SURROGATE)) : CONS [Fun Return a set of instances that belong to the class type.	nction]
all-cycles ((module MODULE) (local? BOOLEAN)) : (CONS OF CONS) [Fun Return a list of lists of descriptions that are provably co-extensional.	nction]
all-direct-subrelations ((relation NAMED-DESCRIPTION) [Fun (removeEquivalents? BOOLEAN)) : (CONS OF NAMED-DESCRIPTION) Return a set of relations that immediately specialize relation. If removeEquiva (recommended), don't include any relations equivalent to relation.	nction] alents?
all-direct-superrelations ((relation NAMED-DESCRIPTION) [Fun (removeEquivalents? BOOLEAN)) : (CONS OF NAMED-DESCRIPTION) Return a set of relations that immediately subsume relation. If removeEquiva (recommended), don't include any relations equivalent to relation.	nction] alents?
all-direct-types ((self OBJECT)) : (CONS OF LOGIC-OBJECT) [Fun Return a set of most specific types that are satisfied by self.	nction]
all-equivalent-relations ((relation NAMED-DESCRIPTION) [Fun (reflexive? BOOLEAN)) : (CONS OF NAMED-DESCRIPTION) Return a list of all relations equivalent to relation. If reflexive?, include relation the list.	nction] <i>tion</i> in
all-facts-of-instance ((self OBJECT) [Fun (includeunknownfacts? BOOLEAN) (elaborate? BOOLEAN)) : (LIST OF PROPOSITION) Return a list of all definite (TRUE or FALSE) propositions attached to self.	nction]
all-facts-of-n ((n INTEGER) &rest (instanceRefs NAME)): [N-Com (CONS OF PROPOSITION) This is a generalization of all-facts-of (which see). With $n = 0$ and on instance this command behaves just like all-facts-of. Otherwise, returns list of all definite (TRUE or FALSE) propositions that reference any of the ins listed in instanceRefs, plus if $n \ge 1$ all propositions that reference any instance are arguments of propositions collected in the previous step, plus if $n \ge 2$ on. That is, if we only consider binary propositions, this can be viewed as gr a graph with instances as its nodes and predicates as its arcs starting from to of seed instanceRefs to depth n -1. Caution: with a fully connected KB and enough n this could return the whole knowledge base. The returned propositions include those asserted to be true or false by defaul it does not include propositions that are found to be true only by running the engine. Facts inferred to be true by the forward chainer will be included. Hence returned list of facts may be longer in a context where the forward chainer has run then in one where it has not (see run-forward-rules).	a cons stances es that and so rowing the set d large ult, but e query ce, the
all-inconsistent-propositions ((module MODULE) [Fun (local? BOOLEAN)) : (ITERATOR OF PROPOSITION)	nction]

Iterate over all conceived propositions visible from *module* that have an inconsistent truth value. If *local*?, only return inconsistent propositions conceived locally in *module*.

all-instances ((module MODULE) (local? BOOLEAN)) : (ITERATOR OF [Function] LOGIC-OBJECT)

Iterate over all instances (or individuals) visible from *module*. Only instances that haven't been deleted will be considered. If *local*?, only return instances created locally in *module*.

all-locally-modified-propositions ((module MODULE)) : [Function] (ITERATOR OF PROPOSITION)

Iterate over all conceived propositions visible from *module* that had their truth value locally modified (initialized, asserted, retracted). Note, that this will always include all locally conceived propositions.

all-named-descriptions ((module MODULE) (local? BOOLEAN)) : [Function] (ITERATOR OF NAMED-DESCRIPTION)

Iterate over all named descriptions visible from *module*. If *local*?, return only named descriptions interned in *module*. If *module* is null, return all named descriptions interned everywhere.

all-named-instances ((module MODULE) (local? BOOLEAN)) : [Function] (ITERATOR OF LOGIC-OBJECT)

Iterate over all named instances (or individuals) visible from *module*. Only instances that haven't been deleted will be considered. If *local*?, only return instances created locally in *module*.

all-named-terms ((module MODULE) (local? BOOLEAN)) : (ITERATOR [Function] OF OBJECT)

Iterate over all named terms visible from *module*. A term can be an instance (or individual) as well as a description. Only terms that haven't been deleted will be considered. If *local*?, only return terms created locally in *module*.

all-propositions ((module MODULE) (local? BOOLEAN)) : (ITERATOR [Function] OF PROPOSITION)

Iterate over all conceived propositions visible from *module*. Only propositions that haven't been deleted will be considered. If *local*?, only return propositions conceived locally in *module*.

all-relation-values ((relation SURROGATE) (nMinusOneArguments CONS)) : CONS

Return a set of values that satisfy the relation relation (a surrogate) applied to nMi-nusOneArguments plus that last value.

- all-sentences-of ((instanceRef OBJECT)) : (CONS OF [Command] STRING-WRAPPER) Return a list of sentences describing facts about instanceRef.
- all-slot-value-types ((self LOGIC-OBJECT) (relation SURROGATE)) : [Function] (CONS OF NAMED-DESCRIPTION)

Return a set of the most specific types for fillers of the slot relation applied to self.

all-slot-values ((self LOGIC-OBJECT) (relation SURROGATE)) : CONS [Function] Return a set of values for the slot relation (a surrogate) applied to self (an object).

all-subrelations ((relation NAMED-DESCRIPTION) (removeequivalents? BOOLEAN)) : (CONS OF NAMED-DESCRIPTION) Return a set of all (named) relations that specialize relation.	[Function]
all-superrelations ((relation NAMED-DESCRIPTION) (remove quivalents? BOOLEAN)) : (CONS OF NAMED-DESCRIPTION) Return a set of all relations that subsume relation.	[Function]
<pre>all-taxonomic-types ((self OBJECT)) : (CONS OF NAMED-DESCRIPTION) Return a set of all of the types that are satisfied by self, using only asse upward taxonomic reasoning.</pre>	[Function] ertions and
<pre>all-terms ((module MODULE) (local? BOOLEAN)) : (ITERATOR OF OBJECT) Return a list of all terms visible from module. A term can be an instance (ual) as well as a description. Only terms that haven't been deleted will be of If local?, only return terms created locally in module.</pre>	
all-types ((self OBJECT)) : (CONS OF NAMED-DESCRIPTION) Return a set of all of the types that are satisfied by self.	[Function]
all-unnamed-terms ((module MODULE) (local? BOOLEAN)) : ITERATOR Iterate over all unnamed terms visible from module. A term can be an in individual) as well as a description. Only terms that haven't been delet considered. If local?, only return terms created locally in module.	
allocate-network-arrays (self [Method on NEURAL- (num-in INTEGER) (num-hidden INTEGER) (num-out INTEGER)) : Allocates array space for a neural network with given number of input, h output units.	1
allocate-network-arrays (self [Method on PROPOSITION-NEURAL- (num-in INTEGER) (num-hidden INTEGER) (num-out INTEGER)) : Allocates array space for a neural network with given number of input, h output units.	1
	1

- allocate-network-arrays (self [Method on CHAMELEON-NEURAL-NETWORK] (num-in INTEGER) (num-hidden INTEGER) (num-out INTEGER)) : Allocates array space for a neural network with given number of input, hidden and output units.
- allocate-network-arrays (self [Method on TENSORFLOW-NEURAL-NETWORK] (num-in INTEGER) (num-hidden INTEGER) (num-out INTEGER)) :

Allocates array space for a neural network with given number of input, hidden and output units.

allocate-supported-closure-iterator ((startnode CONS)) [Function] (allocateadjacencyiterator FUNCTION-CODE)

(filterfunction function-code)) : SUPPORTED-CLOSURE-ITERATOR

Similar to allocate-transitive-closure-iterator (which see), but return a SUPPORTED-CLOSURE-ITERATOR instead.

(filterFunction function-code)) : ITERATOR

Return an iterator that generates the transitive closure of applying iterators generated by *allocateAdjacencyIterator* to *startNode*. If *filterFunction* is non-null, that function is applied as a filter to each node generated (nodes filtered out still generate descendants, but they don't get returned).

- apply-ask (&body (body CONS)) : OBJECT [Macro]
 Execute a yes/no query composed of input-variables inputVariables and body
 queryBody. Before executing, bind variables to inputBindings (in sequence).
 (apply-ask inputVariables queryBody inputBindings)
- apply-kappa? ((description DESCRIPTION) (vector VECTOR)) : [Function] BOOLEAN

Apply (inherit) the description description to members of the vector vector. Return TRUE if no clash was detected. Constraint propagation happens only if it is enabled prior to calling apply-kappa?.

- apply-retrieve (&body (body CONS)) : OBJECT [Macro] Execute a query composed of io-variables variables and body queryBody. Before executing, bind variables to inputBindings (in sequence). If one variable is left unbound, returns a cons list of bindings of that variable. If two or more are unbound, returns a cons list of cons lists of bindings. Setting the option :singletons? to FALSE always returns a list of lists. Example call: (apply-retrieve variables queryBody inputBindings)
- arguments-unify-with-arguments? ((subProposition PROPOSITION) [Function] (referenceProposition PROPOSITION)) : BOOLEAN

Return TRUE if the arguments in proposition *subProposition* unify with those in *referenceProposition*. If one of the propositions is a HOLDS, the other one has to be also for unification to succeed.

ask-partial (&rest (proposition&options PARSE-TREE)) : FLOAT [N-Command] Similar to ask (which see), but return the highest partial match score for the supplied proposition instead of a truth value. If the option :MAXIMIZE-SCORE? is set to FALSE, return after the first partial match score has been generated.

```
asserted-collection-members ((self OBJECT) (direct? BOOLEAN)) : [Function]
LIST
```

List version of all-asserted-collection-members for backwards compatibility. This is called lots of places, including MEMBER-OF-specialist. If *self* is a native collection, a skolem collection, or a named description, return a list of asserted members of *self*, otherwise, return NULL. If direct?, don't look down is a hierarchies.

asserted-false? ((self PROPOSITION)) : BOOLEAN	[Function]
Return true if <i>self</i> has been asserted to be false.	
asserted-true? ((self proposition)) : BOOLEAN	[Function]
Return true if <i>self</i> has been asserted to be true.	

backward-propagate-cached-network-multi-proof [Function]

((proof JUSTIFICATION) (error FLOAT)) :

Recurse through :multiple-proofs antecedents guided by the current rule combination scheme.

backward-propagate-cached-network-proof ((proof JUSTIFICATION) [Function] (error FLOAT)) :

Propagate the error between proofs conclusion and the desired target value through proofs network and its antecedents, and adjust weights to decrease the error. Multiple iterations through forward/backward-propagate-cached-network-proof with updated top-level errors will train the involved networks to minimize the error as much as possible.

- **backward-propagate-error** (self (error FLOAT)) : [Method on NEURAL-NETWORK] Given a properly forward activated network self for the current set of inputs, and a training error between the current output and the goal value, backpropagate the error and update selfs vector of input errors. Reads output, hidden activations and weights and updates hidden errors and input errors.
- backward-propagate-error (self [Method on PROPOSITION-NEURAL-NETWORK] (error FLOAT)) :

Given a properly forward activated network *self* for the current set of inputs, and a training *error* between the current output and the goal value, backpropagate the error and update *selfs* vector of input errors. Reads output, hidden activations and weights and updates hidden errors and input errors.

backward-propagate-error (self [Method on CHAMELEON-NEURAL-NETWORK] (error FLOAT)):

Given a properly forward activated network *self* for the current set of inputs, and a training *error* between the current output and the goal value, backpropagate the error and update *selfs* vector of input errors. Reads output, hidden activations and weights and updates hidden errors and input errors.

backward-propagate-error (self [Method on TENSORFLOW-NEURAL-NETWORK] (error FLOAT)):

Given a properly forward activated network *self* for the current set of inputs, and a training *error* between the current output and the goal value, backpropagate the error and update *selfs* vector of input errors. Reads output, hidden activations and weights and updates hidden errors and input errors.

batch-backward-propagate-error (*self*) : [Method on NEURAL-NETWORK] Run backward propagation on the current input and target batch and store backpropagated errors in the input error batch.

batch-forward-propagate-inputs (self) :

[Method on NEURAL-NETWORK]

FLOAT-ARRAY

Run forward propagation on the current input batch and store outputs in the output batch.

:

batch-is-full? (*self*) : BOOLEAN [Method on NEURAL-NETWORK] Return true if input batch arrays have been filled to capacity.

batch-process-cached- [Method on NETWORK-PROOF-FORWARD-QUEUE] network-proof (queue (proof JUSTIFICATION))

Compute the same partial match score as the call to compute-partial-truth that generated *proof* (which is assumed to have been compacted with a call to compact-partial-proof-to-network-proof. The score will only be identical of course, if the various networks and their weights have not yet been updated during learning.

batch-process-cached- [Method on NETWORK-PROOF-BACKWARD-QUEUE] network-proof (queue (proof JUSTIFICATION))

Queue and process operations for update-network-weights for proof.

Queue and process operations for update-network-weights for proof.

batch-update-network-weights (*self*) : [Method on NEURAL-NETWORK] Run weight updates for the current input and target batches.

bottom? ((self OBJECT)) : BOOLEAN Return TRUE if self is the undefined individual BOTTOM.

Build a neural network for the proposition *prop* and link them. This builds a two-layer perceptron network whose input nodes are activated by the truth of *props* arguments and whose output node computes the truth of *prop*.

Build a neural network for the proposition *prop*. This builds a two-layer perceptron network whose input nodes are activated by the truth of *props* arguments and whose output node computes the truth of *prop*.

Build a neural network for the proposition *prop*. This builds a two-layer perceptron network whose input nodes are activated by the truth of *props* arguments and whose output node computes the truth of *prop*.

Build a neural network for the proposition *prop*. This builds a two-layer perceptron network whose input nodes are activated by the truth of *props* arguments and whose output node computes the truth of *prop*.

build-proposition- [Method on TENSORFLOW-BATCH-NEURAL-NETWORK]
network (self (prop PROPOSITION))

Build a neural network for the proposition *prop*. This builds a two-layer perceptron network whose input nodes are activated by the truth of *props* arguments and whose output node computes the truth of *prop*.

- call-all-facts-of ((instanceRef OBJECT)) : (LIST OF PROPOSITION) [Command] Return a list of all definite (TRUE or FALSE) propositions that reference the instance instanceRef.
- call-ask ((query OBJECT)) : TRUTH-VALUE [Function]
 Callable version of ask (which see). Accepts queries specified by a query iterator, or specified as a CONS-list of arguments as they would be supplied to ask. Raises LOGIC-EXCEPTIONs in case of illegal queries and logical expressions.
- call-defconcept ((arguments CONS)) : NAMED-DESCRIPTION [Function] Callable version of the defconcept command (which see). Expects the same arguments as defconcept but supplied as a list.
- call-deffunction ((arguments CONS)) : NAMED-DESCRIPTION [Function] Callable version of the deffunction command (which see). Expects the same arguments as deffunction but supplied as a list.
- call-defobject ((arguments CONS)) : LOGIC-OBJECT [Function]
 Callable version of the defobject command (which see). Expects the same arguments
 as defobject but supplied as a list.
- call-defproposition ((arguments CONS)) : PROPOSITION [Function] Callable version of the defproposition command (which see). Expects the same arguments as defproposition but supplied as a list.
- call-defrelation ((arguments CONS)) : NAMED-DESCRIPTION [Function] Callable version of the defrelation command (which see). Expects the same arguments as defrelation but supplied as a list.
- call-propagate-constraints ((context CONTEXT)) : [Function] OBSOLETE: use call-run-forward-rules instead.
- call-retrieve ((query OBJECT)) : QUERY-ITERATOR [Function] Callable version of retrieve (which see). Accepts queries specified by a query iterator, or specified as a CONS-list of arguments as they would be supplied to retrieve. Raises LOGIC-EXCEPTIONs in case of illegal queries and logical expressions.
- call-retrieve-partial ((query OBJECT)) : QUERY-ITERATOR [Function] Callable version of retrieve-partial (which see). Accepts queries specified by a query iterator, or specified as a CONS-list of arguments as they would be supplied to retrieve-partial. Raises LOGIC-EXCEPTIONs in case of illegal queries and logical expressions.

<pre>call-run-forward-rules ((context CONTEXT) (local? BOOLEAN) (force? BOOLEAN)) : Callable implementation for run-forward-rules (which see).</pre>	[Function]
<pre>call-set-inference-level ((levelKeyword KEYWORD) (module MODULE)) : KEYWORD Set the inference level of module to the level specified by levelKeyword. I NULL and we are inside a query, set the level of the current query iterator. set the level globally.</pre>	
<pre>chameleon-ignored-value-relation? ((x OBJECT)) : BOOLEAN Return TRUE if x is an explicitly marked as ignored or a vector relation also marked as a truth value relation.</pre>	[Function] that is not
chameleon-partial-match-mode? () : BOOLEAN Return TRUE if a query is computing Chameleon partial matches.	[Function]
chameleon-primitive-value-relation? ((x OBJECT)) : BOOLEAN Return TRUE if x is an explicitly marked primitive value relation.	[Function]
chameleon-truth-value-relation? ((x OBJECT)) : BOOLEAN Return TRUE if x is an explicitly marked truth value relation or otherwise to be ignored.	[Function] not known
chameleon-vector-relation? ((x OBJECT)) : BOOLEAN Return TRUE if x is an explicitly marked vector relation.	[Function]
class? ((<i>objectRef</i> OBJECT)) : BOOLEAN Return TRUE if <i>objectRef</i> denotes a class.	[Function]
clear-batch-arrays (self): [Method on NEURAL- Clear all currently batched inputs (with keys) and associated target value	-
coerce-to-instance ((self OBJECT) (original OBJECT)) : LOGIC-OBJECT Return the logic instance referred to by self.	[Function]
<pre>coerce-to-instance-or-literal ((self OBJECT) (original OBJECT)) : OBJECT Return the logic instance referred to by self, or self if it is a literal (e.g number) that can't be coerced.</pre>	[Function]
coerce-to-vector ((self OBJECT)) : VECTOR Return a vector containing the elements in self. Coerce each element of s logic object or literal.	[Function] self to be a
collection? (($objectRef$ OBJECT)) : BOOLEAN Return TRUE if $objectRef$ denotes a relation or a class.	[Function]
<pre>combine-multiple-match-scores ((scores (CONS OF FLOAT-WRAPPER))) : FLOAT Combine partial match scores from alternative :multiple-proofs scores av the current *rule-combination* strategy.</pre>	[Function] ccording to

compact-partial-proof-to-network-proof ((proof JUSTIFICATION)) [Function] : JUSTIFICATION

Convert proof into a compacted network tree form that only contains :AND, :OR, :MULTI and :PRIMITIVE nodes (some of which such as instance-of might contain further antecedents if they were computed by specialists, for example).

conceive-inverted-proposition ((prop PROPOSITION)) : [Function]

PROPOSITION

Return the simplest inversion of prop, trying to reuse existing negations or negated arguments of prop if possible.

conceive-term ((tree OBJECT)) : OBJECT [Command] tree is a term expression (a string or an s-expression), or is a class reference (a symbol or surrogate). Return a (possibly newly-conceived) term representing the internalized representation of that term.

conjoin-truth-values ((tv1 TRUTH-VALUE) (tv2 TRUTH-VALUE)) : [Function] TRUTH-VALUE

Return the logical conjunction of truth values tv1 and tv2.

consify (self) : CONS

[Method on JUSTIFICATION]

Return a CONS tree representation of the proof self. Each proof step is represented as a CONS tree of the form (<proposition> (<key> <value>...) <antecedent>...) where each <antecedent> is a CONS tree representing a subproof. The consification follows the original proof structure literally, i.e., no uninteresting nodes such as patterns or AND-introductions are suppressed.

consify (self) : CONS

[Method on QUERY-ITERATOR] Generate all solutions for the query self, and collect them into a cons list of result tuples. If :SINGLETONS? TRUE, collect a list of atoms rather than a list of lists for tuples of arity=1.

consify (self) : CONS [Method on QUERY-SOLUTION-TABLE] Collect all solutions of self into a cons list and return the result.

consify-cached-query-solutions ((queryIterator QUERY-ITERATOR) [Function] (truthValues? BOOLEAN) (justifications? BOOLEAN)) : CONS CONS

Collect queryIterators current solutions into a list of CONS tuples. Only collect output values that have been bound as a result of the query, that is exclude any bindings provided as initial values. If truthValues?, also return a list of truth values for each solution (NIL otherwise). If *justifications*? and *justifications* are currently being recorded, also return a list of justifications for each solution (NIL otherwise). Despite the name, this will also work for regular, non-cached queries.

consify-current-solutions (self) : CONS [Method on QUERY-ITERATOR] Collect the current solutions of *self* into a cons list of result tuples. If :SINGLETONS? TRUE, collect a list of atoms rather than a list of lists for tuples of arity=1.

consify-justification ((self JUSTIFICATION) (style KEYWORD)) : CONS	[Function]
Return a CONS tree representation of the proof self. Each proof s as a CONS tree of the form (<proposition> (<key> <value>) <ant each <antecedent> is a CONS tree representing a subproof. style ind in the proof tree should be suppressed. :RAW preserves the original :VERBOSE keeps AND- introductions but suppresses all auxiliary (such as pattern nodes, and :BRIEF additionally suppresses AND-in</antecedent></ant </value></key></proposition>	eccedent>) where dicates what nodes structure literally, (non-logical) nodes
constant-proposition? ((self PROPOSITION)) : BOOLEAN Return true if self is a constant such as TRUE or FALSE.	[Function]
constant? (($objectRef$ OBJECT)) : BOOLEAN Return TRUE if $objectRef$ denotes a literal or scalar.	[Function]
copy (self) : (LIKE SELF) [Method of Return a copy of the proof starting at self. Allocates all new justified structure-shares other information such as propositions and substi-	
<pre>copy-float-values-to-buffer ((values OBJECT)</pre>	
create ((name GENERALIZED-SYMBOL) &rest (type GENERALIZED-SYMBOL)) : OBJECT Create a logic object with name name and return it. If type is all that the object belongs to that type.	[N-Command] so supplied, assert
<pre>create-2_d_array ((nof-rows INTEGER) (nof-columns INTEGER) &rest (values OBJECT)) : 2_D_ARRAY Create a two-dimensional array with nof-rows rows and nof-colum initialize it in row-major-order from values. Missing values will be pre- extraneous values will be ignored.</pre>	
<pre>create-2_d_float-array ((nof-rows INTEGER)</pre>	mns columns, and
create-float-vector (&rest (values FLOAT)) : FLOAT-VECTOR Return a vector containing values, in order.	[Function]
create-marker-storage ((supportRecall? BOOLEAN)) : MARKER-TABLE	[Function]
Beturn a new marker storage object used to remember with (shipete have been

Return a new marker storage object, used to remember with objects have been marked. If *supportRecall?* is set, then the iterator recall-marked-objects can be invoked on the new marker storage object.

create-vector (&rest (values OBJECT)) : VECTOR Return a vector containing values, in order.	[Function]
current-batch-size (self) : INTEGER Return the number of currently batched inputs.	[Method on NEURAL-NETWORK]
current-inference-level () : NORMAL-INFERENCE-L Return the current inference level that is active in module, or, otherwise, globally.	-
<pre>debug-id-setter (self (id STRING)) : Set the debug ID of self to id. If id is NULL, simply increment it appropriately.</pre>	[Method on QUERY-ITERATOR use the current ID counter and
default-false? ((self PROPOSITION)) : BOOLEAN Return true if self is default false.	[Function]
default-true? ((<i>self</i> PROPOSITION)) : BOOLEAN Return true if <i>self</i> is default true.	[Function]
default-truth-value? ((self TRUTH-VALUE)) : BOOLE Return TRUE if self is a default truth value.	AN [Function]
define-arithmetic-operation-on-wrappers ((nam (operation-name SYMBOL)) : OBJECT	e symbol) [Macro]

Defines name as an arithmetic comparision operation using the test test-name. It will take two wrapped number parameters and return a wrapped number. The code will use the appropriate test for the specific subtype of wrapped number actually passed in, and return the appropriate subtype of wrapped number based on the normal arithmetic contagion rules.

For example, if both input parameters are wrapped integers then the output will be a wrapped integer. If the inputs are a wrapped integer and a wrapped float then the output will be a wrapped float, etc.

```
define-arithmetic-test-on-wrappers ((name SYMBOL) [Macro]
(test-name SYMBOL)) : OBJECT
```

Defines *name* as an arithmetic comparision operation using the test *test-name*. It will take two wrapped number parameters and return a **boolean**. The code will use the appropriate test for the specific subtype of wrapped number actually passed in.

```
define-computed-constraint ((name SYMBOL) (var-list CONS) [Macro]
(constraint-test CONS) &body (position-computations CONS)): OBJECT
```

Defines name to be a constraint computation which uses constraint-test to determine if a fully bound set of variables satisfies the constraint. The forms in positioncomputations are used to compute the value for each of the positions. All such computations must set the variable value to be the result computed for the missing position. Setting value to null for any such computation means that that particular argument cannot be computed from the others. The input variables in var-list will be bound to the N arguments to the constraint. The generated function will return a Stella Object and take as inputs the values of the N arguments to the constraint. A value of null means that the value is not available. If all arguments are not null, then the return value will be a Stella wrapped boolean indicating whether the constraint is satisified or not. If more than one input value is null, then this constraint code will not be called.

delete-neural-network (self) : Unlink the network self from its asso	[Method on NEURAL-NETWORK] ociated proposition and mark it as deleted.
	[Method on PROPOSITION-NEURAL-NETWORK] ociated proposition and mark it as deleted.
	[Method on CHAMELEON-NEURAL-NETWORK] ociated proposition and mark it as deleted.
	[Method on TENSORFLOW-NEURAL-NETWORK] ociated proposition and mark it as deleted.
delete-neural-networks () : Eliminate all neural networks and rem examples.	[Command] nove any connections to propositions and training
deleted? (self) : BOOLEAN Return trun if self has been deleted.	[Method on NEURAL-NETWORK]
deleted? (self) : BOOLEAN Return trun if self has been deleted.	[Method on PROPOSITION-NEURAL-NETWORK]
deleted? (self) : BOOLEAN Return trun if self has been deleted.	[Method on CHAMELEON-NEURAL-NETWORK]
deleted? (self) : BOOLEAN Return trun if self has been deleted.	[Method on TENSORFLOW-NEURAL-NETWORK]
	BJECT [Function] objects are replaced by their generated parse- ert the result of a retrieval query into a regular
describe-object (self (stream OUTPUT-STREAM) (mo Prints a description of self to stream Used by describe.	[Method on NAMED-DESCRIPTION] de KEYWORD)) : stream. mode can be :terse, :verbose, or :source.
description-name (self) : SYMBOL Return the name of the description s	[Method on NAMED-DESCRIPTION]
description-name (self) : SYMBOL Return the name of the description s	[Method on DESCRIPTION] self, if it has one.
description? ((self OBJECT)) : BOOLEA Return TRUE if self is a description	

<pre>destroy-instance ((self OBJECT)) : [Destroy all propositions that reference self, and mark it as deleted?, thereb it invisible within class extensions.</pre>	Function] by making
<pre>destroy-object ((self OBJECT)) : [Destroy self which can be a term or a proposition. Destroy all proposit reference self and mark it as deleted? (thereby making it invisible wit extensions).</pre>	
destroy-proposition ((proposition PROPOSITION)) : PROPOSITION [Retract and destroy the proposition proposition. Recursively destroy all pro- that reference proposition. Also, destroy all satellite propositions of propos	-
<pre>destroy-term ((self LOGIC-OBJECT)) : Destroy all propositions that reference self, and mark it as deleted?, thereb it invisible within class extensions. Unlink descriptions from native relation</pre>	
<pre>direct-superrelations ((self RELATION)) : (ITERATOR OF (LIKE</pre>	[Function]
disabled-powerloom-feature? ((feature KEYWORD)) : BOOLEAN [Return true if the STELLA feature is currently disabled.	[Function]
disjoin-truth-values ((<i>tv1</i> TRUTH-VALUE) (<i>tv2</i> TRUTH-VALUE)) : [TRUTH-VALUE Return the logical disjunction of truth values <i>tv1</i> and <i>tv2</i> .	[Function]
disjoint-terms? (($d1$ DESCRIPTION) ($d2$ DESCRIPTION)) : BOOLEAN [Return TRUE if $d1$ and $d2$ belong to disjoint partitions.	Function]
do-clear-instances ((module MODULE)) : [Function version of clear-instances that evaluates its argument.	Function]
do-save-module ((module MODULE) (store OBJECT)) : [Save module to the persistent store store which can either be an output str persistent OBJECT-STORE.	Function] ream or a
empty? (self) : BOOLEAN [Method on QUERY-SOLUTIO Return TRUE if self has zero entries.	N-TABLE]
empty? (self) : BOOLEAN [Method on FLOAT- Return TRUE if self has length 0.	-VECTOR]
enabled-powerloom-feature? ((feature KEYWORD)) : BOOLEAN [Return true if the STELLA feature is currently enabled.	[Function]
ensure-chameleon-ontology () : [C Ensure the chameleon.plm ontology file has been loaded (assumes it exis current load path).	command] sts in the

estimated-length (self) : INTEGER

Return the estimated length of the sequences in <i>self</i> , which could be too large if s of the members have been deleted.	ome
evaluate-proposition ((self PROPOSITION)) : [Funct Evaluate self against its arguments, possibly resulting in the setting or changin its truth value.	-
evaluation-state ((proposition PROPOSITION)) : KEYWORD [Funct Return :POSTED if proposition is on the evaluation queue for *context*, :EVA ATED if has been evaluated, or NULL if it has never been evaluated.	-
evaluation-state-setter ((proposition PROPOSITION) [Funct (state KEYWORD)) : Record the evaluation state of proposition.	tion]
execute-all (queue) : [Method on NETWORK-PROOF-QUE Execute queued ops in queue until there is nothing more to do.	eue]
explain-proposition ((prop PROPOSITION) (style KEYWORD)[Funct (maxdepth INTEGER) (stream OUTPUT-STREAM)) : Print an explanation for prop if there is one. This will only happen for forw chained propositions.	1
explain-why ((label STRING) (style KEYWORD) (maxdepth INTEGER) [Funct (stream OUTPUT-STREAM)) : Programmer's interface to WHY function.	tion]
explain-whynot ((label STRING) (style KEYWORD) [Funct (maxdepth INTEGER) (summary? BOOLEAN) (stream OUTPUT-STREAM)) Programmer's interface to the WHYNOT function.	
false-truth-value? ((self TRUTH-VALUE)) : BOOLEAN[FunctReturn TRUE if self represents some form of falsehood.	tion]
false? ((self PROPOSITION)) : BOOLEAN [Funct Return true if self is false (or default-false if we are considering default assertion)	-
fetch-duplicate-proposition (store (prop PROPOSITION)) : PROPOSITION [Method on OBJECT-STOC Fetch a duplicate of prop if defined by store. EXPERIMENTAL! The exact seman of this still needs to be worked out. This needs to be appropriately specialized actual OBJECT-STORE implementations.	ntics
fetch-instance (store (name OBJECT)) : OBJECT [Method on OBJECT-STO Fotch the instance identified by name (a string or sumbal) from store and return	DRE]

Fetch the instance identified by name (a string or symbol) from store and return it as an appropriate logic object. This needs to be appropriately specialized on actual OBJECT-STORE implementations.

[Method on PAGING-INDEX]

fetch-relation (store (name OBJECT)) : [Method on OBJECT-STORE] NAMED-DESCRIPTION

Fetch the relation identified by name (a string or symbol) from store and return it as a named description. This needs to be appropriately specialized on actual OBJECT-STORE implementations.

- fill-array (self & rest (values OBJECT)) : [Method on 2_D_ARRAY] Fill the two-dimensional array self in row-major-order from values. Missing values will retain their old values, extraneous values will be ignored.
- fill-array (self & rest (values FLOAT)) : [Method on 2_D_FLOAT-ARRAY] Fill the two-dimensional array self in row-major-order from values. Missing values will retain their old values, extraneous values will be ignored.
- finalize-objects () :

[Function] Finalize all currently unfinalized objects. The user-level entry point for this is (process-definitions).

find-direct-supers-and-subs ((self DESCRIPTION) [Function] (onlysupers? BOOLEAN)) : (CONS OF DESCRIPTION) (CONS OF DESCRIPTION) (CONS OF DESCRIPTION)

Classify self and return three values, its direct supers, direct subs, and a list of equivalent descriptions. Setting supersOnly? may speed up the computation (perhaps by a lot). If description is nameless and has no dependent propositions, then it is automatically removed from the hierarchy after classification.

find-direct-supers-of-instance ((self OBJECT)) : (CONS OF [Function] LOGIC-OBJECT)

Classify self and return a list of most specific named descriptions among all descriptions that it satisfies.

- find-instance ((instanceRef OBJECT)) : OBJECT [N-Command] Return the nearest instance with name *instanceRef* visible from the current module. instanceRef can be a string, symbol, or surrogate. If instanceRef is a surrogate, the search originates in the module the surrogate was interned in.
- find-rule ((ruleName NAME)) : PROPOSITION [N-Command] Search for a rule named ruleName. Like get-rule, but find-rule implicity quotes its input argument.
- forward-propagate-cached-network-from-justification [Function] ((just justification)) : FLOAT

Locally forward-propagate the network associated with just based on previously cached positive-scores of antecedents.

forward-propagate-cached-network-proof ((proof JUSTIFICATION)) [Function] : FLOAT

Compute the same partial match score as the call to compute-partial-truth that generated proof (which is assumed to have been compacted with a call to compact-partial-proof-to-network-proof. The score will only be identical of course, if the various networks and their weights have not yet been updated during learning.

- forward-propagate-inputs (self) : FLOAT [Method on NEURAL-NETWORK] Activates the current inputs of the network self to compute its output. Sets selfs output slot and returns the computed value. Reads input activations and weights and updates hidden and output activations.
- forward-propagate-inputs (self): [Method on PROPOSITION-NEURAL-NETWORK] FLOAT

Activates the current inputs of the network *self* to compute its output. Sets *selfs* **output** slot and returns the computed value. Reads input activations and weights and updates hidden and output activations.

forward-propagate-inputs (self): [Method on CHAMELEON-NEURAL-NETWORK] FLOAT

Activates the current inputs of the network *self* to compute its output. Sets *selfs* **output** slot and returns the computed value. Reads input activations and weights and updates hidden and output activations.

forward-propagate-inputs (self): [Method on TENSORFLOW-NEURAL-NETWORK] FLOAT

Activates the current inputs of the network *self* to compute its output. Sets *selfs* **output** slot and returns the computed value. Reads input activations and weights and updates hidden and output activations.

Activates the current inputs of the network *self* to compute its output. Sets *selfs* **output** slot and returns the computed value. Reads input activations and weights and updates hidden and output activations.

function? ((relationRef OBJECT)) : BOOLEAN[Function]Return TRUE if relationRef references a function.[Function]

generate-expression ((self OBJECT)

[Function]

(canonicalizevariablenames? BOOLEAN)) : OBJECT

- Return an s-expression representing the source expression for self.
- generate-specialized-term (self) : OBJECT [Method on LOGIC-THING] Method to generate a specialized term for self. This is designed to allow for extension of the term generation code to cover other types of objects for the logic. This particular method will signal an error unless there is a surrogate-value-inverse link set.
- get-cached-network-proof ((example TRAINING-EXAMPLE)) : [Function] JUSTIFICATION

Variant of create-cached-network that takes a training example, runs its cons query, and stores a compacted version of the associated proof tree as the examples cached solution which will also be returned. If a cached and up-to-date solution already exists, it will be returned instead.

get-chameleon-module () : MODULE Return the namespace module for Chameleon relations	[Function]
get-class ((instanceRef OBJECT)) : LOGIC-OBJECT Return the nearest class with name instanceRef visible from the cur instanceRef can be a string, symbol, or surrogate. If instanceRef is a s search originates in the module the surrogate was interned in.	
get-forward-justifications ((proposition PROPOSITION)) : (LIST OF FORWARD-JUSTIFICATION) Return propositions forward justifications.	[Function]
get-instance ((instanceRef OBJECT)) : OBJECT Return the nearest instance with name instanceRef visible from the cu instanceRef can be a string, symbol, or surrogate. If instanceRef is a s search originates in the module the surrogate was interned in.	
get-justification-neural-network ((just JUSTIFICATION)) : NEURAL-NETWORK Return the neural network associated with an :AND or :OR justification error if the associated proposition is not linked to a neural network.	[Function] ion. Raise an
get-module ((moduleRef OBJECT)) : MODULE Return a module named moduleRef.	[Function]
get-neural-network-proposition (self): [Method on NEURA PROPOSITION Return the proposition linked to self.	AL-NETWORK]
get-neural-network-proposition [Method on PROPOSITION-NEURA (self) : PROPOSITION Return the proposition linked to self.	AL-NETWORK]
get-neural-network-proposition [Method on CHAMELEON-NEURA (self) : PROPOSITION Return the proposition linked to self.	AL-NETWORK]
get-neural-network-proposition [Method on TENSORFLOW-NEURA (self) : PROPOSITION Return the proposition linked to self.	AL-NETWORK]
get-one-supported-forward-justification ((proposition PROPOSITION)) : FORWARD-JUSTIFICATION Return one of propositions forward justifications supported in the curre	[Function] ent context.
get-proposition-neural-network ((prop PROPOSITION) (error? BOOLEAN)) : NEURAL-NETWORK Return the neural network associated with prop. If error?, raise an e cannot be found, otherwise, simply return NULL.	[Function] exception if it

- get-relation ((instanceRef OBJECT)) : LOGIC-OBJECT [Function] Return the nearest relation with name instanceRef visible from the current module. instanceRef can be a string, symbol, or surrogate. If instanceRef is a surrogate, the search originates in the module the surrogate was interned in.
- get-self-or-prototype ((instanceRef OBJECT)) : LOGIC-OBJECT [Function] Used to convert a computation to reference so-called template slots rather than own slots: If instanceRef denotes a class, return a prototype of that class. Otherwise, return instanceRef.
- get-slot-maximum-cardinality ((self LOGIC-OBJECT) [Function] (relation SURROGATE)) : INTEGER Return a maximum value for the number of fillers of relation relation (a surrogate) applied to the instance self (an object).
- get-slot-minimum-cardinality ((self LOGIC-OBJECT) [Function] (relation SURROGATE)) : INTEGER

Return a minimum value for the number of fillers of relation *relation* (a surrogate) applied to the instance *self* (an object).

- get-slot-value ((self LOGIC-OBJECT) (relation SURROGATE)) : OBJECT [Function] Return a single value for the slot relation (a surrogate) applied to self (an object).
- get-slot-value-type ((self LOGIC-OBJECT) (relation SURROGATE)) : [Function] NAMED-DESCRIPTION

Return a most specific type for fillers of the slot relation (a surrogate) applied to self. If there is more than one, pick one.

get-supported-forward-justifications [Function] ((proposition PROPOSITION)) : (LIST OF FORWARD-JUSTIFICATION) Return all of propositions forward justifications supported in the current context.

- get-tensorflow-callback ((name SYMBOL)) : FUNCTION-CODE [Function] Access the TensorFlow callback code registered under name.
- get-vector-argument-spec (self (arg OBJECT)) : [Method on NEURAL-NETWORK] OBJECT

Generate a single argument spec for arg that can be used for set-vector-inputvalues. arg can either be a proposition or justification.

get-vector-argument-spec (self [Method on VECTOR-NEURAL-NETWORK] (arg OBJECT)) : OBJECT

Generate a single argument spec for arg that can be used for set-vector-inputvalues. arg can either be a proposition or justification.

get-vector-argument-spec (self [Method on TENSORFLOW-NEURAL-NETWORK] (arg OBJECT)) : OBJECT

Generate a single argument spec for arg that can be used for set-vector-input-values. arg can either be a proposition or justification.

get-vector-argument-spec [Method on TENSORFLOW-BATCH-NEURAL-NETWORK] (self (arg OBJECT)) : OBJECT

Generate a single argument spec for arg that can be used for set-vector-inputvalues. arg can either be a proposition or justification.

get-visible-clash-exceptions ((*incoherentProp* PROPOSITION)) : [Function] (CONS OF EXCEPTION-RECORD)

Return the set of clash exceptions for *incoherentProp* that are visible from the current context. These are recorded most-recent first in order of occurrance.

get-why-justification ((label STRING)) : JUSTIFICATION [Function] Returns the current WHY justification. May also throw one of the following subtypes of EXPLAIN-EXCEPTION: EXPLAIN-NO-QUERY-EXCEPTION EXPLAIN-NO-SOLUTION-EXCEPTION EXPLAIN-NO-MORE-SOLUTIONS-EXCEPTION EXPLAIN-NOT-ENABLED-EXCEPTION EXPLAIN-NO-SUCH-LABEL-EXCEPTION EXPLAIN-QUERY-TRUE-EXCEPTION

get-whynot-justifications ((query QUERY-ITERATOR) [Function] (label STRING) (mapping EXPLANATION-MAPPING)) : (LIST OF JUSTIFICATION)

Programmer's interface to WHYNOT function. Derive justifications why query failed, or, if *label* was supplied as non-NULL, lookup its justification relative to *mapping* and return the result.

has-forward-justifications? ((proposition PROPOSITION)) : [Function] BOOLEAN

Return TRUE if proposition has any viable forward justifications.

has-supported-forward-	justifications?

((proposition proposition)) : BOOLEAN

Return TRUE if *proposition* has any forward justifications supported by the current context.

- has-vector-arguments? (self) : BOOLEAN [Method on NEURAL-NETWORK] Return TRUE if self has at least one vector input argument.
- has-vector-arguments? (self): [Method on VECTOR-NEURAL-NETWORK] BOOLEAN

Return TRUE if self has at least one vector input argument.

have-a	ctive-object-stores? () : BOOLEAN	[Function]
\mathbf{R}	eturn TRUE if we have at least one object store opened/linked into	PowerLoom,
w	hich changes some index access routines to be considerate of that.	

help-compute-argument-index ((self NEURAL-NETWORK) [Function] (arg PROPOSITION) (kind KEYWORD)) : INTEGER

 $Memoizable \ helper \ function \ for \ {\tt truth-value-argument-index} \ and \ friends.$

Helper function for print-concept-outline

- ignored-value-argument? (self [Method on NEURAL-NETWORK] (arg PROPOSITION)) : BOOLEAN Return TRUE if the partial truth value of arg will be ignored for selfs inputs. This top-level method only looks at arg and ignores self.
- in-dialect ((dialect NAME)) : KEYWORD [N-Command] Change the current logic dialect to dialect. Currently supported dialects are KIF, STELLA, and PREFIX-STELLA. The STELLA dialects are not recommended for the construction of knowledge bases, they are mainly used internally by PowerLoom.
- inconsistent-truth-value? ((self TRUTH-VALUE)) : BOOLEAN [Function] Return TRUE if self represents INCONSISTENT.
- inconsistent? ((self PROPOSITION)) : BOOLEAN [Function] Return true if self is inconsistent (true and false).

Initialize the weights of the neural network self - eiher randomly or from a saved state.

Insert value identified by key into self. If a solution with that key already exists, destructively modify it with the slot values of value. This is necessary to preserve the order of solutions in self.

- **invert-truth-value** ((*self* TRUTH-VALUE)) : TRUTH-VALUE [Function] Return the logical negation of *self*.
- just-in-time-inference-cache? ((self CONTEXT)) : BOOLEAN [Function] Return true if self is the JIT cache of some world state.
- known-truth-value? ((self TRUTH-VALUE)) : BOOLEAN [Function]
 Return TRUE if self is a known truth value, that is either TRUE or FALSE, but not
 UNKNOWN, INCONSISTENT, etc.
- length (self) : INTEGER
 [Method on QUERY-SOLUTION-TABLE]

 Return the number of entries in self.
- **link-neural-network** (*self* (*prop* **PROPOSITION**)) : [Method on **NEURAL-NETWORK**] Link the network *self* to its associated proposition *prop*.

Link the network *self* to its associated proposition *prop*.

	-neural-network (self (prop PROPOSITION)) : Link the network self to its associate	[Method on CHAMELEON-NEURAL- d proposition <i>prop</i> .	NETWORK]
	-neural-network (self (prop PROPOSITION)) : Link the network self to its associate	[Method on TENSORFLOW-NEURAL- d proposition <i>prop</i> .	NETWORK]
list [.]	-features () : LIST Return a list containing two lists, a lis a list of all available PowerLoom feat	t of currently enabled PowerLoom fe	[Command] atures, and
list	ify (<i>self</i>) : LIST Just like QUERY-ITERATOR.consify b	[Method on QUERY- out return a LIST instead.	-ITERATOR]
	-cmd-line-files () : Loads all PowerLoom files specified of PowerLoom files in those directories still have unprocessed command line right of the last argument that starts	n the command line. If directories ar are loaded. Since when this is called args, this only looks at files which	d we might
load-	-command-eval-phase ((tree OBJE Analyze a command tree in a load fil		[Function] processed.
	-directory ((directory STRING)) : Load all PowerLoom files (*.plm) in a		[Command]
	-stream ((stream INPUT-STREAM) $\&$ Read logic commands from stream an (which see for a description of option	d evaluate them. Does the actual wo	[Function] ork for load
load-	-stream-in-module ((stream INPU	T-STREAM) (module module))	[Function]
	: Read logic commands from stream and compatibility wrapper. Note that me tions in stream.		
	lly-modified-proposition? ((pr (module MODULE)) : BOOLEAN Return true if proposition's truth-val ized, asserted, retracted). This will al regardless of whether their truth value	ue has been locally modified in <i>mod</i> lways succeed for locally conceived p	· · · · · · · · · · · · · · · · · · ·
-	c-class? ((self CLASS)) : BOOLEAN Return TRUE if the class self or on- tensions referenced by the logic system		
logi	c-form-less? ((<i>o1</i> OBJECT) (<i>o2</i> OF A sorting predicate for objects <i>o1</i> and a combined numeric and lexocograph propositions. Numbers precede all ot	d $o2$ that can appear in logical forms nic sort that accounts for lists, colle	ections and

 logic-module? ((self MODULE)) : BOOLEAN
 [Function]

 Return TRUE if self is a logic module, implying that relations defined within it define
 a knowledge base. A module is a logic module iff it inherits the module PL-KERNEL.

Lookup the solution identified by *key* in *self* and return its value, or NULL if no such solution exists.

Returns the native function code for *native-name* if it exists and the underlying programming languages supports such lookups. It is looked up using the signature of a computation function supported by the computation specialist.

lookup-native-specialist ((native-name STRING)) : [Function]

FUNCTION-CODE

Returns the native function code for *native-name* if it exists and the underlying programming languages supports such lookups. Uses the signature of a specialist function.

```
lookup-proposition-neural-network ((prop PROPOSITION)) : [Function]
NEURAL-NETWORK
```

Lookup the neural network for prop in the global networks list.

```
make-cached-query ((variables CONS) (query OBJECT) [Function]
(inputBindings CONS) (options OBJECT) (cacheid SYMBOL)):
```

QUERY-ITERATOR

Find or create a cached query and reinitialize as necessary. variables are the list of IO variables, some of which will be bound by *inputBindings*. variables can be NULL in case a query iterator was passed in for *query*. *query* must be a query body cons tree, a query iterator found by find-cached-query, or NULL. Called by apply-cached-retrieve and apply-cached-ask.

```
merge-truth-values ((tv1 TRUTH-VALUE) (tv2 TRUTH-VALUE)) : [Function]
```

TRUTH-VALUE

Merge two truth values that are describing the "same" logical proposition. This handles subordination of default to strict values, known over unknown and potential inconsistent values.

In particular, this can be used to check for negated values by asking for the truth of a proposition and its negation, inverting the negation and then using merge to come up with an answer.

```
meta-inference-cache? ((self CONTEXT)) : BOOLEAN [Function]
Return true if self is the meta-JIT cache of some world state.
```

meta-proposition? ((proposition PROPOSITION)) : BOOLEAN [Function] Return TRUE if proposition is tied only to at least one meta object and no other objects except literals or function terms that are itself meta objects.

named-description? ((self DESCRIPTION)) : BOOLEAN [Function] Return TRUE if self is the description of a named class or relation. [Function]
natural-deduction-mode? () : BOOLEAN [Function True if normalization is governed by natural deduction semantics.
non-empty? (self) : BOOLEAN [Method on QUERY-SOLUTION-TABLE Return TRUE if self has at least 1 entry.
non-empty? (self) : BOOLEAN[Method on FLOAT-VECTORReturn TRUE if self has length > 0.
normalize-chameleon-training-options ((options OBJECT)) : [Function PROPERTY-LIST Normalize and provide defaults for options supplied to train-chameleon-neural networks.
notify-of-completion (queue [Method on NETWORK-PROOF-QUEU (proof JUSTIFICATION) (prerequisite JUSTIFICATION)) : Notify proof that one of its prerequisites had its computation completed.
nth (self (position INTEGER)) : (LIKE [Method on QUERY-SOLUTION-TABLE (ANY-VALUE SELF)) Return the nth solution in self, or NULL if it is empty.
nth-batch-key (self (n INTEGER)) : OBJECT [Method on NEURAL-NETWORI Return the key associated with the <i>n</i> -th set of inputs in the input batch.
nth-batch-output (<i>self</i> (<i>n</i> INTEGER)) : FLOAT [Method on NEURAL-NETWORI Return the output value for the <i>n</i> -th set of inputs in the input batch.
nth-input (self (n INTEGER)) : FLOAT [Method on NEURAL-NETWORK Return the 0-based n-th proposition input of self (ignores bias unit).
<pre>nth-input (self (n INTEGER)) : [Method on PROPOSITION-NEURAL-NETWORK FLOAT Return the 0-based n-th proposition input of self (ignores bias unit).</pre>
nth-input (self (n INTEGER)) : FLOAT [Method on CHAMELEON-NEURAL-NETWORK Return the 0-based n-th proposition input of self (ignores bias unit).
<pre>nth-input (self (n INTEGER)) : [Method on TENSORFLOW-NEURAL-NETWORK FLOAT Return the 0-based n-th proposition input of self (ignores bias unit).</pre>
<pre>nth-input (self (n INTEGER)) [Method on TENSORFLOW-BATCH-NEURAL-NETWORF : FLOAT Return the 0-based n-th proposition input of self (ignores bias unit).</pre>
nth-input-error (self (n INTEGER)) : FLOAT[Method on NEURAL-NETWORD Return the 0-based n-th proposition input error of self (ignores bias unit).

nth-input-error (self (n INTEGER)) [Method on PROPOSITION-NEURAL-NETWORK]
 : FLOAT

Return the 0-based *n*-th proposition input error of self (ignores bias unit).

nth-input-error (*self* (*n* INTEGER)) : [Method on CHAMELEON-NEURAL-NETWORK] FLOAT

Return the 0-based *n*-th proposition input error of self (ignores bias unit).

nth-input-error (self (n INTEGER)) [Method on TENSORFLOW-NEURAL-NETWORK]
 : FLOAT

Return the 0-based *n*-th proposition input error of *self* (ignores bias unit).

nth-input-error (self [Method on TENSORFLOW-BATCH-NEURAL-NETWORK] (n INTEGER)) : FLOAT

Return the 0-based *n*-th proposition input error of self (ignores bias unit).

Return error of the k-th input in the n-th set of inputs in the input batch. k ignores the bias unit.

number-of-ignored-value-arguments (self [Method on NEURAL-NETWORK] (prop PROPOSITION)) : INTEGER

Return the number of arguments of *prop* whose partial truth value will be ignored for *selfs* inputs. This top-level method only looks at *prop* and ignores *self*.

- number-of-inputs (self) : INTEGER [Method on NEURAL-NETWORK]
 Return the number of input values expected by self (ignores bias unit).
- number-of-inputs (self) : INTEGER [Method on PROPOSITION-NEURAL-NETWORK] Return the number of input values expected by self (ignores bias unit).
- number-of-inputs (self) : INTEGER [Method on CHAMELEON-NEURAL-NETWORK]
 Return the number of input values expected by self (ignores bias unit).
- **number-of-inputs** (*self*) : INTEGER [Method on TENSORFLOW-NEURAL-NETWORK] Return the number of input values expected by *self* (ignores bias unit).
- number-of-inputs (self) : [Method on TENSORFLOW-BATCH-NEURAL-NETWORK]
 INTEGER

Return the number of input values expected by *self* (ignores bias unit).

number-of-truth-value-arguments (self [Method on NEURAL-NETWORK] (prop PROPOSITION)) : INTEGER

Return the number of arguments of *prop* whose partial truth value will be considered for *selfs* inputs. This top-level method only looks at *prop* and ignores *self*.

Return the total number of input positions to store all elements of all vector arguments of *prop*. *prop* can be NULL in which case the linked proposition will be used.

<pre>number-of-vector-argument-specs</pre>	[Method on VECTOR-NEURAL-	-NETWORK]
Return the total number of argument specs This is only different than number-of-vec vector argument relations has arity > 1. pro proposition will be used.	ctor-arguments if at least of	ne of props
<pre>number-of-vector-arguments (self (prop PROPOSITION)) : INTEGER Return the number of arguments of prop inputs. prop can be NULL in which case th </pre>	-	rs for <i>self</i> s
	[Method on VECTOR-NEURAL-	-NETWORK] rs for <i>self</i> s
object-name ((self OBJECT)) : SYMBOL Return the name symbol for the logic objec	t self.	[Function]
object-name-string ((self OBJECT)) : STRING Return the name string for the logic object		[Function]
object-surrogate ((self OBJECT)) : SURROGA Return the surrogate naming the object self in PowerLoom as well as a more normal pow	, which may be a Stella class	[Function] that is used
object-surrogate-setter ((self OBJECT) (na SURROGATE Return the name of the logic object self to		[Function]
<pre>parse-logic-command-options ((options OB</pre>	error? BOOLEAN) ERTY-LIST s (which see). We keep this a	[Function] lias in case
pop (self) : (LIKE (ANY-VALUE SELF)) Remove and return the first solution of self	[Method on QUERY-SOLUT or NULL if the table is empt	
post-for-evaluation ((self PROPOSITION) (w Push self onto the evaluation queue (unless		[Function]
<pre>powerloom () : Run the PowerLoom listener. Read logic con them, and print their results. Exit if the use</pre>	_	
powerloom-gui-exit-hook ((ignore OBJECT)) Exit hook to stop the PowerLoom GUI if it		[Function]

<pre>powerloom-information () : STRING Returns information about the current PowerLoom implementation. reporting problems.</pre>	[Command] Useful when
pretty-print-logical-form ((form OBJECT)	[Function]

(stream OUTPUT-STREAM)) : Pretty-print the logical form form to stream according to the current setting of *logic-dialect*.

- print-array (self (stream NATIVE-OUTPUT-STREAM)) : [Method on 2_D_ARRAY] Print the array self to stream.
- print-extension-sizes ((module MODULE) (sizeCutoff INTEGER)) : [Function]
 Print the extension sizes of concepts visible in module. If module is NULL the current
 module is used. Do not report extensions with size less than sizeCutoff (default is
 10).
- print-facts ((instanceref OBJECT)) : [N-Command]
 Like all-facts-of, but sorts and prints each fact on a separate line on the standard
 output stream.
- print-goal-stack ((frame CONTROL-FRAME) (verbose? BOOLEAN)) : [Function]
 Print stack of goals. Assumes that query has been interrupted with a full stack of
 control frames.
- print-logical-form ((form OBJECT) (stream OUTPUT-STREAM)) : [Function]
 Print the logical form form to stream according to the current setting of
 logic-dialect. Pretty-printing is controlled by the current setting of
 prettyPrintLogicalForms?.

print-logical-form-in-dialect ((self OBJECT) (dialect KEYWORD) [Function] (stream OUTPUT-STREAM)) :

Produce a stringified version of a logical representation of *self* and write it to the stream stream. Use the dialect *dialect*, or use the current dialect if *dialect* is NULL.

print-unformatted-logical-form ((form OBJECT) [Function] (stream OUTPUT-STREAM)) :

Print the logical form form to stream according to the current setting of ***logic-dialect***. Pretty-printing is explicitly forced to be turned off.

print-whynot-justification ((justification JUSTIFICATION) [Function] (stream OUTPUT-STREAM) (maxDepth INTEGER) (style KEYWORD) (summary? BOOLEAN)) :

Print a WHYNOT justification to stream according to maxDepth and style. Print a summary only if summary? is TRUE.

```
proposition-has-strength? ((self PROPOSITION)
```

(minimalStrength truth-value)) : BOOLEAN

Return true if the truth-value of self satisfies minimalStrength.

push-input-values (self (key OBJECT)

[Method on NEURAL-NETWORK]

(values object)) :

Push input values onto the input batch array and associate them with key (which can be NULL). Associating a key lets us easily map inputs/outputs to some processing object of interest (e.g., a justification).

push-target-value (self (value FLOAT)) : [Method on NEURAL-NETWORK]
Push a target value onto the target batch array which is assumed to correspond to
the input values at the same respective position in the batch. Inputs and targets are
associated by position in the batch, they can be pushed independently, as long as
they are fully synchronized when processing of the batch starts.

push-vector-input-values (self

[Method on NEURAL-NETWORK]

(vectorSpecs object)) :

Push vectorSpecs onto the vector argument batch array which is assumed to correspond to the input values at the same respective position in the batch. Truth-valued and vector-valued inputs are associated by position in the batch, they can be pushed independently, as long as they are fully synchronized when processing of the batch starts. If *self* has no vector-valued argument, the associated batch array can be left undefined.

Queue inputs in nets input batch. Execute the current batch if we are full.

random-float ((n FLOAT)) : FLOAT	[Function]
Generate a random integer in the interval [0n-1]. n must be $\leq 2^{15}$.	

- randomize-network-weights (self): [Method on NEURAL-NETWORK] Randomize the weights of the neural network self.
- randomize-network-weights (self) [Method on PROPOSITION-NEURAL-NETWORK]

Randomize the weights of the neural network self.

randomize-network-weights (*self*) : [Method on CHAMELEON-NEURAL-NETWORK] Randomize the weights of the neural network *self*.

randomize-network-weights (self) [Method on TENSORFLOW-NEURAL-NETWORK]

Randomize the weights of the neural network self.

randomize-neural-networks () :

[Command]

Undo all training and randomize weights in all neural networks.

recall-marked-objects (*self*) : LIST-ITERATOR [Method on MARKER-TABLE] Return an iterator that generates all marked objects recorded in *self*.

record-justifications? () : BOOLEAN [Function] Return TRUE if every query records justifications to enable the explanation of concluded results.

register-computation-function ((name STRING) [Function] (code FUNCTION-CODE) (arity INTEGER)) :

Creates a registration entry for name as a computation which executes *code*. Essentially just builds the Stella meta-information tructure needed to funcall *name* as a computation function by the computation specialist. The function definition in *code* needs to accept ARITY Stella OBJECTs as arguments and return a Stella OBJECT suitable for PowerLoom use. (These are generally LOGIC-OBJECTs and the literal wrappers FLOAT-WRAPPER, INTEGER-WRAPPER and STRING-WRAPPER.)

register-computation-function-name ((stella-name STRING)	[Command]
(native-name string) (arity integer)):	

registers a computation function *stella-name* based on the *native-name* for the particular programming language in question. Use of this command makes the resulting code or knowledge bases non-portable to other target languages.

register-logic-dialect-print-function	((dialect Keyword))	[Function]
(fn function-code-wrapper)):		

Register *fn* as a logic-object print function for *dialect*. Each function should have the signature ((self OBJECT) (stream OUTPUT-STREAM)). Any return values will be ignored.

register-neural-network ((self NEURAL-NETWORK)) : [Function] Register the network self on the global networks list (assumes self has been linked).

register-object-store ((store OBJECT-STORE)) : [Function] Register store as an active object store.

register-specialist-function ((name STRING)

(code function-code)) :

Creates a registration entry for *name* as a specialist which executes *code*. Essentially just builds the Stella meta-information tructure needed to funcall *name* as a specialist. The function definition in *code* needs to accept a CONTROL-FRAME and KEYWORD as arguments and return a KEYWORD. Side effects on elements of the proposition in the control frame can be used to bind and thus return values.

register-specialist-function-name ((stella-name STRING) [Command] (native-name STRING)) :

registers a specialist function *stella-name* based on the *native-name* for the particular programming language in question. Use of this command makes the resulting code or knowledge bases non-portable to other target languages.

solutions by hand).

<pre>register-tensorflow-callback ((name STRIN</pre>	G) [Function]
Special-purpose callback support that register name, which by convention we make the qua are using this for. This is a special-purpose has generalize so others can use it too.	lified method name of the method we
relation-name ((self NAMED-DESCRIPTION)) : ST Given a relation object, return it's name.	FRING [Function]
relation? ((<i>objectRef</i> OBJECT)) : BOOLEAN Return TRUE if <i>objectRef</i> denotes a relation	[Function] or a class.
remove-at (self	[Method on QUERY-SOLUTION-TABLE]
(key (LIKE (ANY-KEY SELF)))) : Remove the solution identified by key from s chain, the solution is marked as deleted and next iteration through <i>self</i> .	
remove-deleted-members (<i>self</i>) : (LIKE SELF) Destructively remove all deleted members of s	[Method on PAGING-INDEX] elf.
reset-clash-exceptions () : Resets the collection of clash exceptions	[Function]
reset-query-caches () : Zero out all caches managed by the query optin queries upon next invocation.	[Function] nizer, so that it will reoptimize subgoal
retract-facts-of-instance ((self LOGIC-OBJE Retract all definite (TRUE or FALSE) propos	,, 1
<pre>retrieve-partial (&rest (tree PARSE-TREE)) : Partial-match version of retrieve (which see) based on the current partial match strategy. by adding the option :SORT-BY :SCORE, the that solutions with higher scores come first. ride the global default setting established by :MATCH-MODE :NN to use the neural net partial option can be used to only retrieve solutions th match score. By default, retrieve-partial o its returned bindings. To only get maximal sco is not yet implemented - you can use ask-par</pre>	that generates scored partial solutions By supplying BEST instead of ALL, or generated solutions will be sorted so Use the :MATCH-MODE option to over- v set-partial-match-mode, e.g., use al match mode. The :MINIMUM-SCORE nat have at least the specified minimum does not maximize the match scores of pres use :MAXIMIZE-SCORE? TRUE (this

retrieve-training-examples (&rest (options OBJECT)) : (LIST OF [Command] TRAINING-EXAMPLE)

Retrieve a subset of current training examples defined via cham/training-example.

run-forward-rules (&rest (options OBJECT)) :	[N-Command]
Run forward inference rules in the module defined by the :module of	option (which de-
faults to the current module). If forward inferencing is already u	ip-to-date in the
designated module, no additional inferencing will occur, unless the	e :force? option
is specified as TRUE, in which case all forward rules are run or	rerun (for back-
wards compatibility, this command also supports the old <module></module>	:force arguments
specified with a non-standard keyword notation). If :local? is TRU	UE (the default).
only propositions asserted locally in the module will be posted for f	orward inference.
otherwise, all true propositions visible in the module will be posted	

Calling run-forward-rules with :disable-jit? TRUE will disable future just-in-time forward inference which will preserve cached forward inference in case of monotonic assertions that do not clip (implicitly retract) any existing values. Subsequent calls can then trigger new inferences based on these updates only. If the JIT stays enabled, even monotonic updates will throw away the JIT cache. Also, once any retractions have been performed, all cached inferences will be thrown away and forward inference has to be rerun from scratch or just-in-time forward inference needs to be enabled again.

```
run-powerloom-tests () : [Command]
Run the PowerLoom test suite. Currently this simply runs all demos and echos
commands and their results to standard output. The output can then be diffed with
previously validated runs to find deviations.
```

satisfies? ((instanceOrTuple OBJECT) (relationRef OBJECT)) : [Function] TRUTH-VALUE

Try to prove whether *instanceOrTuple* satisfies the definition of the relation *relation*. *Ref* and return the result truth value of the query. *instanceOrTuple* can be a single object, the name or surrogate of an object, or a collection (a list or vector) of objects. *relationRef* can be a relation, description, surrogate or relation name.

save-all-neural-networks ((file STRING)) : [Command]
Save all neural networks to file (if file is non-NULL). If networks are saved periodically
(see set-save-network-cycle) this file name will be used to perform periodic saves.

select-proof-result ((success? BOOLEAN) (continuing? BOOLEAN) [Function] (terminal? BOOLEAN)) : KEYWORD

Helping function for specialists. Return the appropriate keyword indicating success or failure of a proof.

select-test-result ((success? BOOLEAN) (terminal? BOOLEAN) [Function]
 (frame CONTROL-FRAME)) : KEYWORD

Helping function for specialists testing the validity of a fully bound inference frame. Based on the test result *success*? and **reversePolarity**?*, set the truth value of *frame* and return an appropriate keyword. The keyword will be either :final-success :terminal-failure if *terminal*? is true. Otherwise it will be :final-success or :failure.

select-training-examples (&rest (options OBJECT)) : (VECTOR OF [Command] TRAINING-EXAMPLE)

Select a subset of currently defined training examples. Currently the selection is purely based on module and/or number. Results will be shuffled if :shuffle? is TRUE (default).

- set-error-print-cycle ((i INTEGER)) : [Command] Set number of cycles between which error rates are saved to the file established by the last call to save-all-neural-networks appended with extension .err. A number ≤ 0 (or NULL) turns off periodic saving.
- set-inference-level ((level NAME) (module NAME)) : KEYWORD [N-Command] Set the inference level of module to the level specified by levelKeyword. If module is NULL, set the level globally.
- set-input-values (self (values OBJECT)) : [Method on NEURAL-NETWORK] Set the current truth-value inputs of the network self to float values in sequence. Missing inputs will be set to 0.0, extra values will be ignored.

set-input-values (self	
(values object))	:

[Method on PROPOSITION-NEURAL-NETWORK]

Set the current truth-value inputs of the network self to float values in sequence. Missing inputs will be set to 0.0, extra values will be ignored.

[Method on CHAMELEON-NEURAL-NETWORK]

(values OBJECT)) :

Set the current truth-value inputs of the network self to float values in sequence. Missing inputs will be set to 0.0, extra values will be ignored.

set-input-values (self [Method on TENSORFLOW-NEURAL-NETWORK] (values OBJECT)) :

Set the current truth-value inputs of the network self to float values in sequence. Missing inputs will be set to 0.0, extra values will be ignored.

set-input-values (self [Method on TENSORFLOW-BATCH-NEURAL-NETWORK] (values OBJECT)) :

Set the current truth-value inputs of the network self to float values in sequence. Missing inputs will be set to 0.0, extra values will be ignored.

set-marker (self (object OBJECT)) :	[Method on MARKER-TABLE]
Record membership of <i>object</i> in the marker stora	age object <i>self</i> .

set-num-neighbors $((d \text{ INTEGER}))$: Sets the number of nearest neighbors to predict from.	[Command]
set-num-training-per-case ((d INTEGER)) : Sets the number of training examples for each case in the training set.	[Command]
set-powerloom-feature ((feature KEYWORD)) :	[Function]

set-powerloom-feature ((*feature* KEYWORD)) : Enable the PowerLoom environment feature feature.

set-input-values (self

last call to save-all-neural-networks. A number <= 0 or a NULL number turns off periodic saving.

set-vector-input-values (self

[Method on NEURAL-NETWORK]

(vectorSpecs OBJECT)) :

Set the current vector inputs of the network *self* to the vectors described by *vectorSpecs*. Each vector spec describes a vector-generating proposition that produces one or more vectors. How those specs are translated into actual numeric vectors such as embeddings is specific to the particular neural network type.

set-vector-input-values	(self

(vectorSpecs OBJECT)) : Set the current vector inputs of the network *self* to the vectors described by *vectorSpecs*. Each vector spec describes a vector-generating proposition that produces one or more vectors. How those specs are translated into actual numeric vectors such as embeddings is specific to the particular neural network type.

set-vector-input-values (self

[Method on VECTOR-NEURAL-NETWORK]

[Method on CHAMELEON-NEURAL-NETWORK]

(vectorSpecs object)):

Set the current vector inputs of the network *self* to the vectors described by *vectorSpecs*. Each vector spec describes a vector-generating proposition that produces one or more vectors. How those specs are translated into actual numeric vectors such as embeddings is specific to the particular neural network type.

set-vector-input-values (self [Method on TENSORFLOW-NEURAL-NETWORK] (vectorSpecs OBJECT)):

Set the current vector inputs of the network *self* to the vectors described by *vectorSpecs*. Each vector spec describes a vector-generating proposition that produces one or more vectors. How those specs are translated into actual numeric vectors such as embeddings is specific to the particular neural network type.

Set the current vector inputs of the network *self* to the vectors described by *vectorSpecs*. Each vector spec describes a vector-generating proposition that produces one or more vectors. How those specs are translated into actual numeric vectors such as embeddings is specific to the particular neural network type.

shallow-copy (self) : (LIKE SELF) [Method on JUSTIFICATION] Similar to copy but does not copy antecedent justifications.

sort (self (predicate FUNCTION-CODE)) : [M
 (LIKE SELF)

[Method on QUERY-SOLUTION-TABLE]

Perform a stable, destructive sort of *self* according to *predicate*, and return the result. If *predicate* has a < semantics, the result will be in ascending order.

specializes? ((<i>subObject</i> OBJECT) (<i>superObject</i> OBJECT)) : TRUTH-VALUE	[Function]
Try to prove if the description associated with <i>subObject</i> specializes th for <i>superObject</i> and return the result truth value of the query.	e description
<pre>start-ontosaurus (&rest (options OBJECT)) : Start the PowerLoom HTTP server at :port (defaults to 9090). Loads support systems in Lisp and Java if necessary (C++ is not yet supported)</pre>	-
<pre>start-powerloom-gui (&rest (options OBJECT)) : Start the PowerLoom server at :port (defaults to 9090) and launches th will communicate with the server at that port. If :host is specified, t try to communicate with a server at host:port instead of the local emb (note, you can always point the GUI manually to a different server from to Server menu item). Loads the required support systems if necessary calls to the GUI are currently only supported in Java; however, when run in standalone mode, it can communicate with any PowerLoom inst supports an HTTP server (currently Lisp and Java).</pre>	the GUI will redded server its Connect 7. Embedded in the GUI is
<pre>start-powerloom-server (&rest (options OBJECT)) : Start the PowerLoom HTTP server at :port (defaults to 9090). Loads support systems in Lisp and Java if necessary (C++ is not yet supported)</pre>	
<pre>stop-ontosaurus () : Stop the PowerLoom HTTP server and free up any bound ports. This no server is running or the server is not supported.</pre>	[Command] is a no-op if
<pre>stop-powerloom-gui () : Closes the PowerLoom GUI application if it is currently visible. This is a GUI is not running or if it is not supported.</pre>	[Command] a no-op if the
<pre>stop-powerloom-server () : Stop the PowerLoom HTTP server and free up any bound ports. This no server is running or the server is not supported.</pre>	[Command] is a no-op if
strengthen-truth-value (($tv1$ TRUTH-VALUE) ($tv2$ TRUTH-VALUE)) : TRUTH-VALUE If $tv2$ has greater strength than $tv1$, adapt the strength of $tv1$ (not its return the result. Otherwise, return $tv1$ unmodified.	[Function] value!) and
strict-truth-value? ((<i>self</i> TRUTH-VALUE)) : BOOLEAN Return TRUE if <i>self</i> is a strict truth value.	[Function]
<pre>stronger-truth-value? ((tv1 TRUTH-VALUE) (tv2 TRUTH-VALUE)) : BOOLEAN Compare the two truth values and return true if tv1 is strictly strong Stronger uses the following partial order: INCONSISTENT > STRICT > UNKNOWN. Truth values at the same level are equal in strength.</pre>	-
tensorflow-backend-available? () : BOOLEAN Return TRUE if TensorFlow callbacks have been properly registered.	[Function]

termify ((self OBJECT)) : OBJECT Convert self into an equivalent PowerLoom object that can be passed as an wherever an instance is expected.	[Function] n argument
test-closed-slot? ((relation SURROGATE)) : BOOLEAN Return TRUE if relation (a surrogate) is asserted to be closed or if the curro closes all relations.	[Function] ent module
test-function-slot? ((relation SURROGATE)) : BOOLEAN Return TRUE if relation (a surrogate) is a function.	[Function]
test-marker? (self (object OBJECT)) : BOOLEAN[Method on MARKReturn TRUE if object is stored (marked) in self.	TER-TABLE]
test-relation-on-arguments? ((relation SURROGATE) (arguments CONS)) : BOOLEAN Return TRUE if relation (a surrogate) is TRUE when applied to argument	[Function]
<pre>test-slot-value? ((self LOGIC-OBJECT) (relation SURROGATE) (filler OBJECT)) : BOOLEAN Return TRUE if the proposition (<relation> <self> <filler>) is true.</filler></self></relation></pre>	[Function]
test-special-marker-table? ((self OBJECT)) : BOOLEAN Return TRUE if the object self is stored (marked) in the table pointed special variable *specialMarkerTable*. Designed for use by remove-if.	[Function] l at by the
test-subrelation? ((subrelation SURROGATE) (superrelation SURROGATE)) : BOOLEAN Return TRUE if subrelation specializes superrelation.	[Function]
test-type-on-instance? ((self OBJECT) (type SURROGATE)) : BOOLEAN Return TRUE if self satisfies type.	[Function]
<pre>train-chameleon-neural-networks (&rest (options OBJECT)) : [Train rule neural networks based on :n-train (or all) training examples lo :module/:local?. Train for :epochs (defaults to 20) or until :error-cutoff Print every :print-cycle epochs or not at all. If :shuffle? (the default) rando the selected training examples before every epoch. If :batch?, use batc mechanism (which will fail if the current network implementation does n it).</pre>	is reached. mly shuffle ch training

- translate-loom-file ((input FILE-NAME) (output FILE-NAME)) : [Command] Translate the Loom file input to PowerLoom and write the translation to the file output. Note that this will only work for fairly vanilla Loom files that do not contain any Lisp-isms. It might require to clean the Loom file manually before this translation will work.
- true-truth-value? ((self TRUTH-VALUE)) : BOOLEAN [Function] Return TRUE if self represents some form of truth.

true? ((self proposition)) : BOOLEAN Return true if self is true (or default-true if we are considering defa	[Function] ault assertions).
<pre>truth-value-argument-index (self [Method on NE</pre>	ices in the order
<pre>truth-value-argument? (self (arg PROPOSITION)) [Method on NE : BOOLEAN Return TRUE if the partial truth value of arg will be considered This top-level method only looks at arg and ignores self.</pre>	URAL-NETWORK] for <i>selfs</i> inputs.
<pre>unassert ((proposition PARSE-TREE)) : OBJECT Retract the truth, falsity or inconsistency of proposition. This is version of retract that also handles falsity. For example, if we asser "(not (sad Fred))", and then execute the statement "(unassert (truth value of the proposition "(sad Fred)" will be set to UNKNet called retract in place of unassert, the proposition "(sad Fred)" to FALSE. Note that for this unassertion to succeed, the logic const relation sad must already be defined.</pre>	rt the proposition (sad Fred))", the OWN. If we had would remain set
unassert-proposition ((self PROPOSITION)) : Retract the truth, falsity or inconsistency of the proposition self.	[Function]
unknown-truth-value? ((<i>self</i> TRUTH-VALUE)) : BOOLEAN Return TRUE if <i>self</i> represents UNKNOWN.	[Function]
unknown? ((self PROPOSITION)) : BOOLEAN Return true if the truth of self is unknown.	[Function]
unlink-neural-network (self) : [Method on NE Unlink the network self from its associated proposition.	URAL-NETWORK]
unlink-neural-network (self) : [Method on PROPOSITION-NE Unlink the network self from its associated proposition.	URAL-NETWORK]
unlink-neural-network (self) : [Method on CHAMELEON-NE Unlink the network self from its associated proposition.	URAL-NETWORK]
unlink-neural-network (self) : [Method on TENSORFLOW-NE Unlink the network self from its associated proposition.	URAL-NETWORK]
unnamed-description? ((self OBJECT)) : BOOLEAN Return TRUE if self is an unnamed description.	[Function]
unregister-neural-network ((<i>self</i> NEURAL-NETWORK)) : Unregister the network <i>self</i> on the global networks list.	[Function]
unregister-object-store ((store OBJECT-STORE)) : Remove store from the list of active object stores.	[Function]

unset-powerloom-feature ((feature KEYWORD)) : Disable the PowerLoom environment feature feature.	[Function]
upclassify-all-descriptions () : Classify all named descriptions.	[Function]
upclassify-all-instances () : Classify all named instances.	[Function]
upclassify-instances ((module MODULE) (local? BOOLEAN)) : Classify instances local to module and inherited by module. If local?, of inherited descriptions. If module is NULL, classify descriptions in all m	•
upclassify-named-descriptions ((module MODULE) (local? BOOLEAN)) : Classify named descriptions local to module and inherited by module. If classify inherited descriptions. If module is NULL, classify descriptions in	
<pre>update-network-weights (self (error FLOAT)) : [Method on NEURA Given a properly forward activated and backpropagated network self for inputs and training error, update the network's weights according to current learning rate and momentum terms to reduce the error for the given in output, hidden and input activations, hidden error, weights and weight updates weights and weight deltas.</pre>	or the current ent gradients aputs. Reads
update-network-weights (self [Method on PROPOSITION-NEURA (error FLOAT)) :	L-NETWORK
Given a properly forward activated and backpropagated network <i>self</i> for inputs and training <i>error</i> , update the network's weights according to current of the second seco	

Given a properly forward activated and backpropagated network *self* for the current inputs and training *error*, update the network's weights according to current gradients, learning rate and momentum terms to reduce the error for the given inputs. Reads output, hidden and input activations, hidden error, weights and weight deltas, and updates weights and weight deltas.

update-network-weights (self

[Method on CHAMELEON-NEURAL-NETWORK]

(error FLOAT):

Given a properly forward activated and backpropagated network *self* for the current inputs and training *error*, update the network's weights according to current gradients, learning rate and momentum terms to reduce the error for the given inputs. Reads output, hidden and input activations, hidden error, weights and weight deltas, and updates weights and weight deltas.

update-network-weights (self

 $[{\rm Method}~{\rm on}~{\rm tensorflow-neural-network}]$

(error float)) :

Given a properly forward activated and backpropagated network *self* for the current inputs and training *error*, update the network's weights according to current gradients, learning rate and momentum terms to reduce the error for the given inputs. Reads output, hidden and input activations, hidden error, weights and weight deltas, and updates weights and weight deltas.

update-proposition-in-store (store (proposition PROPOSITION) (upda A module with store has had the trut	h value of		-
update-mode. The default method does update-tuple ((relation SURROGATE) (arg (updatemode KEYWORD)) : PROPO Assert or retract a proposition that app	uments (C		[Function]
vector-argument-index (self (arg PROPO : INTEGER Return the 0-based input position of vec a network-implementation-specific detail	tor argum	ent arg. Ignores bias	unit which is
vector-argument-index (self (arg PROPOSITION)) : INTEGER Return the 0-based input position of vec a network-implementation-specific detail	[Metho etor argum	d on vector-neural ent <i>arg</i> . Ignores bias u	L-NETWORK] unit which is
vector-argument? (self (arg PROPOSITION BOOLEAN Return TRUE if arg yields one or more	, ,	[Method on NEURAI r <i>self</i> s inputs.	L-NETWORK]
vector-argument? (self (arg PROPOSITION)) : BOOLEAN Return TRUE if arg yields one or more	-	d on VECTOR-NEURAI r <i>self</i> s inputs.	L-NETWORK]
weaken-truth-value ((tv1 TRUTH-VALUE) TRUTH-VALUE If tv2 has lesser strength than tv1, ada return the result. Otherwise, return tv1	apt the str	ength of $tv1$ (not its	[Function] value!) and
with-logic-environment ((moduleForm (environment OBJECT) &body (be Execute body within the module resultin acceptable moduleForms. It will locally the outer bindings from changes.	ody cons	duleForm. *module*	
within-classification-session ((descr &body (body CONS)) : OBJECT Used during classification. Execute bod and inference world.			[Macro] ation session
within-meta-cache (&body (body cons) Execute body within the meta cache of variables.			[Macro] riate special
cons-first ((self CONS)) : (LIKE (ANY-VAL Access the first element of the CONS-lis	.,	ilable to support acce	[Function] ss in C).

cons	-is-empty ((self cons)) : BOOLEAN Return TRUE if the CONS-list self is empty (available to support access	[Function] in C).
cons	-length ((self cons)) : INTEGER Return the length of the CONS-list self (available to support access in C)	[Function]
cons	-nth ((self CONS) (n INTEGER)) : (LIKE (ANY-VALUE SELF)) Access the n-th element of the CONS-list self (available to support access	[Function] in C).
cons	-nth-rest ((self CONS) (n INTEGER)) : (LIKE SELF) Access the n-th rest (tail) of the CONS-list self (available to support acce	[Function] ss in C).
cons [.]	-rest ((self CONS)) : (LIKE SELF) Access the rest (tail) of the CONS-list self (available to support access in	[Function] C).
cons	-set-first ((self CONS) (value OBJECT)) : Set the first element of the CONS-list self to value (available to support ac	[Function] cess in C).
cons	-set-nth ((self CONS) (n INTEGER) (value OBJECT)) : Set the n-th element of the CONS-list self to value (available to suppor C). The run-time complexity of this operation is O(n).	[Function] t access in
cons	-set-nth-rest ((self CONS) (n INTEGER) (rest CONS)) : Set the n-th rest (tail) of the CONS-list self to rest (available to suppor C). If rest is NULL, it will point to the empty list. The run-time complex operation is O(n).	
cons [.]	-set-rest ((self CONS) (rest CONS)) : Set the rest (tail) of the CONS-list self to rest (available to support access rest is NULL, it will point to the empty list.	[Function] ss in C). If
creat	te-boolean-wrapper ((self BOOLEAN)) : BOOLEAN-WRAPPER Create a STELLA boolean wrapper for self.	[Function]
creat	te-cons ((first OBJECT) (rest CONS)) : CONS Create a STELLA CONS-cell whose value points to first and tail points rest is NULL, it will point to the empty list (available as a constructor in	
creat	te-cons-list ((length INTEGER)) : CONS Create a STELLA CONS-list of length with elements initialized to NULL as a constructor in C).	[Function] (available
creat	te-direct-string-wrapper ((self STRING)) : STRING-WRAPPER Create a STELLA string wrapper for self. This wraps self directly and allocate a PowerLoom copy first, hence, memory management of self ne carefully handled by the caller.	
creat	te-float-wrapper ((self FLOAT)) : FLOAT-WRAPPER Create a STELLA float wrapper for self.	[Function]
creat	te-integer-wrapper ((self INTEGER)) : INTEGER-WRAPPER Create a STELLA integer wrapper for self.	[Function]

<pre>create-keyword ((name STRING)) : KEYWORD Returns the Stella keyword name, creating it if necessary. name is treat and case-sensitively. This should generally not be necessary to do.</pre>	[Function] ed literally
create-long-integer-wrapper ((self LONG-INTEGER)) : LONG-INTEGER-WRAPPER Create a STELLA long-integer wrapper for self.	[Function]
create-string ((content STRING)) : STRING Create a PowerLoom copy of the string content which uses PowerLoom management and garbage collection. This is primarily necessary in C en when a string is passed to a PowerLoom PLI function which might then be by a PowerLoom result object such as a string wrapper. If such an argume later explicitly freed or overwritten, the result object would have a danglin or its content destroyed.	vironments pointed to ent string is
<pre>create-string-wrapper ((self STRING)) : STRING-WRAPPER Create a STELLA string wrapper for self. This automatically copies self wrapper is allocated to avoid garbage collection issues in case self is freed</pre>	
<pre>create-symbol ((name STRING) (module MODULE)</pre>	0
<pre>get-existing-module ((name STRING) (environment ENVIRONMENT)) : MODULE Return the module named name or raise a STELLA no-such-context-ex it doesn't exist.</pre>	[Function]
get-frame-arity ((frame CONTROL-FRAME)) : INTEGER Return the arity of the proposition currently being inferred by frame. T the actual number of arguments, even if the proposition is of variable arit	
get-frame-binding-pattern ((frame CONTROL-FRAME)) : STRING Return a string representation of the argument binding pattern of frame. ' of the pattern is the same as used for is-frame-binding-pattern (which	-
get-frame-binding-state ((frame CONTROL-FRAME)) : CONS Return a frame variable binding stack state that can be used to unbind variables to the state they were in when the binding stack state was record	
get-frame-iterator ((frame CONTROL-FRAME)) : PL-ITERATOR Return the iterator generating successive bindings for the proposition that is being inferred by frame.	[Function] is currently

get-frame-proposition ((frame CONTROL-FRAME)) : PROPOSITION [Function] Return the proposition currently being inferred by this control frame. This proposition will generally have bound and/or unbound pattern variables as its arguments.

get-inconsistent-propositions ((module MODULE) (environment ENVIRONMENT)) : (PL-ITERATOR OF PROPOSITION) Return inconsistent propositions visible in module.	[Function]
get-keyword ((name STRING)) : KEYWORD Returns the Stella KEYWORD name if it exists. Case sensitive.	[Function]
<pre>get-logic-type ((self OBJECT)) : SYMBOL Return the name symbol of the logic object type of self. This type de basic role this object plays in the logic system such as PROPOSITION, CONC etc., as indicated by its native object type, it does not have anything to d propositions asserted about self.</pre>	CEPT, THING,
get-logic-type-name ((self OBJECT)) : STRING Return the qualified name of the logic type of self.	[Function]
get-logic-type-short-name ((self OBJECT)) : STRING Return the unqualified name of the logic type of self.	[Function]
<pre>get-name-in-module ((obj OBJECT) (module MODULE)</pre>	[Function] <i>module</i> . If
<pre>get-nth-frame-argument ((frame CONTROL-FRAME) (n INTEGER)) : OBJECT Return the n-th argument of the proposition that is currently being inferre This will generally be a pattern variable that might be unbound or bound return the n-th argument of the proposition that is currently being inferred This will generally be a pattern variable that might be unbound or bound return the n-th argument of the proposition that is currently being inferred This will generally be a pattern variable that might be unbound or bound return the n-th argument of the proposition that is currently being inferred This will generally be a pattern variable that might be unbound or bound return the n-th argument of the proposition that is currently being inferred This will generally be a pattern variable that might be unbound or bound return the n-th argument of the proposition that is currently being inferred This will generally be a pattern variable that might be unbound or bound return the n-th argument of the proposition that is currently being inferred This will generally be a pattern variable that might be unbound or bound return the n-th argument of the proposition that is currently be a pattern variable that might be unbound or bound return the n-th argument of the proposition that is currently be a pattern variable that might be unbound or bound return the n-th argument of the proposition that is currently be a pattern variable that might be unbound or bound return the n-th argument of the proposition that is currently be a pattern variable that might be unbound or bound return the n-th argument of the proposition that be unbound or bound return the n-th argument of the proposition that be unbound or bound the proposition that be unbound the proposition the proposition that be unbound the proposition the proposition the proposition the proposition the propositio</pre>	-
<pre>get-nth-frame-binding ((frame CONTROL-FRAME) (n INTEGER)) : OBJECT Return the binding of the n-th argument of the proposition that is curr inferred by frame. This will be NULL if the argument is unbound, oth object bound to the variable.</pre>	
get-property ((property STRING) (defaultvalue STRING)) : STRING Synonym for get-property-string (which see).	[Function]
<pre>get-property-boolean ((property STRING) (defaultValue BOOLEAN)) : BOOLEAN Return the value of the global STELLA configuration property as a boo faultValue if it is undefined. Raises an error if the defined value is not a</pre>	
<pre>get-property-float ((property STRING) (defaultValue FLOAT)) : FLOAT Return the value of the global STELLA configuration property as a float Value if it is undefined. Raises an error if the defined value is not a float</pre>	
<pre>get-property-integer ((property STRING) (defaultValue INTEGER)) :</pre>	-

get-	property-object ((<i>property</i> STRING) (<i>defaultValue</i> OBJECT)) : OBJECT	[Function]
	Return the value of the global STELLA configuration <i>property</i> or <i>defaul</i> is undefined.	<i>tValue</i> if it
get-	<pre>property-string ((property string) (defaultValue string)) : string</pre>	[Function]
	Return the value of the global STELLA configuration <i>property</i> as a string <i>Value</i> if it is undefined.	or <i>default</i> -
get-	-short-name ((<i>obj</i> OBJECT)) : STRING Return the short name of <i>obj</i> , if it has one. Otherwise return null.	[Function]
get-	-skolem-name ((<i>skolem</i> SKOLEM)) : STRING Return the fully qualified name of <i>skolem</i> . Note that skolems are anonyme which cannot be referenced by their name in logic expressions, so this func- useful in special circumstances such as inside specialist computations, etc.	tion is only
get-	-skolem-short-name ((skolem SKOLEM)) : STRING Return the unqualified name of skolem. Note that skolems are anonyme which cannot be referenced by their name in logic expressions, so this func- useful in special circumstances such as inside specialist computations, etc.	tion is only
get-	-stella-type ((self OBJECT)) : SYMBOL Return the name symbol of the STELLA class of which self is a direct in	[Function] stance.
get-	-stella-type-name ((self OBJECT)) : STRING Return the qualified name of the STELLA class of which self is a direct i	[Function] nstance.
get-	-stella-type-short-name ((self OBJECT)) : STRING Return the unqualified name of the STELLA class of which self is a direct	[Function] t instance.
get-	-symbol ((name string) (module module) (environment environment)) : symbol	[Function]
	Returns the Stella SYMBOL name visible in module if it exists. name is treated literally and case sensitively.	5 ALWAYS
get-	-unary-propositions ((relation LOGIC-OBJECT) (arg OBJECT) (module MODULE) (environment ENVIRONMENT)) : (PL-ITERATOR PROPOSITION)	[Function] OF
	Return propositions such that (relation arg) is true. The relation argume bound to a relation. arg may be set to NULL, which is interpreted as a w	
get-	<pre>-undefined-relations ((module MODULE)</pre>	[Function]
get-	variable-name ((variable PATTERN-VARIABLE)) : STRING Return the fully qualified name of variable.	[Function]
get-	variable-short-name ((variable PATTERN-VARIABLE)) : STRING Return the unqualified name of variable.	[Function]

is-defined-property ((property STRING)) : BOOLEAN Return TRUE if property has a defined value.	[Function]
<pre>is-frame-binding-pattern ((frame CONTROL-FRAME) (pattern STRING)) : BOOLEAN Return TRUE if the arguments of frame are bound according to patt character in pattern corresponds to an argument at the particular position be either B (for bound) or _ for unbound. The function returns TRUE if fr least as many arguments as pattern has characters and their bindings matu If frame has additional arguments, they will be ignored. If pattern has more than frame has arguments, the function returns FALSE.</pre>	n and must ame has at ch <i>pattern</i> .
<pre>is-instance ((object OBJECT) (concept LOGIC-OBJECT)</pre>	[Function]
is-known ((tv TRUTH-VALUE)) : BOOLEAN Tests whether tv is a known truth value (i.e., true or false).	[Function]
<pre>is-skolem ((obj OBJECT)) : BOOLEAN Test whether obj is of type SKOLEM (which subsumes pattern variables)</pre>	[Function]
<pre>is-true-nary-proposition ((relation-and-arguments OBJECT)</pre>	[Function] inferred by
is-variable ((<i>obj</i> OBJECT)) : BOOLEAN Test whether <i>obj</i> is of type PATTERN-VARIABLE.	[Function]
<pre>list-first ((self LIST)) : (LIKE (ANY-VALUE SELF)) Access the first element of the list self (available to support access in C).</pre>	[Function]
<pre>list-nth ((self LIST) (n INTEGER)) : (LIKE (ANY-VALUE SELF)) Access the n-th element of the list self (available to support access in C).</pre>	[Function]
<pre>list-rest ((self LIST)) : (CONS OF (LIKE (ANY-VALUE SELF))) Access the rest (tail) of the list self (available to support access in C). I rest of a STELLA list is a CONS-list not a LIST.</pre>	[Function] NOTE: the
<pre>load-in-module ((filename STRING) (module MODULE)</pre>	
<pre>load-native-stream-in-module ((stream NATIVE-INPUT-STREAM) (module MODULE) (environment ENVIRONMENT)) : Read logic commands from the native input stream stream and evaluate sumes stream is a line-buffered stream which is a safe compromise bu generate the best efficiency for block-buffered streams such as files. Bind command's :module option to module. See load command help for more in </pre>	t does not s the load

load-stream-in-module ((*stream* INPUT-STREAM) (*module* MODULE) [Function] (environment ENVIRONMENT)) :

Read logic commands from the STELLA stream stream and evaluate them. Binds the load command's :module option to module. See load command help for more information.

- pl-iterator-is-empty ((self PL-ITERATOR)) : BOOLEAN [Function] Return TRUE if the iterator self has no more elements. This is here primarily to support the is-... naming convention for tests.
- pl-iterator-value ((self PL-ITERATOR)) : OBJECT [Function] C-callable iterator value-slot accessor.
- **powerloom** ((module MODULE) (environment ENVIRONMENT)) : [Function] Run the PowerLoom read/eval/print loop.

print-properties () :

Print all currently defined STELLA configuration properties and values.

register-computation-function ((name STRING) (function-reference FUNCTION-CODE) (arity INTEGER) (module MODULE)

(environment ENVIRONMENT)) :

Register name as a function name in *module* which will invoke the native code procedure described by function-reference. The name is a fully-qualified name which will be interpreted by the normal rules for reading names in PowerLoom. The function must conform to the signature for computation functions used by the computation specialist. Arity specifies the number of arguments the computation accepts.

The exact form of function-reference depends on the underlying programming language. The following type mappings are used: C++: cpp_function_code (a pointer to the function code) Common Lisp: FUNCTION (result of #' or (FUNCTION ...)) Java: java.lang.reflect.Method

register-object ((object OBJECT)) : CONS [Function] Register *object* to prevent it from being garbage-collected by the PowerLoom GC. The result of registration is a handle for *object* which can later be used to unregister it. Currently it is assumed that calling this immediately after an object was returned by a PLI function is safe; however, we might have to handle registration in PLI functions before objects are returned. This is not thread safe and needs to be explicitly synchronized in a threaded environment.

```
register-specialist-function ((name STRING)
                                                                   [Function]
```

(function-reference FUNCTION-CODE) (module MODULE)

(environment ENVIRONMENT)) :

Register name as a function name in *module* which will invoke the native code procedure described by function-reference. The name is a fully-qualified name which will be interpreted by the normal rules for reading names in PowerLoom. The function must conform to the signature for specialist functions.

The exact form of function-reference depends on the underlying programming language. The following type mappings are used: C++: Common Lisp: FUNCTION (result of #' or (FUNCTION ...)) Java: java.lang.reflect.Method

[Function]

[Function]

s-is-true-nary-proposition ((relation-and-arguments STRING) [Function] (module-name STRING) (environment ENVIRONMENT)) : BOOLEAN

Return TRUE if a proposition that prints as the string relation-and-arguments is true in the module named *module-name*. A module name of **null** or the empty string refers to the current module. If no module can be found with the name *module-name*, then a Stella **no-such-context-exception** is thrown.

s-register-computation-function ((name STRING) [Function]

(native-name string) (arity integer) (module-name string) (environment ENVIRONMENT)) :

Register name as a function name in the module named module-name. This function will the native code named native-name. The name is a fully-qualified name which will be interpreted by the normal rules for reading names in PowerLoom. The nativename will be processed in a manner that depends on the underlying programming language. The following type mappings are used: C++: Not available. Error signaled. Common Lisp: The native-name is read by READ-FROM-STRING and then the SYMBOL-FUNCTION is taken. Java: A fully package-qualified name is required. It is looked up using the Reflection tools. The function found must conform to the signature for computation functions. Arity specifies the number of arguments the computation accepts.

s-register-specialist-function ((name STRING) [Function]

(native-name string) (module-name string)

(environment ENVIRONMENT)) :

Register name as a function name in the module named *module-name*. This function will the native code named *native-name*. The *name* is a fully-qualified name which will be interpreted by the normal rules for reading names in PowerLoom. The *native-name* will be processed in a manner that depends on the underlying programming language. The following type mappings are used: C++: Not available. Error signaled. Common Lisp: The native-name is read by READ-FROM-STRING and then the SYMBOL-FUNCTION is taken. Java: A fully package-qualified name is required. It is looked up using the Reflection tools. The function found must conform to the signature for specialist functions.

- set-frame-binding-state ((frame CONTROL-FRAME) (state CONS)) : [Function]
 Reset the frame variable binding stack state to state. This will set all frame variables
 to the state they were in when the binding stack state was recorded.
- set-frame-iterator ((frame CONTROL-FRAME)

(*iterator* PL-ITERATOR)) :

Set the iterator for generating successive bindings for the proposition that is currently being inferred by *frame* to *iterator*.

set-nth-frame-binding ((frame CONTROL-FRAME) (n INTEGER) [Function] (value OBJECT)) : BOOLEAN

Set the binding of the *n*-th argument of the proposition that is currently being inferred by *frame* to *value*. If the binding was successful, that is if the argument was unbound or is already bound to **binding**, the function returns TRUE. Otherwise, the argument will keep its current binding and FALSE will be returned.

[Function]

<pre>set-property ((property STRING) (value STRING)) : Synonym for set-property-string (which see).</pre>		[Function]
set-property-boolean ((property STRING) (value BOOLEA Set the global STELLA configuration property to a boole	,,	[Function]
<pre>set-property-float ((property STRING) (value FLOAT)) : Set the global STELLA configuration property to a float</pre>	value.	[Function]
set-property-integer ((property STRING) (value INTEGE Set the global STELLA configuration property to an inte		[Function]
set-property-object ((<i>property</i> STRING) (value OBJECT) Set the global STELLA configuration property to value.):	[Function]
<pre>set-property-string ((property STRING) (value STRING)) Set the global STELLA configuration property to a strin</pre>		[Function]
string-to-stella-expression ((expression STRING) (module MODULE) (environment ENVIRONMENT)) Read the STELLA expression in module and return the exception in case of incorrect STELLA syntax.		[Function] aises a reader
test-environment-level? ((env ENVIRONMENT) (level ST BOOLEAN Test if env has level set to level	RING)) :	[Function]
<pre>unregister-object ((objectHandle cons)) : Unregister the object whose registered handle is objectHa PowerLoom garbage collection. This also is not thread sat synchronized in a threaded environment.</pre>		
consify (self) : CONS Convert self into a Stella CONS.	[Method on	PL-ITERATOR]
listify (self) : LIST Convert self into a Stella LIST.	[Method on	PL-ITERATOR]
initialize-kernel-kb () : Bootstrap the PowerLoom built-in kernel KB.		[Command]

12 Glossary

This glossary contains brief definitions for terms used in the PowerLoom User's Manual and/or used by the knowledge representation community. It is impractical to give a logically precise definition for many of these terms, because their interpretation varies quite a bit. In this case, the glossary attempts to indicate a range of interpretations consistent with their use in PowerLoom.

Assertion: An assertion states that a particular proposition is True or False.

Backward and Forward Inference: ???

BACKWARD RULE: ???

Binary Relation: A relation having two arguments (arity equals two), often as a mapping from one concept domain to another. This is by far the most common form of relation.

Classifier: A classifier is a type of an inference engine that implements efficient strategies for computing subsumption relations between pairs of concepts, or for computing instance-of relations between a concept an a set of instances. PowerLoom implements a classifier that can be explicitly invoked by an application program.

Clipping: If a function or single-valued binary relation maps an instance to two or more other instances, a logical contradiction (a clash) exists. If clipping is enabled, PowerLoom will automatically retract all assertions but the last that lead to a clash. Clipping can be toggled on or off; it is enabled by default.

Closed-World Semantics: Under closed-world semantics it is assumed that "if proposition P cannot be proved **True**, then assume that P is **False**." PowerLoom gives programmers the option to explicitly declare that concept or a relation operates under the assumption of closed-world semantics (See also Open-World Semantics).

Concept: A concept defines a category or class of individuals. PowerLoom categorizes a concept as a special kind of relation. The distinction between a concept and a unary relation is subtle (some logicians do not believe that there is any distinction¹). In linguistics, the distinction is that between a noun and an adjective. In logic, the test we favor is whether or not the relation has a domain — a unary relation has a domain, while a concept does not. For example, the relation 'married' has domain 'person', while the concept 'married-person' does not have a domain (or is its own domain).

Constraint: "Constraint" at its most general is a synonym for "rule". Often a constraint is conceptualized as a rule that restricts the types of the arguments that can appear within a tuple.

Context: ???

Default Rule: A default rule expresses an conditional implication that applies only when its consequent is consistent with current state of the knowledge base. In other words, the rule applies only when it will not lead to a contradition.

Definition: A definition binds a name to a logical expression. PowerLoom syntax defines several operators with names of the form defxxx (e.g., defconcept and defrule) that declare definitions for various types of entities.

¹ but they are mistaken :).

Description: A "description" is an expression that defines a particular logical relation (e.g., the class of all three-legged black cats). In PowerLoom, the terms "concept" and "relation" generally refer to **named** relations, while a description may or may not have a name. The KIF operators **kappa** and **setofall** are used to define unnamed descriptions.

Description Logic: The term "description logic" refers to a logic that focuses on descriptions as its principal means for expressing logical expressions. A description logic system emphasises the use of classification and subsumption reasoning as its primary mode of inference. Loom and Classic were two early examples of knowledge representation systems that implement description logics.

Domain Model: A collection of definitions, rules, and facts that characterizes the possible states of some real or imagined world. The domain model specifies a terminology (of concepts and relations) that is useful for describing objects in that world. Often "domain model" refers to that portion of a world's representation that does not change over time.

Extension: Given a relation R with arity N, the extension of R is the set of ground propositions of the form $(R \times 1 \ldots \times N)$ whose truth value is true. If R is a concept, then its extension of often considered to be, not a set of unary tuples, but the set of argument fillers of those tuples, i.e., the set of instances that belong to the concept.

Fact: A fact is a proposition that has been asserted to be either **True** or **False**. The term "fact" usually refers to a "ground proposition", i.e., a proposition that can be represented as a predicate applied to a sequence of instances or literals.

Filler: The second argument to a binary tuple is often referred to as its "filler". When a multiple-valued binary relation maps an instance to a set of values, these values are also called "fillers".

Forward Rule: ???

Function: Formally, a function is a relation such that the value of the last (nth) argument of a relational tuple is a function of the values of the first n-1 arguments. This definition coincides with the notion of a "single-valued relation". PowerLoom (and KIF) support specialized syntax that allows functions that have been defined using the operator deffunction to appear in term expressions (e.g., (= (f ?x) 42))).

Instance: An instance denotes an entity within a domain model, a member of the concept *Thing.* Depending on ones interpretation, this could include almost everything. Often the term "instance" is used more narrowly, to exclude literals and other objects whose properties do not change over time. PowerLoom assumes that concepts and relations are instances.

KIF: Short for "Knowledge Interchange Format", KIF is a language that defines a Lisp-like syntax for the predicate calculus. There is an ANSII-standard that defines the KIF syntax and semantics. PowerLoom adopts KIF as its representation language, and adds a few extensions.

Knowledge Base: A knowledge base attempts to capture in abstract (machine interpretable) form a useful representation of a physical or virtual world. The entities in that world are modeled in the knowledge base by objects we call *terms*. Examples of terms are "Georgia" (denoting the U.S., state), "BenjaminFranklin" (denoting the historical person by that name), the number three, the string "abc", and the concept "Person".

Literal: A logically static constant. Examples are numbers, strings, quantities, and truth values.

Module: ???

Open-World Semantics: PowerLoom assumes an open-world semantics, unless a user explicitly specifies that it use closed-world semantics. Under this assumption, if PowerLoom cannot prove or disprove a proposition, then it assigns that proposition the value Unknown (See also Closed-World Semantics).

Predicate: The term *predicate* is a syntactic notion that refers to the zeroth arguments of a proposition. Predicates denote relations and properties, i.e., sets.

Proposition: A logical sentence whose truth value can be evaluated with respect to some context. Each PowerLoom assertion assigns the value **True** or **False** to some proposition.

Primitive Relation: P is a primitive concept or relation if and only if a proof that $(P \times 1 \ldots \times n)$ is true exists only for the case that there exists an explicit assertion of a proposition $(Q \times 1 \ldots \times n)$ and either Q equals P or Q is a proper subrelation of P. In otherwords, the only rules that imply membership in P are those that relate P to one of its (proper) subconcepts or subrelations.

Query: A query probes the informational state of a knowledge base. An **ask** query test the truth of its propositional argument. A **retrieve** asks for sets of constants (bindings) that make its propositional argument true when the constants are substituted in place of its variables. The propositional argument to **ask** and **retrieve** arbitrary expression in the first-order predicate calculus. Because of constraints imposed either by resource limitations or inherent undecidability, PowerLoom cannot guarantee the completeness of its inferences.

Relation: ???

Retraction: A retraction changes the truth value of a proposition from either True or False to the value Unknown. Retraction is a procedural (non-declarative) operation.

Rule: A "rule" is any universally-quantified proposition, i.e., a proposition of the form (forall (?x1 ... ?xn) <logical sentence with free variables ?x1 ... ?xn). Power-Loom supports several different syntactic constructs for defining rules. (See also Forward Rule and Backward Rule).

Subsumption: A subsumption relation specifies the relative generality of two concepts. A concept A subsumes a concept B if the definitions of A and B logically imply that members of B must also be members of A.

Truth-Maintenance: ???

Type: Often used a synonym for the term *concept*. The phrase "a type of an instance" generally refers to (one of) the concepts that the instance belongs to. The phrase "nth domain type" refers to a concept that contains all instances of the nth column of a relation.

World: ???

13 PowerLoom Grammar

The syntax of PowerLoom is described below using a modified BNF notation adapted from the KIF specification.

13.1 Alphabet

We distinguish between terminals, which are part of the language, and nonterminals. All nonterminals are bracketed as follows <nonterminal>. Squared brackets means zero or one instances of the enclosed expression; <nonterminal>* means zero or more occurrences and <nonterminal>+ means one or more occurrences of <nonterminal>. The notation <nonterminal1> - <nonterminal2> refers to all of the members of <nonterminal1> except for those in <nonterminal2>.

A word is a contiguous sequence of characters, which include all upper case letters, lower case letters, digits and alpha characters (ASCII character set from 93 to 128) excluding some special characters like white spaces, single and double quotes and brackets.

<word> ::= a primitive syntactic object

Special words are those who refer to a variable. All variables are preceded by a question mark.

```
<indvar> ::= a word beginning with the character ?
```

A string **<string>** is a character sequence including words plus all special charcters (except double quotes) enclosed in double quotes. A double quote can be included in a string if it is preceded by the escape character '\'.

13.2 Grammar

Legal expressions in PowerLoom are forms, which are either a statement or a definition, described in more detail below.

```
<form> ::= <statement> | <definition>
```

13.2.1 Constants and Typed Variables

The language consists of several groups of operators, defined as follows:

<constant> ::= <word> - <indvar> - <operator>

Semantically, there are different categories of constants — *Concept* constants <conceptconst>, *Function* constants <functionst>, *Relation* constants <relconst>, *Rule*

constants **<ruleconst>** and *Logical* constants **<logconst>**. The differences between these categories are entirely semantic. However, some operators will only accept specific constants.

In contrast to the specification of KIF3.0, PowerLoom supports a typed syntax. Therefore, variables in quantified terms and sentences can appear either typed or untyped, as follows:

<vardecl> ::= (<indvar> <constant>) | <indvar>

13.2.2 Terms

Terms are used to denote objects in the world being described:

Note: KIF3.0 allows <term> instead of <vardecl> for setofall. No <quanterm> as well as no <setterm> in core of KIF as a result of descision 95-3 (March 1995).

13.2.3 Sentences

Sentences are used to express propositions about the world:

Note: Zero arguments allowed in KIF3.0 for <relsent> (<term>*). <funconst> is currently not allowed in PowerLoom (use (= <funterm> <term>) instead).

```
<ler
<li><logsent> ::= (not <sentence>) |
            (fail <sentence>) |
            (and <sentence>*) |
            (or <sentence>*) |
            (or <sentence>*) |
            (=> <sentence>* <sentence>) | (=>> <sentence>* <sentence>) |
            (<= <sentence> <sentence>*) |
            (<= <sentence> <sentence>*) | (<<= <sentence> <sentence>*) |
            (~> <sentence> <sentence>) | (~>> <sentence>* <sentence>) |
            (~> <sentence>* <sentence>) | (~>> <sentence>* <sentence>) |
            (<~ <sentence> <sentence>*) | (<<~ <sentence>*) |
            (<formall {<vardecl> | (<vardecl>+)} <sentence>) |
            (forall {<vardecl> | (<vardecl>+)} <sentence>) |
            (exists {<vardecl> | (<vardecl>+)} <sentence>)
```

13.2.4 Definitions

PowerLoom supports two distinct categories of definitions — relation definitions (including concept and function definitions) and rule definitions. A relation definition introduces a new logical constant, and states some facts about that constant (e.g., who its parents are in a subsumption taxonomy). A rule definitions binds a new constant to a proposition (so that the constant *denotes* the proposition) and asserts the truth of that proposition. Usually, the proposition asserted by a **defrule** is an implication. The assertional truth of a proposition defined by a rule can be altered by asserting or retracting the constant that denotes the proposition.

```
<keyword-option> ::= <keyword> <word>
<definition> ::= <reldefinition> | <objdefinition> | <ruledefinition>
<reldefinition> ::=
 (defconcept <conceptconst> <vardecl>
    [:documentation <string>]
    [:<= <sentence>] | [:=> <sentence>] |
    [:<<= <sentence>] | [:=>> <sentence>] |
    [:<=> <sentence>] | [:<=>> <sentence>] | [:<<=> <sentence>] |
    [:<<=>> <sentence>] |
    [:axioms {<sentence> | (<sentence>+)}] |
    [<keyword-option>*])
 (deffunction <funconst> (<vardecl>+)
    [:documentation <string>]
    [:-> <vardecl>]
    [:<= <sentence>] | [:=> <sentence>] |
    [:<<= <sentence>] | [:=>> <sentence>] |
    [:<=> <sentence>] | [:<=>> <sentence>] | [:<<=> <sentence>] |
    [:<<=>> <sentence>] |
    [:axioms {<sentence> | (<sentence>+)}]
    [<keyword-option>*])
 (defrelation <relconst> (<vardecl>+)
    [:documentation <string>]
    [:<= <sentence>] | [:=> <sentence>] |
    [:<<= <sentence>] | [:=>> <sentence>] |
    [:<=> <sentence>] | [:<=>> <sentence>] | [:<<=> <sentence>] |
    [:<<=>> <sentence>] |
    [:axioms {<sentence> | (<sentence>+)}]
    [<keyword-option>*])
<objdefinition> ::= (defobject <constant>
                       [:documentation <string>]
                       [<keyword-option>*])
<ruledefinition> ::= (defrule <constant> <sentence>
```

[:documentation <string>]
 [<keyword-option>*])
<ruledefinition> ::= (defrule <ruleconst> <sentence>)

Function Index

*	
*	70
+	70
	70
/	70
<	70
= =<	70
> > >=	

$\mathbf{2}$

2_d_element on 2_D_ARRAY	111
2_d_element on 2_D_FLOAT-ARRAY	111
2_d_element-setter on 2_D_ARRAY	111
2_d_element-setter on 2_D_FLOAT-ARRAY	111

Α

ABSTRACT
add-load-path
add-testing-example 111
add-training-example 111
AGGREGATE
all-asserted-collection-members
all-asserted-member-of-
collection-supports 111
all-asserted-types
all-class-instances 112
all-cycles
all-direct-subrelations
all-direct-superrelations112
all-direct-types112
$\verb+all-equivalent-relations112$
all-facts-of
all-facts-of-instance 112

all-facts-of-n	. 112
all-inconsistent-propositions	
all-instances	
all-locally-modified-propositions	. 113
all-named-descriptions	. 113
all-named-instances	
all-named-terms	
all-propositions	
all-relation-values	
all-sentences-of	
all-slot-value-types	
all-slot-values	
all-subrelations	
all-superrelations	
all-taxonomic-types	
all-terms	
all-types	
all-unnamed-terms	. 114
allocate-network-arrays on	
CHAMELEON-NEURAL-NETWORK	. 114
allocate-network-arrays on	
NEURAL-NETWORK	. 114
allocate-network-arrays on	
PROPOSITION-NEURAL-NETWORK	. 114
allocate-network-arrays on	
TENSORFLOW-NEURAL-NETWORK	
allocate-supported-closure-iterator	
allocate-transitive-closure-iterator	
ANTISYMMETRIC	
apply-ask	
apply-kappa?	
apply-retrieve	
arguments-unify-with-arguments?	
ARITY	
ask	/
ask-partial	
assert	
assert-binary-proposition	
assert-from-queryassert-nary-proposition	
assert-proposition	
assert-rule	
assert-unary-propositionasserted-collection-members	
asserted-collection-membersasserted-false?	
asserted-false:asserted-true?	
ASSERTION-QUERY	70

В

BACKTRACKING-QUERY
backward-propagate-cached-
network-multi-proof 116
backward-propagate-cached-
network-proof
backward-propagate-error on
CHAMELEON-NEURAL-NETWORK
backward-propagate-error on
NEURAL-NETWORK
backward-propagate-error on
PROPOSITION-NEURAL-NETWORK 116
backward-propagate-error on
TENSORFLOW-NEURAL-NETWORK
batch-backward-propagate-error on
NEURAL-NETWORK
batch-forward-propagate-inputs on
NEURAL-NETWORK
batch-is-full? on NEURAL-NETWORK 117
batch-process-cached-network-proof on
NETWORK-PROOF-BACKWARD-QUEUE 117
batch-process-cached-network-proof on
NETWORK-PROOF-FORWARD-QUEUE
batch-process-cached-network-proof on
NETWORK-PROOF-UPDATE-QUEUE 117
batch-update-network-weights on
NEURAL-NETWORK
BINARY-RELATION
bottom?
BOUND-VARIABLES
build-proposition-network on
CHAMELEON-NEURAL-NETWORK 117
build-proposition-network on
NEURAL-NETWORK
build-proposition-network on
PROPOSITION-NEURAL-NETWORK 117
build-proposition-network on
TENSORFLOW-BATCH-NEURAL-NETWORK 118
build-proposition-network on
TENSORFLOW-NEURAL-NETWORK

\mathbf{C}

call-all-facts-of
call-ask
call-defconcept
call-deffunction
call-defobject 118
call-defproposition 118
call-defrelation
call-list-undefined-relations 118
call-propagate-constraints 118
call-retrieve 118
call-retrieve-partial
call-run-forward-rules 119
call-set-inference-level
CARDINALITY
cc

chameleon-ignored-value-relation?	119
chameleon-partial-match-mode?	119
chameleon-primitive-value-relation?	119
chameleon-truth-value-relation?	
chameleon-vector-relation?	
change-module	
class?	119
classify-instances	
classify-relations	
clear-batch-arrays on NEURAL-NETWORK .	
clear-caches	30, 43
clear-instances	
clear-module	30, 43
CLOSED	71
coerce-to-instance	119
coerce-to-instance-or-literal	119
coerce-to-vector	119
COLLECT-INTO-ASCENDING-SET	
COLLECT-INTO-DESCENDING-SET	
COLLECT-INTO-LIST	71
COLLECT-INTO-ORDERED-SET	72
COLLECT-INTO-SET	72
collection?	119
COLLECTIONOF	72
combine-multiple-match-scores	119
COMMENT	72
COMMUTATIVE	72
compact-partial-proof-to-network-proof	120
conceive	30, 43
conceive-inverted-proposition	
conceive-term	
CONCEPT	
CONCEPT-PROTOTYPE	
conjoin-truth-values	
cons-first	
cons-is-empty	149
cons-length	
cons-nth	
cons-nth-rest	
cons-rest	
cons-set-first	
cons-set-nth	
cons-set-nth-rest	
cons-set-rest	
cons-to-pl-iterator	
consify on JUSTIFICATION	
consify on PL-ITERATOR	
consify on QUERY-ITERATOR	
consify on QUERY-SOLUTION-TABLE	
consify-cached-query-solutions	120
consify-current-solutions on	
QUERY-ITERATOR	
consify-justification	
constant-proposition?	101
constant?	
	121
copy on JUSTIFICATION	$\dots 121$ $\dots 121$
	121 121 121

COVERING
create 121
create-2_d_array
create-2_d_float-array 121
create-boolean-wrapper
create-concept 43
create-cons
create-cons-list
create-direct-string-wrapper 149
create-enumerated-list
create-enumerated-set 44
create-float-vector 121
create-float-wrapper 149
create-function
$\verb create-integer-wrapper149 $
$\verb create-keyword$
$\verb create-long-integer-wrapper150 $
$\verb create-marker-storage$
create-module 44
create-object 44
create-relation
$\texttt{create-string} \dots \dots \dots 150$
$\verb create-string-wrapper150 $
$\verb create-symbol \dots $
create-vector
current-batch-size on NEURAL-NETWORK 122
$current-inference-level \dots 122$
CUT

D

debug-id-setter on QUERY-ITERATOR $\dots 122$
default-false?
default-true? 122
default-truth-value? $\dots \dots \dots 122$
${\tt defconcept} \dots \dots 31$
deffunction
define-arithmetic-
operation-on-wrappers122
define-arithmetic-test-on-wrappers 122
define-computed-constraint 122
definstance
defmodule
defobject
defproposition 33
defrelation
defrule
delete-neural-network on
CHAMELEON-NEURAL-NETWORK 123
delete-neural-network on
NEURAL-NETWORK
delete-neural-network on
PROPOSITION-NEURAL-NETWORK 123
delete-neural-network on
TENSORFLOW-NEURAL-NETWORK
${\tt delete-neural-networks} \dots \dots 123$
delete-rules
deleted? on CHAMELEON-NEURAL-NETWORK 123

deleted? on NEURAL-NETWORK 123
deleted? on
PROPOSITION-NEURAL-NETWORK 123
deleted? on
TENSORFLOW-NEURAL-NETWORK 123
demo
deny
deobjectify-tree
describe
describe-object on NAMED-DESCRIPTION 123
description-name on DESCRIPTION 123
description-name on NAMED-DESCRIPTION 123
description? 123
destroy
destroy-instance
destroy-object
destroy-proposition 124
destroy-term 124
direct-superrelations 124
DIRECT-SUBRELATION
DIRECT-SUPERRELATION
disabled-powerloom-feature? 124
disjoin-truth-values 124
disjoint-terms?
DISJOINT
DISJOINT-COVERING
do-clear-instances
do-save-module 124
DOCUMENTATION
DOMAIN
drop-load-path 35
DUPLICATE-FREE
DUPLICATE-FREE-COLLECTION74

\mathbf{E}

empty? on FLOAT-VECTOR 124
empty? on PL-ITERATOR 45
empty? on QUERY-SOLUTION-TABLE 124
EMPTY
enabled-powerloom-feature? 124
$\verb+ensure-chameleon-ontology124$
EQUIVALENT-RELATION74
estimated-length on PAGING-INDEX 125
evaluate
evaluate-proposition 125
evaluate-string
evaluation-state 125
evaluation-state-setter
EXAMPLE
execute-all on NETWORK-PROOF-QUEUE 125
explain-proposition 125
explain-why
explain-whynot 125

\mathbf{F}

false-truth-value?125
false?
fetch-duplicate-proposition on
OBJECT-STORE
fetch-instance on OBJECT-STORE 125
fetch-relation on OBJECT-STORE 126
FIFTH-ELEMENT
fill-array on 2_D_ARRAY 126
fill-array on 2_D_FLOAT-ARRAY 126
FILLERS
finalize-objects
find-direct-supers-and-subs 126
find-direct-supers-of-instance 126
find-instance 126
find-rule
FIRST-ELEMENT
FORK
forward-propagate-cached-network-
from-justification 126
from-justification

G

get-domain	. 46
get-enumerated-collection-members	46
get-existing-module	150
get-forward-justifications	128
get-frame-arity	150
get-frame-binding-pattern	150
get-frame-binding-state	150
get-frame-iterator	150
get-frame-proposition	150
get-home-module	. 47
get-inconsistent-propositions	151
get-inferred-binary-proposition-values	. 47
get-instance	
get-justification-neural-network	128
get-keyword	
get-load-path	35
get-logic-type	151
get-logic-type-name	151
get-logic-type-short-name	151
get-module	128
get-modules	. 47
get-name	. 47
get-name-in-module	
${\tt get-neural-network-proposition}$ on	
CHAMELEON-NEURAL-NETWORK	128
${\tt get-neural-network-proposition}$ on	
NEURAL-NETWORK	128
${\tt get-neural-network-proposition}$ on	
PROPOSITION-NEURAL-NETWORK	128
${\tt get-neural-network-proposition}$ on	
TENSORFLOW-NEURAL-NETWORK	128
get-nth-domain	. 47
get-nth-float	47
get-nth-frame-argument	151
get-nth-frame-binding	
get-nth-integer	
get-nth-logic-object	. 48
get-nth-string	
get-nth-value	48
get-object	. 48
get-one-supported-forward-	
justification	128
get-operator	
get-parent-modules	
get-predicate	
get-proper-subrelations	
get-proper-superrelations	
get-property	151
get-property-boolean	151
get-property-float	151
get-property-integer	151
get-property-object	152
get-property-string	
get-proposition	49
get-proposition-neural-network	
	128
get-propositions	128 . 49
	128 . 49 . 49

get-range
get-relation
$\verb+get-relation-extension\dots$
get-rules 35, 50
get-self-or-prototype 129
get-short-name
get-skolem-name
get-skolem-short-name 152
get-slot-maximum-cardinality 129
get-slot-minimum-cardinality 129
get-slot-value 129
get-slot-value-type 129
get-stella-type
get-stella-type-name 152
get-stella-type-short-name 152
get-supported-forward-justifications \dots 129
get-symbol
get-tensorflow-callback 129
get-types
get-unary-propositions
$get-undefined-relations \dots 152$
get-variable-name
get-variable-short-name
get-vector-argument-spec on
NEURAL-NETWORK 129
get-vector-argument-spec on
TENSORFLOW-BATCH-NEURAL-NETWORK 130
get-vector-argument-spec on
TENSORFLOW-NEURAL-NETWORK 129
get-vector-argument-spec on
VECTOR-NEURAL-NETWORK 129
get-visible-clash-exceptions 130
get-why-justification
$\verb+get-whynot-justifications130$
GOES-FALSE-DEMON
GOES-TRUE-DEMON
GOES-UNKNOWN-DEMON

\mathbf{H}

has-forward-justifications?
has-supported-forward-justifications? 130
has-vector-arguments? on
NEURAL-NETWORK
has-vector-arguments? on
VECTOR-NEURAL-NETWORK 130
have-active-object-stores? 130
help
help-compute-argument-index 130
help-print-outline on DESCRIPTION 131
help-print-outline on
NAMED-DESCRIPTION
HOLDS

Ι

ignored-value-argument? on	
NEURAL-NETWORK	131
IMAGE-URL	. 76
in-dialect	131
in-module	. 35
inconsistent-truth-value?	131
inconsistent?	131
INEQUALITY	. 76
initialize	
initialize-kernel-kb	156
initialize-network-weights on	
TENSORFLOW-NEURAL-NETWORK	131
insert-at on QUERY-SOLUTION-TABLE	131
INSERT-ELEMENT	. 76
INSTANCE-OF	
INVERSE	. 76
invert-truth-value	131
IRREFLEXIVE	
is-a	. 50
is-default	. 50
is-defined-property	
is-enumerated-collection	. 50
is-enumerated-list	
is-enumerated-set	
is-false	. 50
is-float	. 50
is-frame-binding-pattern	
is-inconsistent	
is-instance	153
is-integer	. 50
is-known	153
is-logic-object	
is-number	
is-skolem	153
is-strict	. 51
is-string	. 51
is-subrelation	. 51
is-true	. 51
is-true-binary-proposition	. 51
is-true-nary-proposition	153
is-true-proposition	
is-true-unary-proposition	
is-unknown	
is-variable	
ISSUE	. 76
IST	
iterator-to-pl-iterator	. 51
-	

J

just-in-time-inference-cache?1	131
--------------------------------	-----

K

known-truth-value?13	3	3	1	
----------------------	---	---	---	--

\mathbf{L}

length on PL-ITERATOR
length on QUERY-SOLUTION-TABLE
LENGTH
LEXEME
link-neural-network on
CHAMELEON-NEURAL-NETWORK
link-neural-network on NEURAL-NETWORK 131
link-neural-network on
PROPOSITION-NEURAL-NETWORK
link-neural-network on
TENSORFLOW-NEURAL-NETWORK
list-features
list-first
list-inconsistent-propositions
list-modules
list-nth
list-rest
list-to-pl-iterator
list-unclassified-instances 35
list-unclassified-relations 35
list-undefined-relations
LIST-CONCATENATE
listify on PL-ITERATOR 156
listify on QUERY-ITERATOR
LISTOF
load
load-cmd-line-files 132
load-command-eval-phase
load-directory
load-file
load-in-module
load-native-stream
load-native-stream-in-module 153
load-stream
load-stream-in-module 132, 154
locally-modified-proposition?
logic-class? 132
logic-form-less?
logic-module?
lookup on QUERY-SOLUTION-TABLE
lookup-native-computation
lookup-native-specialist
$\verb+lookup-proposition-neural-network \dots 133$

\mathbf{M}

make-cached-query133
MAXIMUM-ELEMENT
MAXIMUM-VALUE
MEAN-VALUE
MEDIAN-VALUE
MEMBER-OF
merge-truth-values
meta-inference-cache?
meta-proposition?
MINIMUM-ELEMENT
MINIMUM-VALUE

MUTHIN DIGIOINT OCLUCATION	70
MUTUALLY-DISJOINT-COLLECTION	18

Ν

NAME-TO-OBJECT
named-description?
natural-deduction-mode?
next? on PL-ITERATOR
non-empty? on FLOAT-VECTOR 134
non-empty? on QUERY-SOLUTION-TABLE 134
NORMAL-QUERY
normalize-chameleon-training-options $\dots 134$
notify-of-completion on
NETWORK-PROOF-QUEUE
nth on QUERY-SOLUTION-TABLE
nth-batch-key on NEURAL-NETWORK 134
nth-batch-output on NEURAL-NETWORK 134
nth-input on
CHAMELEON-NEURAL-NETWORK
nth-input on NEURAL-NETWORK
nth-input on
PROPOSITION-NEURAL-NETWORK
nth-input on
TENSORFLOW-BATCH-NEURAL-NETWORK 134
nth-input on
TENSORFLOW-NEURAL-NETWORK
nth-input-error on
CHAMELEON-NEURAL-NETWORK
nth-input-error on NEURAL-NETWORK 134
nth-input-error on
PROPOSITION-NEURAL-NETWORK
nth-input-error on
TENSORFLOW-BATCH-NEURAL-NETWORK 135
nth-input-error on TENSORFLOW-NEURAL-NETWORK
nth-kth-batch-input-error on NEURAL-NETWORK
NTH-DOMAIN
NTH-ELEMENT
NTH-HEAD
NTH-REST
number-of-ignored-value-arguments on
NEURAL-NETWORK
number-of-inputs on
CHAMELEON-NEURAL-NETWORK
number-of-inputs on NEURAL-NETWORK 135
number-of-inputs on
PROPOSITION-NEURAL-NETWORK
number-of-inputs on
TENSORFLOW-BATCH-NEURAL-NETWORK 135
number-of-inputs on
TENSORFLOW-NEURAL-NETWORK 135
number-of-truth-value-arguments on
NEURAL-NETWORK
number-of-vector-argument-inputs on
VECTOR-NEURAL-NETWORK 135
number-of-vector-argument-specs on
VECTOR-NEURAL-NETWORK

number-of-vector-arguments on
NEURAL-NETWORK $\dots \dots \dots$
number-of-vector-arguments on
VECTOR-NEURAL-NETWORK 136
NUMERIC-MAXIMUM
NUMERIC-MINIMUM
NUMERIC-SET

0

object-name
object-name-string136
object-surrogate
object-surrogate-setter
object-to-float 52
object-to-integer
object-to-parsable-string
object-to-string
OBJECT-CONTEXT 73
OBJECT-NAME
ORDERED

Ρ

parse-logic-command-options 1 PHRASE	
pl-iterator-is-empty 1	154
pl-iterator-value1	
pop on QUERY-SOLUTION-TABLE 1	136
pop-load-path	36
post-for-evaluation 1	136
powerloom 136, 1	154
powerloom-gui-exit-hook1	136
powerloom-information 1	137
presume	37
pretty-print-logical-form1	137
print-array on 2_D_ARRAY 1	137
print-array on 2_D_FLOAT-ARRAY 1	
print-extension-sizes 1	
print-facts1	137
print-features	
print-goal-stack1	
print-logical-form1	
print-logical-form-in-dialect1	
print-properties1	154
print-rules	
print-unformatted-logical-form1	
print-whynot-justification 1	137
process-definitions	
PROJECT-COLUMN	
propagate-constraints	
PROPER-SUBRELATION	
PROPER-SUPERRELATION	
proposition-has-strength?1	
PROPOSITION-ARGUMENT	
PROPOSITION-ARGUMENTS	
PROPOSITION-ARITY	
PROPOSITION-RELATION	80

push-input-values on NEURAL-NETWORK 138
push-load-path
push-target-value on NEURAL-NETWORK 138
push-vector-input-values on
NEURAL-NETWORK

\mathbf{Q}

QUERY	80
queue-input-values on	
NETWORK-PROOF-QUEUE	38

\mathbf{R}

random-float 138
randomize-network-weights on
CHAMELEON-NEURAL-NETWORK
randomize-network-weights on
NEURAL-NETWORK
randomize-network-weights on
PROPOSITION-NEURAL-NETWORK
randomize-network-weights on
TENSORFLOW-NEURAL-NETWORK
randomize-neural-networks
RANGE
RANGE-CARDINALITY 80
RANGE-CARDINALITY-LOWER-BOUND 80
RANGE-CARDINALITY-UPPER-BOUND 81
RANGE-MAX-CARDINALITY 81
RANGE-MIN-CARDINALITY 81
RANGE-TYPE
recall-marked-objects on MARKER-TABLE 139
record-justifications?
REFLEXIVE
REFUTATION-QUERY
register-computation-function
register-computation-function-name 139
register-logic-dialect-print-function 139
register-neural-network
register-object
register-object-store
register-specialist-function 139, 154
register-specialist-function-name 139
register-tensorflow-callback
relation-name
relation?
RELATION-COMPUTATION 81
RELATION-CONSTRAINT
RELATION-EVALUATOR
RELATION-SPECIALIST
remove-at on QUERY-SOLUTION-TABLE 140
remove-deleted-members on PAGING-INDEX 140
repropagate-constraints
reset-clash-exceptions
reset-features
reset-powerloom
reset-query-caches
retract

retract-binary-proposition52
$\verb"retract-facts-of" \dots \dots$
$\verb"retract-facts-of-instance$
$\verb"retract-from-query$
$\verb"retract-nary-proposition$
$\verb"retract-proposition$
retract-rule
$\verb"retract-unary-proposition$
retrieve
$\texttt{retrieve-partial} \dots \dots 140$
$\verb"retrieve-training-examples \dots 140$
$\verb"run-forward-rules$
run-powerloom-tests 141

\mathbf{S}

s-ask
$\texttt{s-assert-proposition} \dots \dots \dots 54$
$\texttt{s-change-module} \dots \dots$
$\texttt{s-clear-module} \dots \dots \dots \dots 54$
$\texttt{s-conceive} \dots \dots$
s-create-concept
s-create-function
s-create-module
s-create-object
$\texttt{s-create-relation} \dots \dots$
$\texttt{s-destroy-object} \dots \dots$
s-evaluate
s-get-arity
s-get-child-modules
s-get-concept 56
s-get-concept-instances
s-get-direct-concept-instances
s-get-domain
s-get-inferred-binary-
$proposition-values \dots 57$
s-get-nth-domain
s-get-object
s-get-parent-modules
s-get-proposition
$\verb+s-get-propositions58$
s-get-propositions-of 58
s-get-range
s-get-relation 59
$\verb+s-get-relation-extension$
s-get-rules
$\texttt{s-is-true-nary-proposition} \dots \dots 155$
s-is-true-proposition
s-print-rules 59
$\texttt{s-register-computation-function} \dots \dots 155$
$\texttt{s-register-specialist-function} \dots \dots 155$
$\texttt{s-retract-proposition} \dots \dots \dots \dots 59$
s-retrieve
s-save-module 60
satisfies?
$\verb+save-all-neural-networks141$
save-module
SCALAR

SCALAR-INTERVAL	82
SECOND-ELEMENT	82
select-proof-result	141
select-test-result	
select-training-examples	
set-error-print-cycle	
set-feature	
set-frame-binding-state	155
set-frame-iterator	
set-inference-level	142
set-input-values on	
CHAMELEON-NEURAL-NETWORK	
set-input-values on NEURAL-NETWORK	142
set-input-values on	
PROPOSITION-NEURAL-NETWORK	142
set-input-values on	
TENSORFLOW-BATCH-NEURAL-NETWORK	142
set-input-values on	
TENSORFLOW-NEURAL-NETWORK	142
set-load-path	40
set-marker on MARKER-TABLE	142
	155
set-num-neighbors	142
set-num-training-per-case	142
set-powerloom-feature	142
set-property	156
set-property-boolean	156
set-property-float	156
set-property-integer	156
set-property-object	156
	156
set-save-network-cycle	143
set-vector-input-values on	
CHAMELEON-NEURAL-NETWORK	143
set-vector-input-values on	
NEURAL-NETWORK	143
set-vector-input-values on	
TENSORFLOW-BATCH-NEURAL-NETWORK	143
set-vector-input-values on	
TENSORFLOW-NEURAL-NETWORK	143
set-vector-input-values on	
VECTOR-NEURAL-NETWORK	
SETOF	
shallow-copy on JUSTIFICATION	
SHALLOW-QUERY	
SINGLE-VALUED	
sort on QUERY-SOLUTION-TABLE	
specializes?	
SQUARE-ROOT	
STANDARD-DEVIATION	
start-ontosaurus	
start-powerloom-gui	
start-powerloom-server	
	144
stop-powerloom-gui	
stop-powerloom-server	
strengthen-truth-value	
strict-truth-value?	144

string-to-object
string-to-stella-expression 156
STRING-CONCATENATE
STRING-MATCH
STRING-MATCH-IGNORE-CASE
$\texttt{stronger-truth-value?} \dots \dots 144$
SUBRELATION
SUBSET-OF
SUBSTRING
SUBSUMPTION-QUERY
SUM
SUPERRELATION
SYMMETRIC
SYNONYM

\mathbf{T}

tensorflow-backend-available?144
termify
test-closed-slot?
test-environment-level?
test-function-slot? 145
test-marker? on MARKER-TABLE 145
test-relation-on-arguments? 145
test-slot-value?
test-special-marker-table? 145
test-subrelation?
test-type-on-instance?
THIRD-ELEMENT
time-command
TOTAL
train-chameleon-neural-networks145
TRANSITIVE
translate-loom-file 145
true-truth-value?
true?
truth-value-argument-index on
NEURAL-NETWORK 146
truth-value-argument? on
NEURAL-NETWORK 146
TYPE-OF

\mathbf{U}

unassert	146
unassert-proposition	146
unknown-truth-value?	146
unknown?	146
unlink-neural-network on	
CHAMELEON-NEURAL-NETWORK	146
unlink-neural-network on	
NEURAL-NETWORK	146

unlink-neural-network on
PROPOSITION-NEURAL-NETWORK 146
unlink-neural-network on
TENSORFLOW-NEURAL-NETWORK 146
unnamed-description? 146
$\verb"unregister-neural-network146$
unregister-object
unregister-object-store146
unset-feature 40
$\verb"unset-powerloom-feature$
upclassify-all-descriptions $\dots \dots 147$
upclassify-all-instances $\dots \dots \dots 147$
upclassify-instances 147
upclassify-named-descriptions $\dots \dots 147$
update-network-weights on
CHAMELEON-NEURAL-NETWORK 147
update-network-weights on
NEURAL-NETWORK
update-network-weights on
PROPOSITION-NEURAL-NETWORK 147
update-network-weights on
TENSORFLOW-NEURAL-NETWORK 147
update-proposition-in-store on
OBJECT-STORE
update-tuple 148

\mathbf{V}

VALUE
VARIABLE-ARITY
VARIANCE
vector-argument-index on
NEURAL-NETWORK
vector-argument-index on
VECTOR-NEURAL-NETWORK 148
vector-argument? on NEURAL-NETWORK 148
vector-argument? on
VECTOR-NEURAL-NETWORK 148

\mathbf{W}

weaken-truth-value1	48
why	40
with-logic-environment1	48
within-classification-session 1	48
within-meta-cache1	48

Variable Index

Α

abstract? of	
any-value of	
arguments of	

В

base-module of 7	73
------------------	----

\mathbf{C}

child-contexts of	73
context-number of	73

D

dependent-propositions	of .			. 80
------------------------	------	--	--	------

\mathbf{F}

function-code of	 75

Η

home-context of	 79
nome-concext of	 13

\mathbf{K}

kind of	 9

\mathbf{M}

method-code of	75
method-function? of	75
method-parameter-names of	75
method-parameter-type-specifiers of	75
method-return-type-specifiers of	75
method-setter? of	75
method-stringified-source of	75

0

operator of				
-------------	--	--	--	--

\mathbf{S}

surrogate-value-inverse	of		84
-------------------------	----	--	----

\mathbf{T}

the-cons-list of	77
truth-value of	79

Concept Index

(Index is nonexistent)